# Taking proof-based verified computation a few steps closer to practicality (extended version)<sup>1</sup>

Srinath Setty, Victor Vu, Nikhil Panpalia, Benjamin Braun, Muqeet Ali, Andrew J. Blumberg, and Michael Walfish The University of Texas at Austin

**Abstract.** We describe GINGER, a built system for unconditional, general-purpose, and nearly practical verification of outsourced computation. GINGER is based on PEPPER, which uses the PCP theorem and cryptographic techniques to implement an *efficient argument* system (a kind of interactive protocol). GINGER slashes query costs via protocol refinements; broadens the computational model to include (primitive) floating-point fractions, inequality comparisons, logical operations, and conditional control flow; and includes a parallel GPU-based implementation that dramatically reduces latency.

## 1 Introduction

We are motivated by *outsourced computing*: cloud computing (in which clients outsource computations to remote computers), peer-to-peer computing (in which peers outsource storage and computation to each other), volunteer computing (in which projects outsource computations to volunteers' desktops), etc.

Our goal is to build a system that lets a client outsource computation verifiably. The client should be able to send a description of a computation and the input to a server, and receive back the result together with some auxiliary information that lets the client *verify* that the result is correct. For this to be sensible, the verification must be faster than executing the computation locally.

Ideally, we would like such a system to be *unconditional*, *general-purpose*, and *practical*. That is, we don't want to make assumptions about the server (trusted hardware, independent failures of replicas, etc.), we want a setup that works for a broad range of computations, and we want the system to be usable by real people for real computations in the near future.

In principle, the first two properties above have been achievable for almost thirty years, using powerful tools from complexity theory and cryptography. Interactive proofs (IPs) and probabilistically checkable proofs (PCPs) show how one entity (usually called the *verifier*) can be convinced by another (usually called the *prover*) of a given mathematical assertion—without the verifier having to fully inspect a proof [5, 6, 20, 32]. In our context, the mathematical assertion is that a given computation was carried out correctly; though the proof

is as long as the computation, the theory implies—surprisingly—that the verifier need only inspect the proof in a small number of randomly-chosen locations or query the prover a relatively small number of times.

The rub has been the third property: practicality. These protocols have required expensive encoding of computations, monstrously large proofs, high error bounds, prohibitive overhead for the prover, and intricate constructions that make the asymptotically efficient schemes challenging to implement correctly.

However, a line of recent work indicates that approaches based on IPs and PCPs are closer to practicality than previously thought [22, 47, 48, 53]. More generally, there has been a groundswell of work that aims for potentially practical verifiable outsourced computation, using theoretical tools [11, 12, 21, 25, 26].

Nonetheless, these works have notable limitations. Only a handful [22, 47, 48, 53] have produced working implementations, all of which impose high costs on the verifier and prover. Moreover, their model of computation is *arithmetic circuits* over finite fields, which represent non-integers awkwardly, control flow inefficiently, and comparisons and logical operations only by degenerating to verbose *Boolean* circuits. Arithmetic circuits are well-suited to integer computations and numerical straight line computations (e.g., multiplying matrices and computing second moments), but the intersection of these two domains leaves few realistic applications.

This paper describes a built system, called GINGER, that addresses these problems, thereby taking general-purpose proof-based verified computation several steps closer to practicality. GINGER is an *efficient argument* system [37, 38]: an interactive proof system that assumes the prover to be computationally bounded. Its starting point is the PEPPER protocol [48] (which is summarized in Section 2). GINGER's contributions are as follows.

(1) GINGER slashes query costs (§3). GINGER reduces costs by trading off more queries that are cheap for fewer of a more expensive type (keeping the total number of queries roughly the same); the justification for the soundness of this trade is rooted in a careful revisiting of the PCP's soundness and its sources of overhead. GINGER also slashes network costs by orders of magnitude, by compressing queries.

(2) GINGER supports a general-purpose programming model (§4). Although the model does not handle looping concisely, it includes primitive floating-point quantities, inequality comparisons, logical expressions, and condi-

<sup>&</sup>lt;sup>1</sup>This paper is an extended and revised version of a previous publication [49]. This version includes four Appendices (B–E) that were elided for space, and eliminates an incorrect theoretical claim in the published paper. We thank Alessandro Chiesa, Yuval Ishai, Nir Bitanksy, and Omer Paneth for noticing the error and bringing it to our attention.

tional control flow. Moreover, we have a compiler (derived from Fairplay [40]) that transforms computations expressed in a general-purpose language to an executable verifier and prover. The core technical challenge is representing computations as additions and multiplications over a finite field (as required by the verification protocol); for instance, "not equal" and "if/else" do not obviously map to this formalism, inequalities are problematic because finite fields are not ordered, and fractions compound the difficulties. GINGER overcomes these challenges with techniques that, while not deep, require care and detail. These techniques should apply to other protocols that use arithmetic constraints or circuits.

(3) GINGER exploits parallelism to slash latency (§5). The prover can be distributed across machines, and some of its functions are implemented in graphics hardware (GPUs). Moreover, GINGER's verifier can use a GPU for its cryptographic operations. Allowing the verifier to have a GPU models the present (many computers have GPUs) and a plausible future in which specialized hardware for cryptographic operations is common.<sup>2</sup>

We have implemented and evaluated GINGER (§6). Compared to PEPPER [48], its base, GINGER lowers network costs by 1–2 orders of magnitude (to hundreds of KB or less in our experiments). The verifier's costs drop by multiples, depending on the cost of encryption; if we model encryption as free, the verifier can gain from outsourcing when batch-verifying 740 computations (down from 2800 in PEPPER). The prover's CPU costs drop by about a factor of 2, and our parallel implementation reduces latency with near-linear speedup. Computing with rational numbers in GINGER is roughly two times more expensive than computing with integers, and arithmetic constraints permit far smaller representations than a naive use of Boolean or arithmetic circuits.

Despite all of the above, GINGER is not quite ready for the big leagues. However, PEPPER and GINGER have made argument systems far more practical (in some cases improving costs by 20 or more orders of magnitude over a naive implementation). We are thus optimistic about ultimately achieving true practicality.

# 2 Problem statement and background

**Problem statement.** A computer V, known as the *verifier*, has a computation  $\Psi$  and some desired input x that it wants a computer P, known as the *prover*, to perform. P returns y, the purported output of the computation, and then V and P conduct an efficient interaction. This interaction should be cheaper for V than locally computing  $\Psi(x)$ . Furthermore, if P returned the correct answer, it should be able to convince V of that fact; otherwise,

V should be able to reject the answer as incorrect, with high probability. (The converse will not hold: rejection does not imply that P returned incorrect output, only that it misbehaved somehow.) Our goal is that this guarantee be unconditional: it should hold regardless of whether P obeys the protocol (given standard cryptographic assumptions about P's computational power). If P deviates from the protocol at any point (computing incorrectly, proving incorrectly, etc.), we call it malicious.

## 2.1 Tools

In principle, we can meet our goal using PCPs. The PCP theorem [5, 6] says that if a set of constraints is satisfiable (see below), there exists a *probabilistically checkable* proof (a PCP) and a verification procedure that accepts the proof after querying it in only a small number of locations. On the other hand, if the constraints cannot be satisfied, then the verification procedure rejects *any* purported proof, with probability at least  $1 - \epsilon$ .

To apply the theorem, we represent the computation as a set of quadratic constraints over a finite field. A *quadratic constraint* is an equation of total degree 2 that uses additions and multiplications (e.g.,  $A \cdot Z_1 + Z_2 - Z_3 \cdot Z_4 = 0$ ). A set of constraints is *satisfiable* if the variables can be set to make all of the equations hold simultaneously; such an assignment is called a *satisfy-ing assignment*. In our context, a set of constraints  $\mathcal{C}$  will have a designated input variable X and output variable X (this generalizes to multiple inputs and outputs), and X (X = X, X = X ) denotes X with variable X bound to X and X bound to X.

We say that a set of constraints  $\mathcal{C}$  is *equivalent* to a desired computation  $\Psi$  if: for all  $x, y, \mathcal{C}(X = x, Y = y)$  is satisfiable if and only if  $y = \Psi(x)$ . As a simple example, increment-by-1 is equivalent to the constraint set  $\{Y = Z + 1, Z = X\}$ . (For convenience, we will sometimes refer to a given input x and purported output y implicitly in statements such as, "If constraints  $\mathcal{C}$  are satisfiable, then  $\Psi$  executed correctly".) To verify a computation  $y = \Psi(x)$ , one could in principle apply the PCP theorem to the constraints  $\mathcal{C}(X = x, Y = y)$ .

Unfortunately, PCPs are too large to be transferred. However, if we assume a computational bound on the prover *P*, then *efficient arguments* apply [37, 38]: *V* issues its PCP queries to *P* (so *V* need not receive the entire PCP). For this to work, *P* must commit to the PCP *before* seeing *V*'s queries, thereby simulating a fixed proof whose contents are independent of the queries. *V* thus extracts a cryptographic commitment to the PCP (e.g., with a collision-resistant hash tree [42]) and verifies that *P*'s query responses are consistent with the commitment.

This approach can be taken a step further: not even *P* has to materialize the entire PCP. As Ishai et al. [35] observe, in some PCP constructions, which they call *lin*-

<sup>&</sup>lt;sup>2</sup>One may wonder why, if the verifier has this hardware, it needs to outsource. GPUs are amenable only to certain computations (which include the cryptographic underpinnings of GINGER).

ear PCPs, the PCP itself is a linear function: the verifier submits queries to the function, and the function's outputs serve as the PCP responses. Ishai et al. thus design a linear commitment primitive in which P can commit to a linear function (the PCP) and V can submit function inputs (the PCP queries) to P, getting back outputs (the PCP responses) as if P itself were a fixed function.

PEPPER [48] refines and implements the outline above. In the rest of the section, we summarize the linear PCPs that PEPPER incorporates, give an overview of PEPPER, and provide formal definitions. Additional details are in Appendix A.1.

#### 2.2 Linear PCPs, applied to verifying computations

Imagine that V has a desired computation  $\Psi$  and desired input x, and somehow obtains purported output y. To use PCP machinery to check whether  $y = \Psi(x)$ , V compiles  $\Psi$  into equivalent constraints C, and then asks whether C(X = x, Y = y) is satisfiable, by consulting an *oracle*  $\pi$ : a fixed function (that depends on C, x, y) that V can query. A *correct* oracle  $\pi$  is the proof (or PCP); V should accept a correct oracle and reject an incorrect one.

A correct oracle  $\pi$  has three properties. First,  $\pi$  is a *linear function*, meaning that  $\pi(a) + \pi(b) = \pi(a+b)$  for all a, b in the domain of  $\pi$ . A linear function  $\pi \colon \mathbb{F}^n \to \mathbb{F}$  is determined by a vector w; i.e.,  $\pi(a) = \langle a, w \rangle$  for all  $a \in \mathbb{F}^n$ . Here,  $\mathbb{F}$  is a finite field, and  $\langle a, b \rangle$  denotes the inner (dot) product of two vectors a and b. The parameter a is the size of a0; in general, a1 is quadratic in the number of variables in a2 [5], but we can sometimes tailor the encoding of a2 to make a3 smaller [48].

Second, one set of the entries in w must be a redundant encoding of the other entries. Third, w encodes the actual satisfying assignment to C(X = x, Y = y).

A surprising aspect of PCPs is that each of these properties can be tested by making a small number of queries to  $\pi$ ; if  $\pi$  is constructed incorrectly, the probability that the tests pass is upper-bounded by  $\epsilon > 0$ . For instance, a key test—we return to it in Section 3—is the *linearity test* [17]: V randomly selects  $q_1$  and  $q_2$  from  $\mathbb{F}^n$  and checks if  $\pi(q_1) + \pi(q_2) = \pi(q_1 + q_2)$ . The other two PCP tests are the *quadratic correction test* and the *circuit test*.

The completeness and soundness properties of linear PCPs are defined in Section 2.4. A detailed explanation of why the mechanics above satisfy those properties is outside our scope but can be found in [5, 13, 35, 48].

### 2.3 Our base: PEPPER

We now walk through the three phases of PEPPER [48], which is depicted in Figure 1. The approach is to compose a *linear PCP* and a *linear commitment primitive* that forces the prover to act like an oracle.

**Specify and compute.** V transforms its desired computation,  $\Psi$ , into a set of equivalent constraints, C. V sends

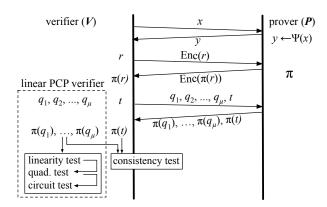


Figure 1—The PEPPER protocol [48], which is GINGER's base. Though not depicted, many of the protocol steps happen in parallel, to facilitate batching.

 $\Psi$  (or  $\mathcal{C}$ ) to P, or P may come with them installed.

To gain from outsourcing, V must amortize the costs of compiling  $\Psi$  to  $\mathcal{C}$  and generating queries. Thus, V verifies computations in batches [48] (although they need not be executed in a batch). A *batch* (of size  $\beta$ ) refers to a set of computations in which  $\Psi$  is the same but the inputs are different; a member of the batch is called an *instance*. In the protocol, V has inputs  $x_1, \ldots, x_\beta$  that it sends to P (not necessarily all at once), which returns  $y_1, \ldots, y_\beta$ ; for each instance  $i, y_i$  is supposed to equal  $\Psi(x_i)$ .

For each instance i, an honest P stores a proof vector  $w_i$  that encodes a satisfying assignment to  $C(X = x_i, Y = y_i)$ ;  $w_i$  is constructed as described in Section 2.2. Being a vector,  $w_i$  can also be regarded as a linear function  $\pi_i$ —or an oracle of the kind described above.

Extract commitment. V cannot inspect  $\{\pi_i\}$  directly (they are functions; written out, they would have an entry for each value in a huge domain). Instead, V extracts a commitment to each  $\pi_i$ . To do so, V randomly generates a commitment vector  $r \in \mathbb{F}^n$ . V then homomorphically encrypts each entry of r under a public key pk to get a vector  $\text{Enc}(pk,r) = (\text{Enc}(pk,r_1), \text{Enc}(pk,r_2), \ldots, \text{Enc}(pk,r_n))$ . We emphasize that  $\text{Enc}(\cdot)$  need not be fully homomorphic encryption [28] (which remains unfeasibly expensive); PEPPER uses ElGamal [24, 48].

V sends  $(\operatorname{Enc}(pk,r),pk)$  to P. If P is honest, then  $\pi_i$  is linear, so P can use the homomorphism of  $\operatorname{Enc}(\cdot)$  to compute  $\operatorname{Enc}(pk,\pi_i(r))$  from  $\operatorname{Enc}(pk,r)$ , without learning r. P replies with  $(\operatorname{Enc}(pk,\pi_1(r)),\ldots,\operatorname{Enc}(pk,\pi_\beta(r)))$ , which is P's commitment to  $\{\pi_i\}$ . V then decrypts to get  $(\pi_1(r),\ldots,\pi_\beta(r))$ .

**Verify.** V now generates PCP queries  $q_1, \ldots, q_{\mu} \in \mathbb{F}^n$ , as described in Section 2.2. V sends these queries to P, along with a *consistency query*  $t = r + \sum_{j=1}^{\mu} \alpha_j \cdot q_j$ , where each  $\alpha_j$  is randomly chosen from  $\mathbb{F}$  (here,  $\cdot$  represents scalar multiplication).

For ease of exposition, we focus on a single proof  $\pi_i$ ;

however, the following steps happen  $\beta$  times in parallel, using the same queries for each of the  $\beta$  instances. If P is honest, it returns  $(\pi_i(q_1), \ldots, \pi_i(q_\mu), \pi_i(t))$ . V checks that  $\pi_i(t) = \pi_i(r) + \sum_{j=1}^{\mu} \alpha_j \cdot \pi_i(q_j)$ ; this is known as the *consistency test*. If P is honest, then this test passes, by the linearity of  $\pi$ . Conversely, if this test passes then, *regardless* of P's honesty, V can treat P's responses as the output of an oracle (this is shown in previous work [35, 48]). Thus, V can use  $\{\pi_i(q_1), \ldots, \pi_i(q_\mu)\}$  in the PCP tests described in Section 2.2.

## 2.4 PCPs and arguments defined more formally

The definitions of PCPs [5, 6] and argument systems [20, 32] below are borrowed from [35, 48].

A *PCP protocol* with soundness error  $\epsilon$  includes a probabilistic polynomial time verifier V that has access to a constraint set C. V makes a constant number of queries to an oracle  $\pi$ . This process has the following properties:

- PCP Completeness. If C is satisfiable, then there exists a linear function  $\pi$  such that, after V queries  $\pi$ ,  $\Pr\{V \text{ accepts } C \text{ as satisfiable}\} = 1$ , where the probability is over V's random choices.
- **PCP Soundness.** If C is not satisfiable, then  $\Pr\{V \text{ accepts } C \text{ as satisfiable}\} < \epsilon \text{ for } all \text{ purported proof functions } \tilde{\pi}.$

An argument (P, V) with soundness error  $\epsilon$  comprises P and V, two probabilistic polynomial time (PPT) entities that take a set of constraints C as input and provide:

- Argument Completeness. If  $\mathcal{C}$  is satisfiable and P has access to a satisfying assignment z, then the interaction of  $V(\mathcal{C})$  and  $P(\mathcal{C}, z)$  makes  $V(\mathcal{C})$  accept  $\mathcal{C}$ 's satisfiability, regardless of V's random choices.
- Argument Soundness. If  $\mathcal C$  is not satisfiable, then for every malicious PPT  $P^*$ , the probability over V's random choices that the interaction of  $V(\mathcal C)$  and  $P^*(\mathcal C)$  makes  $V(\mathcal C)$  accept  $\mathcal C$  as satisfiable is less than  $\epsilon$ .

# 3 Protocol refinements in GINGER

In principle, PEPPER solves the problem of verified computation. The reality is less attractive: PEPPER's computational burden is high, its network costs are absurd, and its applicability is limited (to straight line numerical computations). Our system, GINGER, mitigates these issues: it lowers costs through protocol refinements (presented in this section), and it applies to a much wider class of computations (as we discuss in Section 4).

GINGER's protocol refinements reduce CPU costs by changing the composition of queries in the PCP protocol, and reduce network costs (by orders of magnitude) by compressing queries. Though not surprising theoretically, these refinements are important to practicality, and are rooted in careful inspection of the theory.

**Details.** GINGER includes three protocol refinements. The first calls for more linearity tests per PCP run, in return for fewer PCP runs. The trade is favorable because linearity tests are cheaper than the other tests; the trade is permissible because the extra linearity tests decrease soundness error in a single run, necessitating fewer runs.

In more detail, soundness error (for example,  $\epsilon$  in Section 2.4) refers to the probability that a protocol or test succeeds when the condition that it is verifying or testing is actually false; the ideal is to have a small upperbound on soundness error. Meanwhile, the soundness of the PCP protocol in Section 2.2 and Appendix A.1 is controlled by the soundness of linearity testing [17]. Specifically, the base analysis proves that if the prover returns  $y \neq \Psi(x)$ , then the prover survives all tests (linearity, quadratic correction, circuit) with probability less than 7/9, requiring  $\rho$  runs to make  $(7/9)^{\rho}$  small; the 7/9 comes from the soundness of linearity testing.

To simplify slightly, the result of doing more linearity testing per PCP run is to decrease the 7/9 to something smaller (call it  $\kappa$ ), at which point a lower value of  $\rho$  is required to make  $\kappa^{\rho}$  small. The simplification here is that we are ignoring a parameter and some of the subtleties of the analysis; Appendix A.2 contains details. We note that our upper-bound on soundness error is 1 in 2 million, which is somewhat low by cryptographic standards. However, in practice, this failure rate (when the prover is malicious) is reasonable.

The second protocol refinement in GINGER is to reuse queries. Specifically, some of the queries generated during linearity testing can do double-duty as required queries elsewhere in the protocol. This refinement is detailed and justified in Appendix A.2 also.

The third refinement saves network costs by compressing queries; the verifier sends, in the second round, a short seed, or key. At that point, both the verifier and the prover derive the PCP queries from the seed, by applying a pseudorandom generator to the seed to obtain the required "random" bits. (Note that the verifier still sends a full consistency query to the prover.) While a proof of security of this refinement seems difficult in the standard model (similar issues have been noted by others [50]), this approach admits a natural proof in the random oracle model; Appendix A.3 contains details.

**Savings.** Figure 2 depicts the costs under PEPPER and GINGER. Recall that a PCP run under PEPPER consists of a linearity test, a quadratic correction test, and a circuit test (§2.2). The queries in each of the tests are roughly the same cost to construct (the cost scales with *n*, the number of high-order terms in the PCP encoding). However, the circuit test is far more expensive to *check*: it requires a linear pass over the input and output (which is reflected in the "Process PCP responses" row).

GINGER saves costs because it does roughly the same

	PEPPER [48]	GINGER		
PCP encoding size (n)	$s^2 + s$ , in general	$s^2 + s$ , in general		
V's per-instance CPU costs				
Issue commit queries	$(e+2c)\cdot n/\beta$	$(e+2c)\cdot n/\beta$		
Process commit responses	d	d		
Issue PCP queries	$\rho_{\text{pepp}} \cdot (Q + n \cdot (4c + (\ell_{\text{pepp}} + 1) \cdot f)) /$			
Process PCP responses	$\rho_{\text{pepp}} \cdot (2\ell_{\text{pepp}} +  x  +  y ) \cdot f$	$ \rho_{\rm ging} \cdot (2\ell_{\rm ging} +  x  +  y ) \cdot f $		
P's per-instance CPU costs				
Issue commit responses	$h \cdot n$	$h \cdot n$		
Issue PCP responses	$( ho_{pepp} \cdot \ell_{pepp} + 1) \cdot f \cdot n$	$( ho_{ ext{ging}} \cdot \ell_{ ext{ging}} + 1) \cdot f \cdot n$		
Network cost (per instance)	$(( ho_{ exttt{pepp}} \cdot \ell_{ exttt{pepp}} + 1) \cdot  p  +  \xi ) \cdot n/eta$	$( p + \xi )\cdot n/\beta$		
Upper-bound on soundness error	$(7/9)^{\rho_{\text{pepp}}} = 9.9 \cdot 10^{-7}$	$\kappa^{\rho_{\rm ging}} = 5.8 \cdot 10^{-7}$		
x ,  y : # of elements in input, outp	out	$\beta$ : batch size (# of instances) (§2.3)		
n: # of components in linear functi	on $\pi$ (§2.2)	<i>e</i> : cost of encrypting an element in $\mathbb{F}$		
s: # of variables in constraint set (§	§2.1)	d: cost of decrypting an encrypted element		
$\chi$ : # of constraints in constraint set	t (§2.1)	$f$ : cost of multiplying in $\mathbb{F}$		
<i>K</i> : # of additive terms in constrain	ts for $\Psi$	h: cost of ciphertext add plus multiply		
$\rho_{\text{lin}} = 15$ : # of linearity tests per PCP run in GINGER (§A.2)		c: cost of pseudorandomly generating an element in		
$\ell_{\text{pepp}} = 7$ : # of high-order PCP queries in PEPPER (§A.1)		$ p $ : length of an element in $\mathbb{F}$		
$\ell_{\rm ging} = 47 \ (= 3 \cdot \rho_{\rm lin} + 2)$ : # of high-order PCP queries in GINGER (§A.2)		$ \xi $ : length of an encrypted element in $\mathbb F$		
$\rho_{\text{pepp}} = 55$ : # of PCP reps. in base scheme (§A.1)		$Q = \chi \cdot c + K \cdot f$ : circuit query setup work (§2.2)		
$ \rho_{\rm ging} = 8$ : # of PCP reps. in GINGE	ER (§A.2)	$\kappa$ : upper-bound on PCP soundness error in GINGER		

DEDDED [48]

Figure 2—High-order costs and error in GINGER, compared to its base (PEPPER [48]), for a computation represented as  $\chi$  constraints over s variables (§2.1). The soundness error depends on field size (Appendix A.2); the table assumes  $|\mathbb{F}|=2^{128}$ . Many of the cryptographic costs enter through the commitment protocol (see Section 2.3 or Figure 12); Section 6 quantifies the parameters. The "PCP" rows include the consistency query and check. The network costs slightly underestimate by not including query responses. Note that while GINGER does *more* linearity queries than PEPPER, GINGER does fewer of the more expensive PCP queries.

number of queries as PEPPER in total (376 high-order queries for GINGER, 385 for PEPPER, for the target soundness of  $10^{-6}$ ) but far fewer circuit tests (8 in GINGER, 55 in PEPPER). As a result, GINGER has smaller values of  $\beta^*$ , the minimum batch size (§2.3) at which V gains from outsourcing. As shown in Section 6.1, the reduction in  $\beta^*$  is roughly a factor of 3. Moreover, the lower costs allow the verifier to gain from outsourcing even when the problem size is small. For example, under PEPPER, the fixed costs of the protocol preclude the verifier's breaking even for  $m \times m$  matrix multiplication for m = 100 (because  $55 \cdot (|x| + |y|) = 55 \cdot 3m^2 > m^3$ ); GINGER, however, can break even for this computation, with a batch size of 2300.

We note that while both protocols, PEPPER and GINGER, perform hundreds of PCP queries, this cost is dominated by the cost to construct a single encrypted commitment query (because e is orders of magnitude larger than the other parameters; see (shown in Appendix E)). In fact, next to that query, the main cost of many PCP queries is in network costs. However, GINGER's protocol refinements save 1-2 orders of magnitude in network costs (if we take |p|=128 bits and  $|\xi|=2\cdot 1024$  bits, and hold  $\beta$  constant); see Section 6.1.

# 4 Broadening the space of computations

GINGER

GINGER extends to computations over floating-point fractional quantities and to a restricted general-purpose programming model that includes inequality tests, logical expressions, conditional branching, etc. To do so, GINGER maps computations to the constraint-over-finite-field formalism (§2.1), and thus the core protocol in Section 3 applies. In fact, our techniques<sup>3</sup> apply to the many protocols that use the constraint formalism or arithmetic circuits. Moreover, we have implemented a compiler (derived from Fairplay's [40]) that transforms high-level computations first into constraints and then into verifier and prover executables.

The challenges of representing computations as constraints over finite fields include: the "true answer" to the computation may live outside of the field; sign and ordering in finite fields interact in an unintuitive fashion; and constraints are simply equations, so it is not obvious how to represent comparisons, logical expressions, and control flow. To explain GINGER's solutions, we first present an abstract framework that illustrates how GIN-

<sup>&</sup>lt;sup>3</sup>We suspect that many of the individual techniques are known. However, when the techniques combine, the material is surprisingly hard to get right, so we will delve into (excruciating) detail, consistent with our focus on built systems.

GER broadens the set of computations soundly and how one can apply the approach to further computations.

Framework to map computations to constraints. To map a computation  $\Psi$  over some domain D (such as the integers,  $\mathbb{Z}$ , or the rationals,  $\mathbb{Q}$ ) to equivalent constraints over a finite field, the programmer or compiler performs three steps, as illustrated and described below:

$$\Psi \text{ over } D \xrightarrow{\text{(C1)}} \Psi \text{ over } U \xrightarrow{\text{(C2)}} \theta(\Psi) \text{ over } \mathbb{F}$$
 
$$\downarrow^{\text{(C3)}} \mathcal{C} \text{ over } \mathbb{F}$$

- C1 Bound the computation. Define a set  $U \subset D$  and restrict the input to  $\Psi$  such that the output and intermediate values stay in U.
- C2 Represent the computation faithfully in a suitable finite field. Choose a finite field,  $\mathbb{F}$ , and a map  $\theta \colon U \to \mathbb{F}$  such that computing  $\theta(\Psi)$  over  $\theta(U) \subset \mathbb{F}$  is isomorphic to computing  $\Psi$  over U. (By " $\theta(\Psi)$ ", we mean  $\Psi$  with all inputs and literals mapped by  $\theta$ .)
- C3 Transform the finite field version of the computation into constraints. Write a set of constraints over  $\mathbb{F}$  that are equivalent (in the sense of Section 2.1) to  $\theta(\Psi)$ .

#### 4.1 Signed integers and floating-point rationals

We now instantiate C1 and C2 for integer and rational number computations; the next section addresses C3.

Consider  $m \times m$  matrix multiplication over N-bit signed integers. For step C1, each term in the output,  $\sum_{k=1}^{m} A_{ik}B_{kj}$ , has m additions of 2N-bit subterms so is contained in  $[-m \cdot 2^{2N-1}, m \cdot 2^{2N-1})$ ; this is our set U.

For step C2, take  $\mathbb{F} = \mathbb{Z}/p$  (the integers mod a prime p, to be chosen shortly) and define  $\theta \colon U \to \mathbb{Z}/p$  as  $\theta(u) = u \mod p$ . Observe that  $\theta$  maps negative integers to  $\{\frac{p+1}{2}, \frac{p+3}{2}, \dots, p-1\}$ , analogous to how processors represent negative numbers with a 1 in the most significant bit (this technique is standard [18, 54]). Of course, addition and multiplication in  $\mathbb{Z}/p$  do not "know" when their operands are negative. Nevertheless, the computation over  $\mathbb{Z}/p$  is isomorphic to the computation over U, provided that  $|\mathbb{Z}/p| > |U|$  (as shown in Appendix B). Thus, for the given U, we require  $p > m \cdot 2^{2N}$ . Note that a larger p brings larger costs (see Figure 2), so there is a three-way trade-off among p, m, N.

We now turn to rational numbers. For step C1, we restrict the inputs as follows: when written in lowest terms, their numerators are  $(N_a + 1)$ -bit signed integers, and their denominators are in  $\{1, 2, 2^2, 2^3, \dots, 2^{N_b}\}$ . Note that such numbers are (primitive) floating-point numbers: they can be represented as  $a \cdot 2^{-q}$ , so the decimal point floats based on q. Now, for  $m \times m$  matrix multiplication, the computation does not "leave"  $U = \{a/b : |a| < a \le 1 \}$ 

 $2^{N'_a}$ ,  $b \in \{1, 2, 2^2, 2^3, \dots, 2^{N'_b}\}\$ , for  $N'_a = 2N_a + 2N_b + \log_2 m$  and  $N'_b = 2N_b$  (shown in Appendix B).

For step C2, we take  $\mathbb{F} = \mathbb{Q}/p$ , the quotient field of  $\mathbb{Z}/p$ . Take  $\theta(\frac{a}{b}) = (a \mod p, b \mod p)$ . For any  $U \subset \mathbb{Q}$ , there is a choice of p such that the mapped computation over  $\mathbb{Q}/p$  is isomorphic to the original computation over  $\mathbb{Q}$  (shown in Appendix B). For our U above,  $p > 2m \cdot 2^{2N_a + 4N_b}$  suffices.

**Limitations and costs.** To understand the limitations of GINGER's floating-point representation, consider the number  $a \cdot 2^{-q}$ , where  $|a| < 2^{N_a}$  and  $|q| \le N_q$ . To represent this number, the IEEE standard requires roughly  $N_a + \log N_q + 1$  bits [30] while GINGER requires  $N_a + 2N_q + 1$  bits (shown in Appendix B). As a result, GINGER's range is vastly more limited: with 64 bits, the IEEE standard can represent numbers on the order of  $2^{1023}$  and  $2^{-1022}$  (with  $N_a = 53$  bits of precision) while 64 bits buys GINGER only numbers on the order of  $2^{32}$  and  $2^{-31}$  (with  $N_a = 32$ ). Moreover, unlike the IEEE standard, GINGER does not support a division operation or rounding.

However, comparing GINGER's floating-point representation to its *integer* representation, the extra costs are not terrible. First, the prover and verifier take an extra pass over the input and output (for implementation reasons; see Appendix B for details). Second, a larger prime p is required. For example,  $m \times m$  matrix multiplication with 32-bit integer inputs requires p to have at least  $\log_2 m + 64$  bits; if the inputs are rationals with  $N_a = N_q = 32$ , then p requires  $\log_2 m + 193$  bits. The end-to-end costs are about  $2 \times$  those of the integers case (see Section 6.2). Of course, the actual numbers depend on the computation. (Our compiler computes suitable bounds with static analysis.)

# 4.2 General-purpose program constructs

Case study: branch on order comparison. We now illustrate C3 with a case study of a computation,  $\Psi$ , that includes a less-than test and a conditional branch; pseudocode for  $\Psi$  is in Figure 3. For clarity, we will restrict  $\Psi$  to signed integers; handling rational numbers requires additional mechanisms (see Appendix C).

How can we represent the test  $x_1 < x_2$  using constraint *equations*? The solution is to use special *range* constraints that decompose a number into its bits to test whether it is in a given range; in this case,  $C_{<}$ , depicted in Figure 3, tests whether  $e = \theta(x_1) - \theta(x_2)$  is in the "negative" range of  $\mathbb{Z}/p$  (see Section 4.1). Now, under the input restriction  $x_1 - x_2 \in U$ ,  $C_{<}$  is satisfiable if and only if  $x_1 < x_2$  (shown in Appendix C). Analogously, we can construct  $C_{>=}$  that is satisfiable if and only if  $x_1 \ge x_2$ .

Finally, we introduce a 0/1 variable *M* that encodes a choice of branch, and then arrange for *M* to "pull in" the constraints of that branch and "exclude" those of the

$$\begin{array}{lll} \Psi: \\ & \text{if } (\mathtt{X}\mathtt{1} < \mathtt{X}\mathtt{2}) \\ & \mathtt{Y} = \mathtt{3} \\ & \text{else} \\ & \mathtt{Y} = \mathtt{4} \end{array} \qquad \qquad \mathcal{C}_{<} = \left\{ \begin{array}{lll} B_0(1-B_0) & = 0, \\ B_1(2-B_1) & = 0, \\ \vdots & \vdots \\ B_{N-2}(2^{N-2}-B_{N-2}) & = 0, \\ \theta(\mathtt{X}_1) - \theta(\mathtt{X}_2) - (p-2^{N-1}) - \sum_{c}^{N-2} B_c & = 0 \end{array} \right\} \qquad \mathcal{C}_{\Psi} = \left\{ \begin{array}{lll} M\{\mathcal{C}_{<}\}, \\ M(Y-3) = 0, \\ (1-M)\{\mathcal{C}_{>=}\}, \\ (1-M)(Y-4) = 0 \end{array} \right\}$$

Figure 3—Pseudocode for our case study of  $\Psi$ , and corresponding constraints  $C_{\Psi}$ .  $\Psi$ 's inputs are signed integers  $x_1, x_2$ ; per steps C1 and C2 (§4.1), we assume  $x_1 - x_2 \in U \subset [-2^{N-1}, 2^{N-1})$ , where  $p > 2^N$ . The constraints  $C_{<}$  test  $x_1 < x_2$  by testing whether the bits of  $\theta(x_1) - \theta(x_2)$  place it in  $[p - 2^{N-1}, p)$ .  $M\{C\}$  means multiplying all constraints in C by M and then reducing to degree-2.

other. (Note that the prover need not execute the untaken branch.) Figure 3 depicts the complete set of constraints,  $\mathcal{C}_{\Psi}$ ; these constraints are satisfiable if and only if the prover correctly computes  $\Psi$  (shown in Appendix C).

**Logical expressions and conditionals.** Besides order comparisons and if-else, GINGER can represent ==, &&, and | | as constraints. An interesting case is !=: we can represent Z1!=Z2 with  $\{M \cdot (Z_1 - Z_2) - 1 = 0\}$  because this constraint is satisfiable when  $(Z_1 - Z_2)$  has a multiplicative inverse and hence is not zero. These constructs and others are detailed in Appendix D.

**Limitations and costs.** We compile a subset of SFDL, the language of the Fairplay compiler [40]. Thus, our limitations are essentially those of SFDL; notably, loop bounds have to be known at compile time.

How efficient is our representation? The program constructs above mostly have concise constraint representations. Consider, for instance, comp1==comp2; the equivalent constraint set  $\mathcal C$  consists of the constraints that represent comp1, the constraints that represent comp2, and an additional constraint to relate the outputs of comp1 and comp2. Thus,  $\mathcal C$  is the same size as its two components, as one would expect.

However, two classes of computations are costly. First, inequality comparisons require variables and a constraint for every bit position; see Figure 3. Second, the constraints for if-else and  $|\cdot|$ , as written, seem to be degree-3; notice, for instance, the  $M\{C_{<}\}$  in Figure 3. To be compatible with the core protocol, these constraints must be rewritten to be total degree 2 (§2.1), which carries costs. Specifically, if  $\mathcal C$  has s variables and  $\chi$  constraints, an equivalent total degree 2 representation of  $M\{\mathcal C\}$  has  $s+\chi$  variables and  $2\cdot\chi$  constraints (shown in Appendix D).

# 5 Parallelization and implementation

Many of GINGER's remaining costs are in the cryptographic operations in the commitment protocol (see Appendix A.1). To address these costs, we distribute the prover over multiple machines, leveraging GINGER's inherent parallelism. We also implement the prover and verifier on GPUs, which raises two questions. (1) Isn't this just moving the problem? Yes, and this is good:

GPUs are optimized for the types of operations that bottleneck GINGER. (2) Why do we assume that the *verifier* has a GPU? Desktops are more likely than servers to have GPUs, and the prevalence of GPUs is increasing. Also, this setup models a future in which specialized hardware for cryptographic operations is common.

**Parallelization.** To distribute GINGER's prover, we run multiple copies of it (one per host), each copy receiving a fraction of the batch (Section 2.3). In this configuration, the provers use the Open MPI [2] message-passing library to synchronize and exchange data.

To further reduce latency, each prover offloads work to a GPU (see also [53] for an independent study of GPU hardware in the context of [22]). We exploit three levels of parallelism here. First, the prover performs a ciphertext operation for each component in the commitment vector (§2.3); each operation is (to first approximation) separate. Second, each operation computes two independent modular exponentiations (the ciphertext of an ElGamal encryption has two elements). Third, modular exponentiation itself admits a parallel implementation (each input is a multiprecision number encoded in multiple machine words). Thus, in our GPU implementation, a group of CUDA [1] threads computes each exponentiation.

We also parallelize the verifier's encryption work during the commitment phase (§2.3), using the approach above plus an optimization: the verifier's exponentiations are fixed base, letting us memoize intermediate squares. As another optimization, we implement simultaneous multiple exponentiation [41, Chapter 14.4], which accelerates the prover.<sup>4</sup>

We implement exponentiations for the prover and verifier with the libgpucrypto library of SSLShader [36], modified to implement the memoization.

**Implementation details.** Our compiler consists of two stages, which a future publication will detail. The frontend compiles a subset of Fairplay's SFDL [40] to constraints; it is derived from Fairplay and is implemented in 5294 lines of Java, starting from Fairplay's 3886 lines (per [55]). The back-end transforms constraints into C++ code that implements the verifier and prover and then in-

<sup>&</sup>lt;sup>4</sup>This last optimization is is an improvement over the originally published version; although the technique is well-known, we were inspired by other works that implement it [33, 39, 45].

GINGER's protocol refinements reduce per-instance network costs by $20-30\times$ (to hundreds of KBs for the computations we study), prover CPU costs by about a factor of 2, and break-even batch size ( $\beta^*$ ) by about $3\times$ .	§6.1
With accelerated encryption GINGER breaks even from outsourcing short computations at small batch sizes; for $400 \times 400$ matrix multiplication, the verifier gains from outsourcing at a batch size of 740.	§6.1
Rational arithmetic costs roughly $2\times$ integer arithmetic under GINGER (but much more than native floating-point).	§6.2
Parallelizing results in near-linear reduction in the prover's latency.	§6.3

Figure 4—Summary of main evaluation results.

computation $(\Psi)$	$O(\cdot)$	input domain (see §4.1)	size of $\mathbb{F}$	S	n	default	local
matrix mult.	$O(m^3)$	32-bit signed integers	128 bits	$2m^2$	$m^3$	m = 200	800 ms
matrix mult. $(\mathbb{Q})$	$O(m^3)$	rationals ( $N_a = 32, N_b = 32$ )	220 bits	$2m^2$	$m^3$	m = 100	5.90 ms
deg-2 poly. eval.	$O(m^2)$	32-bit signed integers	128 bits	m	$m^2$	m = 100	0.40 ms
deg-3 poly. eval.	$O(m^3)$	32-bit signed integers	192 bits	m	$m^3$	m = 200	160 ms
m-Hamming dist.	$O(m^2)$	32-bit unsigned	128 bits	$2m^2 + m$	$2m^3$	m = 100	0.90 ms
bisection method	$O(m^2)$	rationals ( $N_a = 32, N_b = 5$ )	220 bits	$16 \cdot (m +  \mathcal{C}_{<} )$	$256\cdot(m+ \mathcal{C}_{<} )^2$	m = 25	180 ms

Figure 5—Benchmark computations. s is the number of constraint variables; s affects n, which is the size of V's queries and of P's linear function  $\pi$  (see Figure 2). Only high-order terms are reported for n. The latter two columns give our experimental defaults and the cost of local computation (i.e., no outsourcing) at those defaults. In polynomial evaluation, V and P hold a polynomial; the input is values for the m variables. The latter two computations exercise the program constructs in Section 4.2. In m-Hamming distance, V and P hold a fixed set of strings; the input is a length m string, and the output is a vector of the Hamming distance between the input and the set of strings. Bisection method refers to root-finding via bisection: both V and P hold a degree-2 polynomial in m variables, the input is two m-element endpoints that bracket a root, and the output is a small interval that contains the root.

vokes gcc; this component is 1105 lines of Python code.

For efficiency, PEPPER [48] introduced specialized PCP protocols for certain computations. For some experiments we use specialized PCPs in GINGER also; in these cases we write the prover and verifier manually, which typically requires a few hundred lines of C++. Automating the compilation of specialized PCPs is future work.

The verifier and prover are separate processes that exchange data using Open MPI [2]. GINGER uses the El-Gamal cryptosystem [24] with 1024-bit keys. For generating pseudorandom bits, GINGER uses the amd64-xmm6 variant of the Chacha/8 stream cipher [15] in its default configuration as a pseudorandom generator.

# 6 Experimental evaluation

Our evaluation answers the following questions:

- What is the effect of the protocol refinements (§3)?
- What are the costs of supporting rational numbers and the additional program structures (§4)?
- What is GINGER's speedup from parallelizing (§5)? Figure 4 summarizes the results.

We use six benchmark computations, summarized in Figure 5 (Appendix E has details). For bisection method and degree-2 polynomial evaluation, V and P were produced by our compiler; for the other computations, we use tailored encodings (see Section 5). We implemented and analyzed other computations (e.g., edit distance and circle packing) but found that V gained from outsourcing only at implausibly large batch sizes.

Method and setup. We measure latency and computing cycles used by the verifier and the prover, and the amount of data exchanged between them. We account for the prover's cost in per-instance terms. Because the verifier amortizes costs over a batch (§2.3), we focus on the *break-even batch size*,  $\beta^*$ : the batch size at which the verifier's CPU cost from GINGER equals the cost of computing the batch locally. We measure local computation using implementations built on the GMP library (except for matrix multiplication over rationals, where we use native floating-point).

For each result that we report, we run at least three experiments and take the averages (the standard deviations are always within 5% of the means). We measure CPU time using getrusage, latency using PAPI's real time counter [3], and network costs by recording the number of application-level bytes transferred.

Our experiments use a cluster at the Texas Advanced Computing Center (TACC). Each machine is configured identically and runs Linux on an Intel Xeon processor E5540 2.53 GHz with 48GB of RAM. Experiments with GPUs use machines with an NVIDIA Quadro FX 5800. Each GPU has 240 CUDA cores and 4GB of memory.

**Validating the cost model.** We will sometimes predict  $\beta^*$ , V's costs, and P's costs by using our cost model (Figure 2), so we now validate this model. We run microbenchmarks to quantify the model's parameters—e is reported in this section; Appendix E quantifies the other parameters—and then compare the parameterized model to GINGER's measured performance. GINGER's empiri-

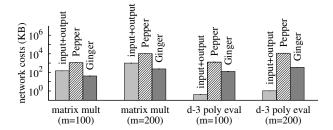


Figure 6—Per-instance network costs of GINGER and its base (PEPPER [48]), compared to the size of the inputs and outputs. At this batch size ( $\beta=5000$ ), GINGER's refinements reduce per-instance network costs by a factor of 20–30 compared to PEPPER. GINGER's network costs here are hundreds of KB or less. The y-axis is log-scaled.

		PEPPER	GINGER
	local	4.2 s	4.2 s
CPU	$\beta^*$ verifier aggregate prover aggregate prover per-instance	4500 5.3 hr 1.7 yr 3.4 hr	1800 2.1 hr 140 days 1.8 hr
GPU	β* verifier aggregate prover aggregate prover per-instance	3600 4.3 hr 1.4 yr 3.4 hr	1300 1.5 hr 97 days 1.8 hr
crypto hardware	$\beta^*$ verifier aggregate prover aggregate prover per-instance	2800 3.3 hr 1.1 yr 3.4 hr	740 52.3 min 57 days 1.8 hr

Figure 7—Break-even batch sizes  $(\beta^*)$  and estimated running times of prover and verifier at  $\beta = \beta^*$ , for matrix multiplication (m=400), under three models of the encryption cost. The verifier's per-instance work is not depicted because it equals the local running time, by definition of  $\beta^*$ . The local running time is high in part because the local implementation uses GMP.

cal results are at most 2%-15% more than are predicted by the model.

#### 6.1 The effect of GINGER's protocol refinements

We begin with  $m \times m$  matrix multiplication (m = 100, 200) and degree-3 polynomial evaluation (m = 100, 200), and batch size of  $\beta = 5000$ . We report *perinstance* network and CPU costs: the total network and CPU costs over the batch, divided by  $\beta$ .

Figure 6 depicts network costs. In our experiments, these costs for matrix multiplication are about the same as the cost to send the inputs and receive the ouputs; for degree-3 polynomial evaluation, the costs are about 100 times the size of the inputs and outputs (owing to a large problem description, namely all  $O(m^3)$  coefficients). Perinstance, GINGER's network costs are hundreds of KB or less, a  $20-30\times$  improvement over PEPPER.

In this experiment, GINGER's prover incurs about  $2 \times$  less CPU time compared to PEPPER (estimated using a

	mat. mult.	$\text{mat. mult. } (\mathbb{Q})$
local	66.3 ms	5.90 ms
verifier per-instance	66.3 ms	146.7 ms
verifier aggregate	2.5 min	5.5 min
prover per-instance	1.7 min	2.6 min
prover aggregate	2.7 days	4.0 days

Figure 8—Estimated running times of GINGER's verifier and prover for matrix multiplication (m=100), under integer and floating-point inputs, at  $\beta=2200$  (the break-even batch size for this computation over integers). The "local" row refers to GMP arithmetic for  $\mathbb Z$  and native floating-point for  $\mathbb Q$ . Handling rationals costs  $1.5-2.2\times$  (depending on the metric) more than handling integers, but both are still far from native.

computation $(\Psi)$	# Boolean gates (est.)	# constraint vars.
m-Hamming dist.	$1.3 \cdot 10^6$	$2 \cdot 10^4$
bisection method	$3.0 \cdot 10^{8}$	1528

Figure 9—GINGER's constraints compared to Boolean circuits, for m-Hamming distance (m=100) and bisection method (m=25). The Boolean circuits are estimated using the unmodified Fairplay [40] compiler. GINGER's constraints are not concise but are far more so than Boolean circuits.

cost model from [48]) but still takes tens of minutes perinstance; this is obviously a lot, but we reduce latency by parallelizing (§6.3). For this computation and at this batch size ( $\beta = 5000$ ), GINGER's verifier takes a few hundreds of milliseconds per-instance, less than locally computing using our baseline of GMP.

Amortizing the verifier's costs. Batching is both a limitation and a strength of GINGER: GINGER's verifier *must* batch to gain from outsourcing but *can* batch to drive perinstance overhead arbitrarily low. Nevertheless, we want break-even batch sizes  $(\beta^*)$  to be as small as possible. But  $\beta^*$  mostly depends on e, the cost of encryption (Figure 2), because after our refinements the verifier's main burden is creating Enc(pk,r) (see §2.3), the cost of which amortizes over the batch.

What values of e make sense? We consider three scenarios: (1) the verifier uses a CPU for encryptions, (2) the verifier offloads encryptions to a GPU, and (3) the verifier has special-purpose hardware that can *only* perform encryptions. (See Section 5 for motivation.) Under scenario (1), we measure  $e = 65\mu s$  on a 2.53 GHz CPU. Under scenario (3), we take  $e = 0\mu s$ . What about scenario (2)? Our cost model concerns CPU costs, so we need an exchange rate between GPU and CPU exponentations. We make a crude estimate: we measure the number of encryptions per second achievable on an NVIDIA Tesla M2070 (which is 229,000) and on an Intel 2.55 GHz CPU (which is 15,400), normalize by the dollar cost of the chips, and obtain that their throughput-per-dollar ratio is  $2\times$ . We thus take  $e = 65/2 = 32.5\mu s$ .

We plug these three values of e into the cost model in Figure 2, set the cost under GINGER equal to the cost

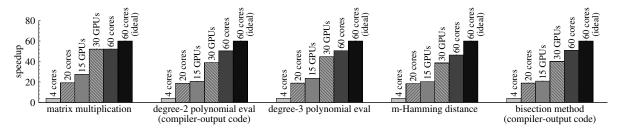


Figure 10—Latency speedup observed by GINGER's verifier when the prover is parallelized. We run with  $m=100, \beta=120$  for matrix multiplication;  $m=256, \beta=1200$  for degree-2 polynomial evaluation;  $m=100, \beta=180$  for degree-3 polynomial evaluation and m-Hamming distance; and  $m=25, \beta=180$  for bisection method. GINGER's prover achieves near-linear speedups.

of local computing, and solve for  $\beta^*$ . The values of  $\beta^*$  are 1800 (CPU), 1300 (GPU), and 740 (crypto hardware). We also use the model to predict V's and P's costs at  $\beta^*$ , under PEPPER and GINGER. Figure 7 summarizes. The aggregate verifier computing time drops significantly (2.5–3×) under all three cost models. The prover's per-instance work is mostly unaffected, but as the batch size decreases, so does its aggregate work.

#### 6.2 Evaluating GINGER's computational model

To understand the costs of the floating-point representation (§4.1), we compare it to two baselines: GINGER's signed integer representation and the computation executed locally, using the CPU's floating point unit. Our benchmark application is matrix multiplication (m=100). Figure 8 details the comparison.

We also consider GINGER's general-purpose program constructs (§4). Our baseline is *Boolean* circuits (we are unaware of efficient arithmetic representations of these constructs). We compare the number of Boolean circuit *gates* and the number of GINGER's arithmetic constraint *variables*, since these determine the proving and verifying costs under the respective formalisms (see [5, 48]). Taken individually, GINGER's constructs (<=, &&, etc.) are the same cost or more than those of Boolean circuits (e.g., || introduces auxiliary variables). However, Boolean circuits are in general far more verbose: they represent quantities by their bits (which GINGER does only when computing inequalities). Figure 9 gives a rough end-to-end comparison.

#### **6.3** Scalability of the parallel implementation

To demonstrate the scalability of GINGER's parallelization, we run the prover using many CPU cores, many GPUs, and many machines. We measure end-to-end latency, as observed by the verifier. Figure 10 summarizes the results for various computations. In most cases, the speedup is near-linear.

#### 7 Related work

A substantial body of work achieves two of our goals—it is general-purpose and practical—but it makes strong assumptions about the servers (e.g., trusted hardware).

There is also a large body of work on protocols for special-purpose computation. We regard this work as orthogonal to our efforts; for a survey of this land-scape, see [48]. Herein, we focus on approaches that are general-purpose and unconditional.

Homomorphic encryption and secure multi-party protocols. Homomorphic encryption (which enables computation over ciphertext) and secure multi-party protocols (in which participants compute over private data, revealing only the result [34, 40, 56]) provide only privacy guarantees, but one can build on them for verifiable computation. For instance, the Boneh-Goh-Nissim homomorphic cryptosystem [19] can be adapted to evaluate circuits, Groth uses homomorphic commitments to produce a zero-knowledge argument protocol [33], and Applebaum et al. use secure multi-party protocols for verifying computations [4]. Also, Gentry's fully homomorphic encryption [28] has engendered protocols for verifiable non-interactive computation [21, 25, 27]. However, despite striking improvements [29, 44, 51], the costs of hiding inputs (among other expenses) prevent any of the aforementioned verified computation schemes from getting close to practical (even by our relaxed standards).

PCPs, argument systems, and interactive proofs. Applying proof systems to verifiable computation is standard in the theory community [5–7, 10, 16, 32, 37, 38, 43], and the asymptotics continue to improve [13, 14, 23, 46]. However, none of this work has paid much attention to building systems.

Very recently, researchers have begun to explore using this theory for practical verified outsourced computation. In a recent preprint, Ben-Sasson et al. [12] investigate when PCP protocols might be beneficial for outsourcing. Since many of the protocols require representing computations as constraints, Ben-Sasson et al. [11] study improved reductions to constraints from a RAM model of computation. And Gennaro et al. [26] give a new characterization of NP to provide asymptotically efficient arguments without using PCPs.

However, as far as we know, only two research groups have made serious efforts toward practical systems. Our previous work [47, 48] built upon the efficient argument

m	domain	component	CMT-native	CMT-GMP	GINGER
256	$\mathbb{Z}$	verifier prover network	40 ms 22 min 87 KB	0.6 s 2.5 hr 0.3 MB	0.6 s 19 min 0.2 MB
128	Q	verifier prover network	- - -	220 ms 41 min 0.9 MB	270 ms 6.1 min 0.2 MB

Figure 11—CMT [22] compared to GINGER, in terms of *amortized* CPU and network costs (GINGER's total costs are divided by a batch size of  $\beta$ =5000 instances), for  $m \times m$  matrix multiplication. CMT-native uses native data types but is restricted to small problem sizes and domains. CMT-GMP uses the GMP library for multi-precision arithmetic (as does GINGER).

system of Ishai et al. [35]. In contrast, Cormode, Mitzenmacher, and Thaler [22] (hereafter, CMT) built upon the protocol of Goldwasser et al. [31], and a follow-up effort studies a GPU-based parallel implementation [53].

Comparison of GINGER and CMT [22, 53]. We compared three different implementations: *CMT-native*, *CMT-GMP*, and GINGER. CMT-native refers to the code and configuration released by Thaler et al. [53]; it works over a small field and thereby exploits highly efficient machine arithmetic but restricts the inputs to the computation unrealistically (see Section 4.1). CMT-GMP refers to an implementation based on CMT-native but modified by us to use the GMP library for multi-precision arithmetic; this allows more realistic computation sizes and inputs, as well as rational numbers.

We perform two experiments using  $m \times m$  matrix multiplication. Our testbed is the same as in Section 6. In the first one, we run with m=256 and integer inputs. For CMT-GMP and GINGER, the inputs are 32-bit unsigned integers, and the prime (the field modulus) is 128 bits. For CMT-native, the prime is  $2^{61} - 1$ . In the second experiment, m is 128, the inputs are rational numbers (with  $N_a = N_b = 32$ ; see Section 4.1), the prime is 220 bits, and we experiment only with CMT-GMP and GINGER.

We measure total CPU time and network cost; for CMT, we measure "network" traffic by counting bytes (the CMT verifier and prover run in the same process and hence the same machine). Each reported datum is an average over 3 sample runs; there is little experimental variation (less than 5% of the means).

Figure 11 depicts the results. CMT incurs a significant penalty when moving from native to GMP (and hence to realistic problem sizes). Comparing CMT-GMP and GINGER, the network and prover costs are similar (although network costs for CMT reflect high fixed overhead for their circuit). The *per-instance* verifier costs are also similar, but GINGER is batch verifying whereas CMT does not need to do so (a significant advantage).

A qualitative comparison is as follows. On the one hand, CMT does not require cryptography, has better

asymptotic prover and network costs, and for some computations the verifier does not need batching to gain from outsourcing [53]. On the other hand, CMT applies to a smaller set of computations: if the computation is not efficiently parallelizable or does not naturally map to arithmetic circuits (e.g., it has order comparisons or conditionality), then CMT in its current form will be inapplicable or inefficient, respectively. Ultimately, GINGER and CMT should be complementary, as one can likely ease or eliminate some of the restrictions on CMT by incorporating the constraint formalism together with batching [52].

# 8 Summary and conclusion

This paper is a contribution to the emerging area of practical PCP-based systems for unconditional verifiable computation. GINGER has combined protocol refinements (slashing query costs); a general computational model (including fractions and standard program constructs) with a compiler; and a massively parallel implementation that takes advantage of modern hardware. Together, these changes have brought us closer to a truly deployable system. Nevertheless, much work remains: efficiency depends on tailored protocols, the costs for the prover are still too high, and looping cannot yet be handled concisely.

## Acknowledgments

Detailed attention from Edmund L. Wong substantially clarified this paper. Yuval Ishai, Mike Lee, Bryan Parno, Mark Silberstein, Chung-chieh (Ken) Shan, Sara L. Su, Justin Thaler, Brent Waters, and the anonymous reviewers gave useful comments that improved this draft. The Texas Advanced Computing Center (TACC) at UT supplied computing resources. We thank Jane-Ellen Long, of USENIX, for her good nature and inexhaustible patience. The research was supported by AFOSR grant FA9550-10-1-0073 and by NSF grants 1055057 and 1040083.

We thank Alessandro Chiesa, Yuval Ishai, Nir Bitanksy, and Omer Paneth for their careful attention, and for noticing a significant error in a previous version of this paper.

Our code and experimental configurations are available at http://www.cs.utexas.edu/pepper

# References

- [1] CUDA (http://developer.nvidia.com/what-cuda).
- [2] Open MPI (http://www.open-mpi.org).
- [3] PAPI: Performance Application Programming Interface.
- [4] B. Applebaum, Y. Ishai, and E. Kushilevitz. From secrecy to soundness: efficient verification via secure computation. In *ICALP*, 2010.
- [5] S. Arora, C. Lund, R. Motwani, M. Sudan, and M. Szegedy. Proof verification and the hardness of approximation problems. *J. of the ACM*, 45(3):501–555, May 1998.

- [6] S. Arora and S. Safra. Probabilistic checking of proofs: a new characterization of NP. J. of the ACM, 45(1):70–122, Jan. 1998.
- [7] L. Babai, L. Fortnow, L. A. Levin, and M. Szegedy. Checking computations in polylogarithmic time. In STOC, 1991.
- [8] M. Bellare, D. Coppersmith, J. Håstad, M. Kiwi, and M. Sudan. Linearity testing in characteristic two. *IEEE Transactions on Information Theory*, 42(6):1781–1795, Nov. 1996.
- [9] M. Bellare, S. Goldwasser, C. Lund, and A. Russell. Efficient probabilistically checkable proofs and applications to approximations. In STOC, 1993.
- [10] M. Ben-Or, S. Goldwasser, J. Kilian, and A. Wigderson. Multi-prover interactive proofs: how to remove intractability assumptions. In STOC, 1988.
- [11] E. Ben-Sasson, A. Chiesa, D. Genkin, and E. Tromer. Fast reductions from RAMs to delegatable succinct constraint satisfaction problems. Feb. 2012. Cryptology eprint 071.
- [12] E. Ben-Sasson, A. Chiesa, D. Genkin, and E. Tromer. On the concrete-efficiency threshold of probabilistically-checkable proofs. ECCC, (045), Apr. 2012.
- [13] E. Ben-Sasson, O. Goldreich, P. Harsha, M. Sudan, and S. Vadhan. Robust PCPs of proximity, shorter PCPs and applications to coding. SIAM J. on Comp., 36(4):889–974, Dec. 2006.
- [14] E. Ben-Sasson and M. Sudan. Short PCPs with polylog query complexity. SIAM J. on Comp., 38(2):551–607, May 2008.
- [15] D. J. Bernstein. ChaCha, a variant of Salsa20. http://cr.yp.to/chacha.html.
- [16] M. Blum and S. Kannan. Designing programs that check their work. J. of the ACM, 42(1):269–291, 1995.
- [17] M. Blum, M. Luby, and R. Rubinfeld. Self-testing/correcting with applications to numerical problems. *J. of Comp. and Sys. Sciences*, 47(3):549–595, Dec. 1993.
- [18] D. Boneh and D. M. Freeman. Homomorphic signatures for polynomial functions. In EUROCRYPT, 2011.
- [19] D. Boneh, E. J. Goh, and K. Nissim. Evaluating 2-DNF formulas on ciphertexts. In TCC, 2005.
- [20] G. Brassard, D. Chaum, and C. Crépeau. Minimum disclosure proofs of knowledge. *J. of Comp. and Sys. Sciences*, 37(2):156–189, 1988.
- [21] K.-M. Chung, Y. Kalai, and S. Vadhan. Improved delegation of computation using fully homomorphic encryption. In *CRYPTO*, 2010.
- [22] G. Cormode, M. Mitzenmacher, and J. Thaler. Practical verified computation with streaming interactive proofs. In *ITCS*, 2012.
- [23] I. Dinur. The PCP theorem by gap amplification. J. of the ACM, 54(3), June 2007.
- [24] T. ElGamal. A public key cryptosystem and a signature scheme based on discrete logarithms. *IEEE Transactions on Information Theory*, 31:469–472, 1985.
- [25] R. Gennaro, C. Gentry, and B. Parno. Non-interactive verifiable computing: Outsourcing computation to untrusted workers. In *CRYPTO*, 2010.
- [26] R. Gennaro, C. Gentry, B. Parno, and M. Raykova. Quadratic span programs and succinct NIZKs without PCPs. Apr. 2012. Cryptology eprint 215.
- [27] R. Gennaro and D. Wichs. Fully homomorphic message authenticators. May 2012. Cryptology eprint 290.
- [28] C. Gentry. A fully homomorphic encryption scheme. PhD thesis, Stanford University, 2009.
- [29] C. Gentry, S. Halevi, and N. Smart. Homomorphic evaluation of the AES circuit. In CRYPTO, 2012.
- [30] D. Goldberg. What every computer scientist should know about floating-point arithmetic. ACM Computing Surveys, 23(1):5–48,

- Mar. 1991.
- [31] S. Goldwasser, Y. T. Kalai, and G. N. Rothblum. Delegating computation: Interactive proofs for muggles. In STOC, 2008.
- [32] S. Goldwasser, S. Micali, and C. Rackoff. The knowledge complexity of interactive proof systems. SIAM J. on Comp., 18(1):186–208, 1989.
- [33] J. Groth. Linear algebra with sub-linear zero-knowledge arguments. In CRYPTO, 2009.
- [34] Y. Huang, D. Evans, J. Katz, and L. Malka. Faster secure two-party computation using garbled circuits. In *USENIX* Security, 2011.
- [35] Y. Ishai, E. Kushilevitz, and R. Ostrovsky. Efficient arguments without short PCPs. In Conference on Computational Complexity (CCC), 2007.
- [36] K. Jang, S. Han, S. Han, S. Moon, and K. Park. SSLShader: Cheap SSL acceleration with commodity processors. In NSDI, 2011
- [37] J. Kilian. A note on efficient zero-knowledge proofs and arguments (extended abstract). In STOC, 1992.
- [38] J. Kilian. Improved efficient arguments (preliminary version). In CRYPTO, 1995.
- [39] H. Lipmaa. Progression-free sets and sublinear pairing-based non-interactive zero-knowledge arguments. In TCC, 2012.
- [40] D. Malkhi, N. Nisan, B. Pinkas, and Y. Sella. Fairplay—a secure two-party computation system. In USENIX Security, 2004.
- [41] A. J. Menezes, P. C. van Oorschot, and S. A. Vanstone. Handbook of applied cryptography. CRC Press, 2001.
- [42] R. C. Merkle. Digital signature based on a conventional encryption function. In *CRYPTO*, 1987.
- [43] S. Micali. Computationally sound proofs. SIAM J. on Comp., 30(4):1253-1298, 2000.
- [44] M. Naehrig, K. Lauter, and V. Vaikuntanathan. Can homomorphic encryption be practical? In ACM Workshop on Cloud Computing Security, 2011.
- [45] B. Parno, C. Gentry, J. Howell, and M. Raykova. Pinocchio: Nearly practical verifiable computation. In *IEEE Symposium on Security and Privacy*, May 2013. To appear.
- [46] A. Polishchuk and D. A. Spielman. Nearly-linear size holographic proofs. In STOC, 1994.
- [47] S. Setty, A. J. Blumberg, and M. Walfish. Toward practical and unconditional verification of remote computations. In *HotOS*, 2011.
- [48] S. Setty, R. McPherson, A. J. Blumberg, and M. Walfish. Making argument systems for outsourced computation practical (sometimes). In NDSS, 2012.
- [49] S. Setty, V. Vu, N. Panpalia, B. Braun, A. J. Blumberg, and M. Walfish. Taking proof-based verified computation a few steps closer to practicality. In *USENIX Security*, Aug. 2012.
- [50] H. Shacham and B. Waters. Compact proofs of retrievability. In Asiacrypt, Dec. 2008.
- [51] N. Smart and F. Vercauteren. Fully homomorphic SIMD operations. Aug. 2011. Cryptology eprint 133.
- $\begin{tabular}{ll} [52] & J. Thaler. Personal communication, June 2012. \end{tabular}$
- [53] J. Thaler, M. Roberts, M. Mitzenmacher, and H. Pfister. Verifiable computation with massively parallel interactive proofs. In *USENIX HotCloud Workshop*, June 2012.
- [54] C. Wang, K. Ren, J. Wang, and K. M. R. Urs. Harnessing the cloud for securely outsourcing large-scale systems of linear equations. In *Intl. Conf. on Dist. Computing Sys. (ICDCS)*, 2011.
- [55] D. A. Wheeler. SLOCCount.
- [56] A. C.-C. Yao. How to generate and exchange secrets. In FOCS, 1986

#### Commit+Multidecommit

The protocol assumes an additive homomorphic encryption scheme (Gen, Enc, Dec) over a finite field,  $\mathbb{F}$ .

#### **Commit phase**

Input: Prover holds a vector  $w \in \mathbb{F}^n$ , which defines a linear function  $\pi \colon \mathbb{F}^n \to \mathbb{F}$ , where  $\pi(q) = \langle w, q \rangle$ .

- 1. Verifier does the following:
  - Generates public and secret keys  $(pk, sk) \leftarrow \text{Gen}(1^k)$ , where k is a security parameter.
  - Generates vector  $r \in_R \mathbb{F}^n$  and encrypts r component-wise, so  $\mathsf{Enc}(pk,r) = (\mathsf{Enc}(pk,r_1), \ldots, \mathsf{Enc}(pk,r_n))$ .
  - Sends Enc(pk, r) and pk to the prover.
- 2. Using the homomorphism in the encryption scheme, the prover computes  $e \leftarrow \mathsf{Enc}(pk, \pi(r))$  without learning r. The prover sends e to the verifier.
- 3. The verifier computes  $s \leftarrow \mathsf{Dec}(sk, e)$ , retaining s and r.

#### **Decommit phase**

Input: the verifier holds  $q_1, \ldots, q_{\mu} \in \mathbb{F}^n$  and wants to obtain  $\pi(q_1), \ldots, \pi(q_{\mu})$ .

- 4. The verifier picks  $\mu$  secrets  $\alpha_1, \ldots, \alpha_\mu \in_R \mathbb{F}$  and sends to the prover  $(q_1, \ldots, q_\mu, t)$ , where  $t = r + \alpha_1 q_1 + \cdots + \alpha_\mu q_\mu \in \mathbb{F}^n$ .
- 5. The prover returns  $(a_1, a_2, \dots, a_\mu, b)$ , where  $a_i, b \in \mathbb{F}$ . If the prover behaved, then  $a_i = \pi(q_i)$  for all  $i \in [\mu]$ , and  $b = \pi(t)$ .
- 6. The verifier checks:  $b \stackrel{?}{=} s + \alpha_1 a_1 + \dots + \alpha_\mu a_\mu$ . If so, it outputs  $(a_1, a_2, \dots, a_\mu)$ . If not, it rejects, outputting  $\perp$ .

Figure 12—The commitment protocol of PEPPER [48], which generalizes a protocol of Ishai et al. [35].  $q_1, \ldots, q_{\mu}$  are the PCP queries, and n is the size of the protocol in the protocol is written in terms of an additive homomorphic encryption scheme, but as stated elsewhere [35, 48], the protocol can be modified to work with a multiplicative homomorphic scheme, such as ElGamal [24].

#### A Protocol refinements in GINGER

This section describes the base protocols (A.1), states and analyzes GINGER's modifications (A.2), and describes how GINGER compresses queries to save network costs (A.3). For completeness, we also show that the version of GINGER in which we use a pseudorandom function to produce the "random" bits for PCP queries is sound (A.4).

#### A.1 Base protocols

GINGER uses a linear commitment protocol from PEPPER [48]; this protocol is depicted in Figure 12. As described in Section 2.3, PEPPER composes this protocol and a linear PCP; that PCP is depicted in Figure 13. The purpose of  $\{\gamma_0, \gamma_1, \gamma_2\}$  in this figure is to make a maliciously constructed oracle unlikely to pass the circuit test; to generate the  $\{\gamma_i\}$ , V multiplies each constraint by a random value and collects like terms, a process described in [5, 13, 35, 48]. The completeness and soundness of this PCP are explained in those sources, and our notation is borrowed from [48]. Here we just assert that the soundness error of this PCP is  $\epsilon = (7/9)^{\rho}$ ; that is, if the proof  $\pi$  is incorrect, the verifier detects that fact with probability greater than  $1 - \epsilon$ . To make  $\epsilon \approx 10^{-6}$ , PEPPER requires  $\rho = 55$ .

#### A.2 GINGER'S PCP modifications

GINGER retains the (P, V) argument system of PEP-PER [48] but uses a modified PCP protocol (depicted in

Figure 14) that makes the following changes to the base PCP protocol (Figure 13):

- Recycle queries [9].
- Amplify linearity queries and tests.
- Make fewer PCP runs.

We analyze the soundness of these changes below. Although this analysis is not a theoretical contribution (it is an application of well-known techniques), we include it below for two reasons. The first is completeness. The second is that the choice of parameters (e.g., the number of repetitions of each kind of test) requires care, so it is worthwhile to "show our work."

**Lemma A.1** (Soundness of GINGER.). The soundness error of GINGER is upper-bounded by

$$\epsilon_G = \kappa^{\rho} + 2 \cdot \mu \cdot (2\sqrt[3]{9/2} + 1) \cdot \sqrt[3]{\frac{1}{|\mathbb{F}|} + \epsilon_S},$$

where  $\kappa$  will be constrained below,  $\mu$  is the number of PCP queries, and  $\epsilon_S$  is the error from semantic security.

*Proof.* We begin by bounding the soundness error of GINGER's PCP protocol (Figure 14). To do so, we use the linearity testing results of Bellare et al. [8, 9] and the terminology of [8]. Define  $\operatorname{Dist}(f,g)$  to be the fraction of inputs on which f and g disagree. Define  $\operatorname{Dist}(f)$  to be the fraction of inputs on which f disagrees with its "closest linear function" [8]. Define  $\operatorname{Rej}(f)$  to be the probability, over uniformly random choices of f and f from the domain of f, that  $f(f) + f(f) \neq f(f) + f(f) \neq f(f)$  is the prob-

<sup>&</sup>lt;sup>5</sup>Like PEPPER, GINGER verifies in batches (§2.3), which changes the protocols a bit; see [48, Appendix C] for details.

# The linear PCP from [5]

#### Loop $\rho$ times:

- Generate linearity queries: Select  $q_1, q_2 \in_R \mathbb{F}^s$  and  $q_4, q_5 \in_R \mathbb{F}^{s^2}$ . Take  $q_3 \leftarrow q_1 + q_2$  and  $q_6 \leftarrow q_4 + q_5$ .
- Generate quadratic correction queries: Select  $q_7, q_8 \in_{\mathbb{R}} \mathbb{F}^s$  and  $q_{10} \in_{\mathbb{R}} \mathbb{F}^{s^2}$ . Take  $q_9 \leftarrow (q_7 \otimes q_8 + q_{10})$ .
- Generate circuit queries: Select  $q_{12} \in_R \mathbb{F}^s$  and  $q_{14} \in_R \mathbb{F}^{s^2}$ . Take  $q_{11} \leftarrow \gamma_1 + q_{12}$  and  $q_{13} \leftarrow \gamma_2 + q_{14}$ .
- Issue queries. Send  $q_1, \ldots, q_{14}$  to oracle  $\pi$ , getting back  $\pi(q_1), \ldots, \pi(q_{14})$ .
- Linearity tests: Check that  $\pi(q_1) + \pi(q_2) = \pi(q_3)$  and that  $\pi(q_4) + \pi(q_5) = \pi(q_6)$ . If not, reject.
- Quadratic correction test: Check that  $\pi(q_7) \cdot \pi(q_8) = \pi(q_9) \pi(q_{10})$ . If not, reject.
- Circuit test: Check that  $(\pi(q_{11})-\pi(q_{12}))+(\pi(q_{13})-\pi(q_{14}))=-\gamma_0.$  If not, reject.

#### If V makes it here, accept.

Figure 13—The linear PCP that PEPPER uses. It is from [5]. The notation  $x \otimes y$  refers to the outer product of two vectors x and y (meaning the vector or matrix consisting of all pairs of components from the two vectors). The values  $\{\gamma_0, \gamma_1, \gamma_2\}$  are described briefly in the text.

ability that f fails the BLR linearity test [17]. As stated by Bellare et al. [8]:

- If  $\mathsf{Dist}(f) = \delta$ , then  $\mathsf{Rej}(f) \ge 3\delta 6\delta^2$ .
- If  $\operatorname{Dist}(f) \geq \frac{1}{4}$ , then  $\operatorname{Rej}(f) \geq \frac{2}{9}$ .

**Claim A.2.** For all  $\delta \in \{\delta \mid 3\delta - 6\delta^2 < \frac{2}{9} \text{ and } 0 \le \delta \le \frac{1}{4}\}$ , if Rej $(f) \le 3\delta - 6\delta^2$ , then Dist $(f) \le \delta$ .

*Proof.* This follows directly from Bellare et al. [8]. Fix  $\delta$ . Assume to the contrary that  $\mathsf{Dist}(f) > \delta$ . Case I:  $\mathsf{Dist}(f) < \frac{1}{4}$ . Then  $\mathsf{Rej}(f) \geq 3 \cdot \mathsf{Dist}(f) - 6 \cdot (\mathsf{Dist}(f))^2 > 3\delta - 6\delta^2$ . Case II:  $\mathsf{Dist}(f) \geq \frac{1}{4}$ . Then  $\mathsf{Rej}(f) \geq \frac{2}{9} > 3\delta - 6\delta^2$ . Thus, both cases lead to  $\mathsf{Rej}(f) > 3\delta - 6\delta^2$ , which contradicts the given.  $\square$ 

We say that f is  $\delta$ -close to linear, if  $\mathsf{Dist}(f) \leq \delta$ . Let  $\delta^*$  be the lesser root of  $3\delta - 6\delta^2 = 2/9$ .

**Corollary A.3.** Let *E* be the event that *f* passes the BLR test. For  $0 < \delta < \delta^*$ , if  $\Pr\{E\} > 1 - 3\delta + 6\delta^2$ , then *f* is  $\delta$ -close to linear.

**Corollary A.4.** Let T refer to a test that performs  $\rho_{\text{lin}}$  independent BLR linearity tests. For  $\delta < \delta^*$ , if  $\Pr\{f \text{ passes } T\} > (1 - 3\delta + 6\delta^2)^{\rho_{\text{lin}}}$ , then f is  $\delta$ -close to linear.

Having considered the soundness error of linearity testing, we now consider the soundness error of the PCP.

#### GINGER'S PCP protocol

#### Loop $\rho$ times:

- Generate linearity queries: select  $q_4, q_5 \in_R \mathbb{F}^s$  and  $q_7, q_8 \in_R \mathbb{F}^s^2$ . Take  $q_6 \leftarrow q_4 + q_5$  and  $q_9 \leftarrow q_7 + q_8$ . Perform  $\rho_{\text{lin}} 1$  more iterations of this step.
- Generate quadratic correction queries, by reusing randomness of linearity queries: Take  $q_1 \leftarrow (q_4 \otimes q_5 + q_7)$ .
- Generate circuit queries, again reusing randomness of linearity queries: Take  $q_2 \leftarrow \gamma_1 + q_4$ . Take  $q_3 \leftarrow \gamma_2 + q_8$ .
- Issue queries. Send  $(q_1, \ldots, q_{3+6\rho_{\text{lin}}})$  to oracle  $\pi$ , getting back  $\pi(q_1), \ldots, \pi(q_{3+6\rho_{\text{lin}}})$ .
- Linearity tests: Check that  $\pi(q_4)+\pi(q_5)=\pi(q_6)$  and  $\pi(q_7)+\pi(q_8)=\pi(q_9)$ , and likewise for the other  $\rho_{\rm lin}-1$  iterations. If not, reject
- Quadratic correction test: Check that  $\pi(q_4) \cdot \pi(q_5) = \pi(q_1) \pi(q_7)$ . If not, reject.
- Circuit test: Check that  $(\pi(q_2) \pi(q_4)) + (\pi(q_3) \pi(q_8)) = -\gamma_0$ . If so, accept.

If V makes it here, accept.

Figure 14—GINGER'S PCP protocol, which refines PEPPER'S protocol (Figure 13). This protocol recycles queries [9] and amplifies linearity testing.

Claim A.5. Choose  $0 < \delta < \delta^*$ . Choose  $\kappa > \max\{(1 - 3\delta + 6\delta^2)^{\rho_{\text{lin}}}, 4\delta + 2/|\mathbb{F}|\}$ . If a purported proof oracle  $\pi$  for constraints  $\mathcal C$  passes one iteration of the tests in Figure 14 with probability  $\geq \kappa$ , then  $\mathcal C$  is satisfiable.

*Proof.* (Sketch.) From Corollary A.4 and the given,  $\pi$  is  $\delta$ -close to linear. We can now apply the proof flow that establishes the soundness of linear PCPs, as in [5]. (A self-contained example is in Appendix D of [48].) Specifically, since  $\pi$  is  $\delta$ -close to linear and the probability of passing the quadratic correction test is greater than  $4\delta + 2/|\mathbb{F}|$ , then  $\pi$ 's closest linear function is of the right form. Since  $\pi$ 's closest linear function is of the right form and since since  $\pi$ 's probability of passing the circuit test is greater than  $4\delta + 1/|\mathbb{F}|$ , then  $\mathcal C$  is satisfiable.

We are able to recycle queries within a PCP run because, as Bellare et al. [9] observe, the preceding analysis does not require that the quadratic correction and circuit tests are independent of the linearity tests.

**Claim A.6.** The soundness of the PCP in Figure 14 is at least  $1 - \kappa^{\rho}$ .

*Proof.* Assume  $\mathcal C$  is not satisfiable. By Claim A.5, the probability that any  $\pi$  passes one iteration is less than  $\kappa$ . This implies that for all  $\pi$ , the probability of passing  $\rho$  iterations is less than  $\kappa^{\rho}$ .

To complete the proof of the lemma, we consider the soundness error of the PCP and the soundness error of the commitment protocol. The analysis is very similar to

that of [35, 48]. Lemma B.2 in [48] implies that, in a run of the commitment protocol with  $\mu$  queries, the GINGER verifier can regard all answers as being given by a fixed oracle,  $\pi$ , except with probability  $\epsilon_C = \mu \cdot 2 \cdot (2\sqrt[3]{9/2} + 1) \cdot \sqrt[3]{\epsilon_B}$ , where  $\epsilon_B$  is  $1/|\mathbb{F}| + \epsilon_S$ .

Claim A.6 implies that if the constraints in question  $(\mathcal{C})$  are not satisfiable, then the GINGER verifier passes the PCP checks on  $\pi$  (the fixed function implied by Lemma B.2 in [48]) with probability upper-bounded by  $\kappa^{\rho}$ . Thus, the total soundness error is upper-bounded by  $\epsilon_{G}$ , as claimed.

We now compute GINGER's soundness for suitable parameter choices. For a given target soundness error, the total number of queries  $\rho \cdot (3+6\rho_{\text{lin}})$  is roughly constant (this is an empirical claim, not a mathematical one), even as  $\rho_{\text{lin}}$  and  $\rho$  vary. Our approach is to use our cost model (Figure 2) to choose a value of  $\delta$  that (through its influence on  $\rho_{\text{lin}}$  and  $\rho$ ) results in the lowest break-even batch sizes. We obtain low values of  $\rho$  and high values of  $\rho_{\text{lin}}$ ; the reason is that linearity queries are much less expensive for the verifier than the other PCP queries (as noted in Section 3), so the optimization favors them.

In more detail, our target upper bound on soundness error is  $10^{-6}$ , and we take  $|\mathbb{F}|=2^{128}$ . The cost model leads us to  $\delta=0.041$ , which yields  $\rho_{\text{lin}}=15$ , and hence  $\kappa=0.166$  suffices. For our target soundness,  $\rho=8$  suffices, and we get  $\kappa^{\rho}<5.8\cdot 10^{-7}$  and  $\mu=744$ . (Note that although there are hundreds of PCP queries, the high-order cost comes from the encrypted query; see Section 3 and (shown in Appendix E).) Following [48], we neglect  $\epsilon_S$ . Applying Lemma A.1, we get  $\epsilon_G<(5.8\cdot 10^{-7}+9.2\cdot 10^{-10})\approx 5.8\cdot 10^{-7}$ .

# A.3 Compressing queries

As stated in Section 3, our protocol compresses queries to save network costs. Specifically, *V* sends to *P* a short seed that is used as a key to a pseudorandom generator to generate shared pseudorandomness, and then both parties derive the PCP queries (Figure 14). Intuitively, the fact that the key to generate the randomness is shared is reasonable, since the key is revealed *after* the prover has been bound to a function.

This section establishes the soundness of this protocol in the random oracle model. Our starting point is the idealized version of the protocol that is presented in Sections A.1 and A.2. We call this protocol GINGER-PURE and give it below, after establishing some preliminaries.

We can think of the PCP queries (Figure 14) as being generated by randomness together with an efficient function *G* that "structures the randomness" to produce

the material for the PCP queries and checks. Specifically, let M be the number of random field elements that are required by GINGER's PCP protocol, let  $\mu = 3 + 6\rho_{\text{lin}}$  be the number of PCP queries, and let N be the number of field elements in  $\{\gamma_0, \gamma_1, \gamma_2, q_1, \ldots, q_\mu\}$  (from Figure 14). Then  $G: \mathbb{F}^M \to \mathbb{F}^N$  takes as input M field elements  $h_1, \ldots, h_M$  (which are random "coin flips") and returns the PCP query and checking material (the  $q_i$  and  $\gamma_i$ ). As notation, let  $G_i(h_1, \ldots, h_M)$  be the ith query  $(q_i)$ .

**Definition** A.7 (GINGER-PURE protocol). Let  $h: \{0,1\}^{\log M} \to \{0,1\}^{\log |\mathbb{F}|}$  be a random function (this models the "coin flips"). Then the GINGER-PURE protocol is as follows:

- V and P have the same input as, and run steps 1–3 of, Commit+Multidecommit (Figure 12).
- V generates random field elements  $h_1, \ldots, h_M$  as  $h(1), \ldots, h(M)$ . Using these values as input to G (which captures the logic in the first part of Figure 14), V derives  $\{q_1, \ldots, q_u\}$  and the  $\{\gamma_i\}$ .
- V and P follow steps 4–6 of Commit+Multidecommit.
- If V makes it to here, it uses  $(a_1, \ldots, a_{\mu})$  from Commit+Multidecommit as inputs to the PCP checks (second part of Figure 14).

The rest of this section focuses on the soundness of our implemented protocol, defined immediately below.<sup>7</sup>

**Definition** A.8 (GINGER-IMPL protocol). Let  $H: \{0,1\}^{\log |\mathbb{F}|} \to \{0,1\}^{M \cdot \log |\mathbb{F}|}$  be a hash function (this generates M field elements, from a seed). GINGER-IMPL proceeds as follows:

- *V* and *P* have the same input as, and run steps 1–3 of, Commit+Multidecommit (Figure 12).
- V randomly chooses a seed k and breaks H(k) into M values,  $H(k)_1, \ldots, H(k)_M$ . Using G (which captures the logic in the first part of Figure 14), V derives  $\{q_1, \ldots, q_{\mu}\}$  and the  $\{\gamma_i\}$ .
- V picks  $\mu$  secrets  $\alpha_1, \ldots, \alpha_{\mu} \in_R \mathbb{F}$  and computes the consistency query  $t = r + \sum_{i=1}^{\mu} \alpha_i q_i \in \mathbb{F}^n$ . V sends to the prover the seed k and the consistency query t.
- P uses k to obtain  $H(k)_1, \ldots, H(k)_M$  and then derives the PCP queries via G. P responds to the queries, returning  $(a_1, \ldots, a_\mu, b)$  as in step 5 in Commit+Multidecommit.
- V follows step 6 of Commit+Multidecommit.

<sup>&</sup>lt;sup>6</sup>We run the commitment protocol twice, for functions  $\pi^{(1)}$  and  $\pi^{(2)}$ , but the number of queries presented to each is, say,  $\mu/2$ . So a union bound on the commitment error of each oracle again yields  $\epsilon_C$ .

<sup>&</sup>lt;sup>7</sup>Our implemented protocol actually differs slightly from GINGER-IMPL: in the encryption step and consistency query construction, the protocol uses pseudorandomness (with a seed different from the revealed one) in place of randomness. However, this use of pseudorandomness is standard, so we ignore it.

• If V makes it to here, it uses  $(a_1, \ldots, a_{\mu})$  as inputs to the PCP checks (second part of Figure 14).

Below, we will argue the soundness, in turn, of GIN-GER-RAW (GINGER-PURE modified to send the random choices themselves, instead of the queries, from V to P) and the idealized variant GINGER-RO (in which V sends a short key, and we work in the random oracle model). GINGER-IMPL is then an instantiation of GINGER-RO.

#### Soundness of GINGER-RAW

**Definition A.9** (GINGER-RAW protocol). The GINGER-RAW protocol is the same as GINGER-PURE, except that steps 4 and 5 in Figure 12 are different. V derives  $q_1, \ldots, q_{\mu}$  just as before, and obtains t just as before, except now V sends  $(h_1, \ldots, h_M, t)$  to P, versus sending  $(q_1, \ldots, q_{\mu}, t)$ . P uses the  $h_i$  to derive the  $q_i$  (via G), and then responds to the queries.

We will show that GINGER-RAW is an argument system.

**Definition A.10 (CFMD-raw).** This is the same as the CFMD (commitment to function with multiple decommitments) in Definition B.1 in PEPPER [48], except that  $\mathcal{E}$  generates  $h_1, \ldots, h_M$ , not Q. There is also a query generation function  $G^{(q)}: \mathbb{F}^M \to \mathbb{F}^{n \times \mu}$  where  $G^{(q)}(h_1, \ldots, h_M) = (q_1, \ldots, q_{\mu}) \stackrel{\text{def}}{=} Q$ . The other change is that in the setup of the  $\epsilon_B$ -binding property, the environment produces two M-tuples  $(h_1, \ldots, h_M)$  and  $(\hat{h}_1, \ldots, \hat{h}_M)$  that generate two queries Q and  $\hat{Q}$  (rather than R sending Q and  $\hat{Q}$ ).

We can instantiate the above definition with Commit+Multidecommit-raw, which modifies Commit+Multidecommit as follows: V's input in the decommit phase is an M-tuple  $(h_1, \ldots, h_M) \in \mathbb{F}^M$ ; in step 4, V sends this M-tuple and the consistency query t; and in step 5, P uses these values to derive the  $\{q_i\}$ , which it responds to as usual.

**Lemma A.11.** Commit+Multidecommit-raw is a CFMD-raw protocol with  $\epsilon_B = 1/|\mathbb{F}| + \epsilon_S$ , where  $\epsilon_S$  comes from the semantic security of the homomorphic encryption scheme.

The proof is nearly the same as the proof of Lemma B.1 in [48], and is omitted.

**Claim A.12.** GINGER-RAW is an argument system with soundness error upper-bounded by  $\epsilon_G$ .

*Proof.* (Sketch.) Commit+Multidecommit-raw works with  $G^{(q)}$ , which is the the "query part" of the output of G. The binding property of Commit+Multidecommit-raw implies that, after commitment, the prover is bound to a function,  $\tilde{f}_{\nu}(\cdot)$ , from queries to outputs. (The proof is nearly identical to the proof of Lemma B.2 in [48], replacing CFMD

with CFMD-raw.) Moreover, we have not altered the PCP from Figure 14. Thus, we can rerun Lemma A.1, applying it to GINGER-RAW instead of GINGER-PURE.

Soundness of GINGER-RO

**Definition A.13** (GINGER-RO protocol). GINGER-RO is nearly the same as GINGER-IMPL. The differences are twofold. First, GINGER-RO includes a random oracle  $\mathcal{R}$ , and after the commit phase V chooses a key k uniformly at random from  $\{0,1\}^{\log |\mathbb{F}|}$ . Second, where GINGER-IMPL uses  $H(k)_1,\ldots,H(k)_M$ , GINGER-RO uses values  $h_1,\ldots,h_M$  that are generated by the random oracle, as the expansion of  $\mathcal{R}(k)$ .

We can define a protocol very similar to CFMD-raw and Commit+Multidecommit-raw to obtain versions of Lemma A.11 and Claim A.12. The claim would need to add some soundness error to bound the probability that the prover guesses k.

GINGER-IMPL is then an instantiation of GINGER-RO. Specifically, we implement the random oracle using a stream cipher as a pseudorandom generator. We note that this kind of query compression (and security proofs in the random oracle model) have been proposed before [50].

#### A.4 Pseudorandomness in GINGER

Although we cannot prove that the compression technique described above is sound in the standard model, we can validate the more standard use of pseudorandom functions to generate the verifier's randomness. In the remainder of this section, we carry out that analysis.

**Definition A.14** (GINGER-PRF-RAW protocol). The verifier chooses seed k, inducing PRF  $H_k$ :  $\{0,1\}^{\log M} \to \{0,1\}^{\log |\mathbb{F}|}$ . GINGER-PRF-RAW is as follows; it modifies GINGER-RAW by replacing randomness with pseudorandomness.

- *V* and *P* have the same input as, and run steps 1–3 of, Commit+Multidecommit (Figure 12).
- V computes  $H_k(1), \ldots, H_k(M)$ . Using these values as input to G, V derives  $\{q_1, \ldots, q_u\}$  and the  $\{\gamma_i\}$ .
- V sends  $(H_k(1), \ldots, H_k(M), t)$  to P, where t is computed as before.
- V and P follow steps 5 and 6 of Commit+Multidecommit, and V uses  $(a_1, \ldots, a_{\mu})$  as inputs to the PCP checks (second part of Figure 14).

**Claim A.15.** If *H* is a PRF, then GINGER-PRF-RAW is an argument protocol with soundness error upper-bounded by  $\epsilon_G + \epsilon_P$ .

<sup>&</sup>lt;sup>8</sup>We are being loose here, as  $\epsilon_P$  should be a negligible function of the problem size.

*Proof.* Completeness is satisfied because an honest prover passes all tests. For soundness, consider a set of constraints, C, that are not satisfiable. Now, consider any malicious prover  $P^*$ ; by using  $P^*$  to construct a distinguisher D for PRF H, we will bound  $P^*$ 's probability of making V accept C.

 $\mathcal{D}$  has oracle access to  $\mathcal{O}$ :  $\{0,1\}^{\log M} \to \{0,1\}^{\log |\mathbb{F}|}$ , which is either  $h(\cdot)$  or  $H_k(\cdot)$ , for randomly chosen k.  $\mathcal{D}$  will run a verifier V. It will use the logic of the GINGER-RAW and GINGER-PRF-RAW verifiers, which are identical except for their use of randomness; whenever this verifier V would ask for  $h_i$ ,  $\mathcal{D}$  requests  $\mathcal{O}(i)$ .

 $\mathcal{D}$  works as follows: it runs V and  $P^*$  in the commit phase. Then it runs V and  $P^*$  in the decommit phase, applies V's PCP checks to the responses, and if V would accept, end-to-end,  $\mathcal{D}$  outputs 1. Otherwise,  $\mathcal{D}$  outputs 0.

We now analyze  $\mathcal{D}$  under  $\mathcal{O}(\cdot)$ , denoting this  $\mathcal{D}^{\mathcal{O}(\cdot)}$ . If  $\mathcal{O}(\cdot)$  is a random function, then  $P^*$ 's view is exactly as in GINGER-RAW. So  $\Pr\{\mathcal{D}^{h(\cdot)} = 1\} = \Pr\{\text{GINGER-RAW } V \text{ accepts}\} < \epsilon_G$ , by Claim A.12.

However, if  $\mathcal{O}(\cdot)$  is a PRF, then the view of  $P^*$  is exactly as in GINGER-PRF-RAW, since  $P^*$  gets queries constructed from  $H_k(1), \ldots, H_k(M)$ , for random k. Thus,  $\Pr\{\mathcal{D}^{H_k(\cdot)} = 1\} = \Pr\{\text{GINGER-PRF-RAW } V \text{ accepts}\}$ . Since  $H_k(\cdot)$  is a PRF,

$$\left| \Pr \left\{ \mathcal{D}^{H_k(\cdot)} = 1 \right\} - \Pr \left\{ \mathcal{D}^{h(\cdot)} = 1 \right\} \right| < \epsilon_P,$$

and hence  $\Pr_k\{\text{GINGER-PRF-RAW }V\text{ accepts}\}<\epsilon_G+\epsilon_P.$ 

# B Signed integers, floating-point rationals

In this appendix and the two ahead, we describe how GINGER applies to general-purpose computations. This appendix describes GINGER's representation of signed integers and its representation of primitive floating-point quantities (this treatment expands on Section 4.1). The next appendix details the case study (from Section 4.2) of an inequality test and a conditional branch. Appendix D describes other program constructs.

Our goal in these appendices is to show how to map computations to equivalent constraints over finite fields (according to the definition of equivalent given in Section 2.1). To do so, we follow the framework from Section 4. Recall that the three steps in that framework are: (C1) Bound the computation  $\Psi$ , which starts out over some domain D (such as  $\mathbb{Z}$  or  $\mathbb{Q}$ ), to ensure that  $\Psi$  stays within some set  $U \subset D$ ; (C2) Establish a map between U and a finite field  $\mathbb{F}$  such that computing  $\Psi$  in  $\mathbb{F}$  is equivalent to computing  $\Psi$  in U. (C3) Transform the finite field version of the computation into constraints.

# **B.1** Signed integers

To illustrate step C1, consider  $m \times m$  matrix multiplication over signed integers, with inputs of N bits (where

the top bit is the sign): the computation does not "leave"  $U = [-m \cdot 2^{2N-1}, m \cdot 2^{2N-1})$ , where  $U \subset \mathbb{Z}$ .

For step C2, we take  $\mathbb{F} = \mathbb{Z}/p$  and define  $\theta$  between U and  $\mathbb{Z}/p$  as follows:

$$\theta \colon U \to \mathbb{Z}/p$$
$$u \mapsto u \bmod p.$$

Note that:

- (1) If U is an interval [a,b] and  $|\mathbb{Z}/p|>|U|$ , then  $\theta$  is 1-to-1.
- (2) If  $x_1, x_2 \in U$  and  $x_1 + x_2 \in U$ , then  $\theta(x_1) + \theta(x_2) = \theta(x_1 + x_2)$ .
- (3) If  $x_1, x_2 \in U$  and  $x_1x_2 \in U$ , then  $\theta(x_1)\theta(x_2) = \theta(x_1x_2)$ .

To argue property (1), take  $x \mod p = y \mod p$ , which means  $x = y + p \cdot k$ , for  $k \in \mathbb{Z}$ . If  $x \neq y$  (so  $\theta$  is not 1-to-1), then  $|y - x| \geq p$ , which implies that there must be at least p + 1 elements in U, since U is an interval that includes x and y. But  $|U| < |\mathbb{Z}/p| = p$ , a contradiction. Properties (2) and (3) follow because  $\theta$  is a restriction of the usual reduction map, so it preserves addition and multiplication.

Thus, computation in  $\mathbb{Z}/p$  is isomorphic to computation in U: the constraint representation uses only field operations to represent computations (see Section 2.1), and for the purposes of field operations,  $\mathbb{Z}/p$  acts like U.

#### **B.2** Floating-point rational numbers

Step C1

To illustrate this step, we again consider  $m \times m$  matrix multiplication and this time require the input entries to be in the set  $T = \{a/b : |a| \le 2^{N_a}, b \in \{1, 2, 2^2, 2^3, \dots, 2^{N_b}\}\}$ . To bound the computation to a set U, we use the claim below.

**Claim B.1.** For the computation of matrix multiplication, with input entries restricted to T, the computation of matrix multiplication is restricted to  $U = \{a/b : |a| < 2^{N'_a}, b \in \{1, 2, 2^2, 2^3, \dots, 2^{2N_b}\}\}$ , for  $N'_a = 2N_a + 2N_b + \log_2 m$ .

*Proof.* Consider an entry in the output; it is of the form  $\sum_{k=1}^{m} A_{ik} B_{kj}$ , where each  $A_{ik} B_{kj}$  is contained in  $S = \{a/b \colon |a| < 2^{2N_a}, b \in \{1, 2, 2^2, 2^3, \dots, 2^{2N_b}\}\}$ . Thus, we can write each output entry as  $\sum_{k=1}^{m} a_k/b_k$ , the sum of m numbers from the set S. Writing each  $b_k$  as  $2^{e_k}$ , and letting  $e^* = \max_k e_k$ , we can write the sum as

$$\frac{\sum_k a_k 2^{e^*-e_k}}{2^{e^*}}.$$

The denominator of this sum is contained in  $\{1, 2, 2^2, 2^3, \dots, 2^{2N_b}\}$ . The absolute value of each summand in the numerator,  $a_k 2^{e^*-e_k}$ , is no larger than

 $2^{2N_a+2N_b}$ , and there are m summands, so the absolute value of the numerator is no larger than  $m \cdot 2^{2N_a+2N_b} = 2^{2N_a+2N_b+\log_2 m}$ . A fortiori, the intermediate sums are contained in U (they have fewer than m terms).

#### Step C2

We must identify a field  $\mathbb{F}$  where the computation can be mapped; that is, we need a field that behaves something like  $\mathbb{Q}$ . For this purpose, we take  $\mathbb{F} = \operatorname{Frac}(\mathbb{Z}/p)$ , the quotient field of  $\mathbb{Z}/p$ , which we denote  $\mathbb{Q}/p$ .

This paragraph reviews the definition and properties of  $\mathbb{Q}/p$  because we will need these details later. As a quotient field,  $\mathbb{Q}/p$  is the set of *equivalence classes* on the set  $\mathbb{Z}/p \times (\mathbb{Z}/p \setminus \{0\})$ , under the equivalence relation  $\sim$ , where  $(a,b) \sim (c,d)$  if  $ad = bc \mod p$ ; the field operations are  $(a,b) + (c,d) = (ad + bc \mod p, bd \mod p)$  and  $(a,b) \cdot (c,d) = (ac \mod p,bd \mod p)$ , where a pair (x,y) represents its equivalence class. Note that although elements of  $\mathbb{Q}/p$  are *represented* as having two components, each of which seems able to take p or p-1 values, the cardinality of  $\mathbb{Q}/p$  is only p. In fact,  $\mathbb{Q}/p$  is isomorphic to  $\mathbb{Z}/p$ , via the map  $f((a,b)) = a \cdot b^{-1}$ .

We must now define a map from U to  $\mathbb{Q}/p$ ; in doing so, we will take U to be an arbitrary subset of  $\mathbb{Q}$ :

$$\begin{split} \theta \colon U &\to \mathbb{Q}/p \\ \frac{a}{b} &\mapsto (a \bmod p, b \bmod p). \end{split}$$

Note that  $\theta$  is well-defined. (This fact is standard, but for completeness, we briefly argue it. Take  $q_1 = \frac{a_1}{b_1}$ ,  $q_2 = \frac{a_1x}{b_1x}$ . Then  $\theta(q_1) = (a_1 \bmod p, b_1 \bmod p)$  and  $\theta(q_2) = (a_1x \bmod p, b_1x \bmod p)$ . But we have  $(a_1 \bmod p)(b_1x \bmod p) \equiv (b_1 \bmod p)(a_1x \bmod p) \pmod p$ , so  $\theta(q_1) \sim \theta(q_2)$ .)

As mentioned above,  $\mathbb{Q}/p$  does not have as much "room" as one might guess. To make  $\theta$  1-to-1, we must choose p carefully. The lemma below says how to do so, but we need a definition first. Define the s-value of a finite set  $U \subset \mathbb{Q}$  as follows. Write the ith element  $q_i$  of U as  $a_i/b_i$  where  $a_i, b_i \in \mathbb{Z}$ ,  $b_i > 0$ , and  $a_i$  and  $b_i$  are co-prime. Then the s-value of U, written s(U), is  $s(U) = \max_{i,j} (|a_i| \cdot b_j)$ .

**Lemma B.2.** For any  $U \subset \mathbb{Q}$ , if  $p > 2 \cdot s(U)$ , then  $\theta$  is 1-to-1.

*Proof.* Take  $q_1, q_2 \in U$ , where  $\theta(q_1) \sim \theta(q_2)$ . We need to show that  $q_1 = q_2$ . Write  $q_1 = a_1/b_1$  and  $q_2 = a_2/b_2$  in reduced form (that is,  $a_i$  and  $b_i$  are co-prime). Note that by definition of s-value and choice of p, p is greater than each of  $a_1, b_1, a_2, b_2$ , so we can write  $\theta(q_1)$  as  $(a_1, b_1)$  and  $\theta(q_2)$  as  $(a_2, b_2)$ . Since  $\theta(q_1) \sim \theta(q_2)$ , we have

 $a_1b_2 \equiv a_2b_1 \pmod{p}$ . But then if  $a_1b_2 \neq a_2b_1$  (as would be implied by  $q_1 \neq q_2$ ) we would have:

$$p \le |a_1b_2 - a_2b_1|$$
  
 $\le |a_1b_2| + |a_2b_1|$   
 $\le 2 \cdot s(U),$ 

making  $p \leq 2 \cdot s(U)$ , a contradiction.

*Representing computations over*  $\mathbb{Q}/p$  *faithfully.* Note that:

- (1) If  $q_1, q_2 \in U$  and  $q_1 + q_2 \in U$ , then  $\theta(q_1) + \theta(q_2) \sim \theta(q_1 + q_2)$ .
- (2) If  $q_1, q_2 \in U$  and  $q_1q_2 \in U$ , then  $\theta(q_1)\theta(q_2) \sim \theta(q_1q_2)$ .

These properties can be verified by inspection. Since  $\theta$  preserves addition and multiplication, and since  $\theta$  is 1-to-1 by choice of p, the computation in  $\mathbb{Q}/p$  is isomorphic to the computation in  $\mathbb{Q}$ .

*Examples.* If U is defined as in Claim B.1, then the s-value is upper-bounded by

$$m \cdot 2^{2(N_a+N_b)} \cdot 2^{2N_b} = m \cdot 2^{2N_a+4N_b}$$

Applying Lemma B.2, if we take  $p > 2m \cdot 2^{2N_a + 4N_b}$ , then computation over  $\mathbb{Q}/p$  is isomorphic to computation over U, as claimed in Section 4.1. As another example, consider numbers of the form  $a \cdot 2^{-q}$ , where  $|a| < 2^{N_a}$  and  $|q| \leq N_q$ . Then the smallest positive number is  $1/2^{N_q}$  and the largest positive number is  $2^{N_a + N_q}/1$ , giving an s-value of  $2^{N_a + N_q} \cdot 2^{N_q}$ . The prime thus requires at least  $\log_2(2 \cdot 2^{N_a + N_q} \cdot 2^{N_q}) = N_a + 2N_q + 1$  bits, as claimed in Section 4.1.

# Canonical forms and $\theta^{-1}$

Later, it will be convenient to have defined  $\theta^{-1}$  explicitly—and to have expressed this definition in terms of a particular representation of elements of  $\mathbb{Q}/p$ . This may seem strange because the whole concept of equivalence class is that, within a class, all representations are equivalent. However, our constraints for certain computations, such as less-than, will require assumptions about the representation of an element (see Appendix C.2). Thus, we define a canonical representation below; we focus on the case when U is of the form  $\{a/b \colon |a| < 2^{N_a}, b \in \{1, 2, 2^2, 2^3, \dots, 2^{N_b}\}\}$ .

**Definition B.3** (Canonical form in  $\mathbb{Q}/p$ ). An element  $(a,b) \in \theta(U)$  is a *canonical form* or *canonical representation* of its equivalence class if  $a \in [0,2^{N_a}] \cup [p-2^{N_a},p)$  and  $b \in \{1,2,4,\ldots,2^{N_b}\}$ . Every element in  $\theta(U)$  has such a representation, by definition of U and  $\theta$ .

We now define  $\theta^{-1}$ ; let  $(e_a, e_b)$  denote a canonical form

<sup>&</sup>lt;sup>9</sup>This bound on *p* improves the originally published work.

of e:

$$\begin{array}{c} \theta^{-1} \colon \theta(U) \to U \\ e \mapsto \left\{ \begin{array}{ll} e_a/e_b, & 0 \leq e_a \leq 2^{N_a} \\ (e_a-p)/e_b, & p-2^{N_a} \leq e_a$$

Note that when  $e_a$  is in the "upper" part of the range,  $\theta^{-1}$  maps e to a negative number in  $\mathbb{Q}$ . Note also that the canonical form for an equivalence class may not be unique. However, the following two claims establish that this non-uniqueness is not an issue in our context.

Claim B.4.  $\theta^{-1}$  is well-defined.

*Proof.* For  $e \in \theta(U)$ , let  $e = (a,b) \sim (c,d)$ , where (a,b) and (c,d) are both canonical forms. We wish to show that  $\theta^{-1}((a,b)) = \theta^{-1}((c,d))$ .

We have  $\theta^{-1}((a,b)) \in U$  and  $\theta^{-1}((c,d)) \in U$ , by definition of  $\theta^{-1}$  and U. Also, we have  $\theta(\theta^{-1}((a,b))) \sim (a,b)$ , as follows. If  $a \in [0,2^{N_a}]$ , then  $\theta^{-1}((a,b)) = a/b$  and  $\theta(a/b) = (a,b)$ . If  $a \in [p-2^{N_a},p)$ , then  $\theta^{-1}((a,b)) = (a-p)/b$  and  $\theta((a-p)/b) = (a-p)/b$  and  $\theta((a-p)/b) = (a-p)/b$  and  $\theta((a-p)/b) = (a-p)/b$ . Now, let  $\theta(a-p)/b = (a-p)/b$  and  $\theta(a-p)/b =$ 

**Claim B.5.** An element in  $\theta(U)$  cannot have two canonical representations (a,b) and (c,d) with  $a \in [0,2^{N_a}]$  and  $c \in [p-2^{N_a},p)$ .

*Proof.* Take  $(a,b) \sim (c,d)$  where  $a \in [0,2^{N_a}]$  and  $c \in [p-2^{N_a},p)$  (note that b,d>0). Because  $\theta^{-1}$  is a function (Claim B.4),  $\theta^{-1}((a,b)) = \theta^{-1}((c,d))$ . However,  $\theta^{-1}((a,b)) = a/b \ge 0$  and  $\theta^{-1}((c,d)) = (c-p)/d < 0$ , which is a contradiction.

#### Discussion

Most of our work above presumed a restriction on U: that the denominators of its elements are powers of 2. We defined U this way because, without this restriction, we would need a much larger prime p, per Lemma B.2. However, this restriction is not fundamental, and our framework does not require it. On the other hand, the restriction yields primitive floating-point numbers with acceptable precision at acceptable cost (see Section 4.1).

# Implementation detail

When working with computations over  $\mathbb{Q}$ , we express them over the finite field  $\mathbb{Q}/p$ . However, our implementation (source code, etc.) assumes that the finite field is represented as  $\mathbb{Z}/p$ . Fortunately, as noted above,  $\mathbb{Q}/p$  is isomorphic to  $\mathbb{Z}/p$  via the following map:

$$f: \mathbb{Q}/p \to \mathbb{Z}/p$$
  
 $(a,b) \mapsto ab^{-1}.$ 

We take advantage of this isomorphism to reuse our implementation over  $\mathbb{Z}/p$ . Specifically, when computing over  $\mathbb{Q}/p$ , V and P follow the protocol below.

**Definition B.6** (GINGER-Q protocol). Let  $\Psi$  be a computation over  $\mathbb{Q}/p$ , and let  $\Psi'$  be the same computation, expressed over  $\mathbb{Z}/p$ . The GINGER-Q protocol for verifying  $\Psi$  is defined as follows:

- 1.  $V \to P$ : a vector x, over the domain  $\mathbb{Q}/p$ .
- 2.  $P \rightarrow V$ :  $y = \Psi(x)$ .
- 3.  $P \rightarrow V$ : x' and y'. P obtains x', y' (which are vectors in  $\mathbb{Z}/p$ ) by applying f elementwise to x and y.
- 4. *V* checks that for all  $(a, b) \in \{x \cup y\}$  and the corresponding element  $c \in \{x' \cup y'\}$ ,  $cb \equiv a \mod p$ . This confirms that *P* has applied *f* correctly. If the check fails, *V* rejects.
- 5. *V* engages *P* using the existing GINGER implementation, to verify that  $y' = \Psi'(x')$ .

The implementation convenience carries a cost: P must compute  $b^{-1}$  for each element a/b in the input and output of  $\Psi$  (as part of computing f), and V must check that P applied f correctly. On the other hand, some cost seems unavoidable. In fact, it might cost even more if the implementation worked in  $\mathbb{Q}/p$  directly: arithmetic is roughly twice as expensive using the  $\mathbb{Q}/p$  representation versus the  $\mathbb{Z}/p$  representation.

# C Case study: branch and inequalities

Below, we will give constraints for a computation that branches based on a less-than test. (This will instantiate step C3 for the case study in Section 4.2.) Most of the work is in representing the less-than test; we do so with *range constraints* that take apart a number and interrogate its bits.

## C.1 Order comparisons over the integers

#### **Preliminaries**

We will assume that the programmer or compiler has applied steps C1 and C2 to bound the inputs,  $x_1$  and  $x_2$ , and to choose  $\mathbb{F}$ ; thus, their difference is bounded too. Specifically, we assume  $x_1 - x_2 \in U \subset [-2^{N-1}, 2^{N-1})$ ,  $\mathbb{F} = \mathbb{Z}/p$  for some  $p > 2^N$ , and  $\theta(x) = x \mod p$ . (See Appendix B.1.)

With these restrictions,  $x_1 < x_2$  if and only if  $x_1 - x_2 \in [-2^{N-1}, 0)$ , which holds if and only if  $\theta(x_1) - \theta(x_2) \in [p-2^{N-1}, p)$ ; the second equivalence follows because  $\theta$  is 1-to-1 and preserves addition and multiplication, as shown in the previous appendix.

Step C3

To instantiate step C3, we write a set of constraints,  $C_{\leq}$ :10

$$C_{<} = \left\{ \begin{array}{l} B_{0}(1 - B_{0}) = 0, \\ B_{1}(2 - B_{1}) = 0, \\ \vdots \\ B_{N-2}(2^{N-2} - B_{N-2}) = 0, \\ \theta(X_{1}) - \theta(X_{2}) - (p - 2^{N-1}) - \sum_{i=0}^{N-2} B_{i} = 0 \end{array} \right\}$$

**Lemma C.1.**  $C_{\leq}$  is satisfiable if and only if  $\theta(x_1) - \theta(x_2) \in [p-2^{N-1}, p)$ .

*Proof.* Assume  $\theta(x_1) - \theta(x_2) \in [p-2^{N-1},p)$ . Let  $X_3 = \theta(x_1) - \theta(x_2) - (p-2^{N-1})$ . Observe that  $X_3 \in [0,2^{N-1})$ , so  $X_3$ 's binary representation has bits  $z_0, z_1, \ldots, z_{N-2}$ . Now, set  $B_i = z_i \cdot 2^i$  for  $i \in \{0, 1, \ldots, N-2\}$ . This will satisfy all but the last constraint because  $B_i$  is set equal to either 0 or  $2^i$ . And the last constraint is satisfied from the definition of  $X_3$  and because we set the  $\{B_i\}$  so that  $\sum_{i=0}^{N-2} B_i = X_3$ . For the other direction, if the constraints are satisfiable, then  $\theta(x_1) - \theta(x_2) = p - 2^{N-1} + \sum_{i=0}^{N-2} B_i$ , where the  $\{B_i\}$  are powers of 2, or 0. This means that  $\theta(x_1) - \theta(x_2) \in [p-2^{N-1},p)$ .

**Corollary C.2.** For  $x_1, x_2$  as restricted above,  $C_{<}$  is satisfiable if and only if  $x_1 < x_2$ .

In other words, assuming the input restrictions,  $C_{<}$  is equivalent to the logical test of < over  $\mathbb{Z}$ .

## C.2 Order comparisons over the rationals

When dealing with the rationals, extra preliminary work is required to apply step C3; the core reason is that each element in  $\mathbb{Q}/p$  has multiple representations (recall that  $\mathbb{Q}/p$  is isomorphic to  $\mathbb{Z}/p$ ).

#### **Preliminaries**

We assume that the programmer or compiler has applied steps C1 and C2 to restrict the inputs,  $x_1$  and  $x_2$ , so that  $x_1 - x_2 \in U$ , for  $U = \{a/b \colon |a| < 2^{N_a}, b \in \{1, 2, 2^2, \dots, 2^{N_b}\}\}$ . Similarly, we assume that  $\mathbb{F}$  is  $\mathbb{Q}/p$ , p is chosen according to Lemma B.2, and  $\theta(a/b) = (a \mod p, b \mod p)$ . (See Appendix B.2.)

At this point, we need the  $x_1 < x_2$  test to be in a form suitable for representation in  $\mathbb{Q}/p$ . Observe that  $x_1 < x_2$  if and only if  $x_1 - x_2 \in S = \{a/b: -2^{N_a} \le a < 0, b \in \{1, 2, 2^2, \dots, 2^{N_b}\}\}$ , which holds if and only if  $\theta(x_1) - \theta(x_2) \in \theta(S)$ ; as with the integers case, the second biconditional follows because  $\theta$  is 1-to-1, and preserves addition and multiplication. However, we wish to

represent this condition in a way that explicitly refers to the representation of  $\theta(x_1) - \theta(x_2)$ .

**Claim C.3.**  $\theta(x_1) - \theta(x_2) \in \theta(S)$  if and only if the numerator in the canonical representation (see Definition B.3) of  $\theta(x_1) - \theta(x_2)$  is contained in  $[p - 2^{N_a}, p)$ .

*Proof.* We will use the definition of  $\theta^{-1}$  in the previous appendix. Let  $e = \theta(x_1) - \theta(x_2)$ . If  $e \in \theta(S)$ , then  $\theta^{-1}(e) = a/b$ , where  $a \in [-2^{N_a}, 0)$  and  $b \in \{1, 2, 2^2, \dots, 2^{N_b}\}$ . Thus,  $\theta(a/b) = (p+a,b)$ , where  $p+a \in [p-2^{N_a},p)$ , and  $\theta(a/b) = \theta(\theta^{-1}(e)) \sim e$ , so e has a canonical representation of the required form. On the other hand, if  $e \sim (a,b)$ , where  $a \in [p-2^{N_a},p)$ , then  $\theta^{-1}(e) = (a-p)/b \in S$ , so  $e \sim \theta(\theta^{-1}(e)) \in \theta(S)$ .  $\square$ 

Step C3

We instantiate step C3 with the following constraints  $C_{\lt}$ :

$$C_{<} = \begin{cases} A_{0}((1,1) - A_{0}) & = (0,1), \\ A_{1}((2,1) - A_{1}) & = (0,1), \\ \vdots & \vdots & \vdots \\ A_{N_{a}-1}((2^{N_{a}-1},1) - A_{N_{a}-1}) & = (0,1), \\ A - (p - 2^{N_{a}},1) - \sum_{i=0}^{N_{a}-1} A_{i} & = (0,1), \\ B_{0}((1,1) - B_{0}) & = (0,1), \\ B_{1}((1,1) - B_{1}) & = (0,1), \\ \vdots & \vdots & \vdots \\ B_{N_{b}}((1,1) - B_{N_{b}}) & = (0,1), \\ \sum_{i=0}^{N_{b}} B_{i} - (1,1) & = (0,1), \\ B - \sum_{i=0}^{N_{b}} B_{i} \cdot (1,2^{i}) & = (0,1), \\ \theta(X_{1}) - \theta(X_{2}) - A \cdot B & = (0,1) \end{cases}$$

**Lemma C.4.**  $C_{<}$  is satisfiable if and only if the numerator in the canonical representation (see Definition B.3) of  $\theta(x_1) - \theta(x_2)$  is contained in  $[p - 2^{N_a}, p)$ .

*Proof.* Assume that  $X_3 = \theta(x_1) - \theta(x_2)$  has the required form (a,b). We have  $k = \log_2 b \in \{0,1,2,\ldots,N_b\}$  and  $a \in [p-2^{N_a},p)$ . Now, take  $B_k = (1,1)$  and all other  $B_j = (0,1)$ ; this satisfies all of the  $B_i$  constraints, including  $\sum_{i=0}^{N_b} B_i - (1,1) = (0,1)$ , which requires that exactly one  $B_i$  be equal to (1,1). For B, take  $B = (1,b) = (1,2^k)$ , to satisfy  $B - \sum_{i=0}^{N_b} B_i \cdot (1,2^i) = (0,1)$ .

Now, let  $a' = a - (p - 2^{N_a})$ . The binary representation of a' has bits  $z_0, z_1, \ldots, z_{N_a-1}$ . Set  $A_i = (z_i, 1)(2^i, 1)$  for  $i \in \{0, 1, \ldots, N_a - 1\}$ . This will satisfy all of the individual  $A_i$  constraints. And, since  $\sum_{i=0}^{N_a-1} A_i = (a', 1)$ , we can take A = (a, 1) to satisfy  $A - (p - 2^{N_a}, 1) - \sum_{i=0}^{N_a-1} A_i = (0, 1)$ . The remaining constraint is the last one in the list. It is satisfiable because we took B = (1, b) and A = (a, 1), giving  $X_3 - (a, 1) \cdot (1, b) = (0, 1)$ .

<sup>&</sup>lt;sup>10</sup>Step C3 in the body text (§4) calls for "equivalent" constraints, but the definition of "equivalent" in Section 2.1 presumes a designated output variable, which the constraints for logical tests do not have. However, one can extend the definition of "equivalent" to logical tests.

For the other direction, if the constraints are satisfiable, then  $X_3 = \theta(x_1) - \theta(x_2)$  can be written as (a,1)(1,b), where  $b \in \{1,2,\ldots,2^{N_b}\}$  and where  $a = p - 2^{N_a} + \sum_{i=0}^{N_a-1} z_i 2^i$ , for  $z_i \in \{0,1\}$ . This implies that  $a \in [p-2^{N_a},p)$ .

In analogy with the integers case, notice that the lemma, together with the reasoning in "Preliminaries", implies the following corollary.

**Corollary C.5.** If the input restrictions are met, then  $C_{\varsigma}$  is satisfiable if and only if  $x_1 < x_2$ .

That is,  $C_{<}$  is equivalent to < over  $\mathbb{Q}$ .

#### C.3 Branching

We now return to the case study in Section 4.2. We will abstract the domain  $(\mathbb{Z}/p \text{ or } \mathbb{Q}/p)$ : when we write 0 in constraints below, it denotes the additive identity, which is (0,1) in  $\mathbb{Q}/p$ , and when we write 1, it denotes the multiplicative identity, which is (1,1) in  $\mathbb{Q}/p$ . Recall the computation  $\Psi$  and the constraints  $\mathcal{C}_{\Psi}$  (Figure 3):

$$\begin{array}{ll} \text{if (X1 < X2)} \\ \text{Y = 3} \\ \text{else} \\ \text{Y = 4} \end{array} \qquad \mathcal{C}_{\Psi} = \left\{ \begin{array}{ll} M\{\mathcal{C}_{<}\}, \\ M(Y-3) = 0, \\ (1-M)\{\mathcal{C}_{>=}\}, \\ (1-M)(Y-4) = 0 \end{array} \right\}$$

We now argue that  $C_{\Psi}$  is equivalent to  $\Psi$ . (The definition of "equivalent" is given in Section 2.1.)

**Lemma C.6.** The constraints  $C_{\Psi}(X_1 = x_1, X_2 = x_2, Y = y)$  are satisfiable if and only if  $y = \Psi(x_1, x_2)$ .

*Proof.* Assume  $C = C_{\Psi}(X_1 = x_1, X_2 = x_2, Y = y)$  is satisfiable. Since  $C_{\lt}$  and  $C_{\gt=}$  cannot be simultaneously satisfiable (that would imply opposing logical conditions), then M = 0 or 1 - M = 0. If 1 - M = 0, then y = 3, since we are given that the constraint M(Y - 3) = 0 is satisfiable when Y = y. Moreover,  $C_{\lt}$  must be satisfiable, implying that  $x_1 < x_2$  (see Corollaries C.2 and C.5). On the other hand, by analogous reasoning, if M = 0, then y = 4,  $C_{\gt=}$  is satisfiable, and  $x_1 \ge x_2$ . Thus, we have two cases: (1)  $x_1 < x_2$  and y = 3 or (2)  $x_1 \ge x_2$  and y = 4. But this means that  $y = \Psi(x_1, x_2)$  for all  $x_1, x_2$  in the permitted input.

Now assume that  $y = \Psi(x_1, x_2)$ . If  $x_1 < x_2$ , then y = 3. Take M = 1 to satisfy the constraints  $(1 - M)\{\mathcal{C}_{>=}\} = 0$  and (1 - M)(Y - 4) = 0. Also, M(Y - 3) = 0 is satisfied, because y = 3. Last,  $\mathcal{C}_{<}$  can be satisfied, because  $x_1 < x_2$ . Thus, the constraints are satisfiable if  $x_1 < x_2$ . Similar reasoning establishes that the constraints are satisfiable if  $x_1 \ge x_2$ .

We can generalize the computation  $\Psi$ . For instance, let  $\Psi_1, \Psi_2$  be sub-computations, which we abbreviate in code as comp1 and comp2. Let  $\mathcal{C}_{\Psi_1}$  and  $\mathcal{C}_{\Psi_2}$  denote the

constraints that are equivalent to  $\Psi_1$  and  $\Psi_2$ , and rename the distinguished output variables in  $\mathcal{C}_{\Psi_1}$  and  $\mathcal{C}_{\Psi_2}$  to be  $Y_1$  and  $Y_2$ , respectively. Below,  $\Psi$  and  $\mathcal{C}_{\Psi}$  are equivalent:

$$\begin{array}{ll} \Psi: \\ & \text{if } (\texttt{X1} < \texttt{X2}) \\ & \texttt{Y} = \texttt{comp1} \\ & \texttt{else} \\ & \texttt{Y} = \texttt{comp2} \end{array} \quad \mathcal{C}_{\Psi} = \left\{ \begin{array}{ll} M\{\mathcal{C}_{<}\}, \\ M\{\mathcal{C}_{\Psi_{1}}\}, \\ M(Y - Y_{1}) = 0, \\ (1 - M)\{\mathcal{C}_{>=}\}, \\ (1 - M)\{\mathcal{C}_{\Psi_{2}}\}, \\ (1 - M)(Y - Y_{2}) = 0 \end{array} \right\}$$

The reasoning that establishes the equivalence is very similar to the proof of Lemma C.6. (The differences are as follows. In the forward direction, take M=1. Then, since Y=y and  $M(Y-Y_1)$  is satisfied,  $Y_1=y$ ; meanwhile,  $\mathcal{C}_{\Psi_1}(Y_1=y,X_1=x_1,X_2=x_2)$  must be satisfied, which implies  $y=\Psi_1(x_1,x_2)$  and hence  $y=\Psi(x_1,x_2)$ . In the reverse direction, take  $x_1< x_2$ . Then we have  $y=\Psi_1(x_1,x_2)$ . But this implies that when  $Y_1=y$ , we can satisfy  $\mathcal{C}_{\Psi_1}$ , so set  $Y_1=y$ . Furthermore, set Y=y, and we thus satisfy  $M(Y-Y_1)$  and hence all constraints.)

We can generalize further. First, the logical test in the "if" can be an arbitrary test constructed from ==, !=, &&,  $| \cdot |$ , >, >=, <, <=; in this case, we must also construct the negation of the test (just as we need constraints that represent both  $C_{<}$  and  $C_{>=}$ ). Second, we need not capture the result of the conditional in Y; we can assign the result to an intermediate variable Z. In that case, we would replace the constraints  $M(Y - Y_1) = 0$  and  $(1 - M)(Y - Y_2) = 0$  with  $M(Z - Y_1)$  and  $(1 - M)(Z - Y_2)$ , respectively, and of course we would need other constraints that capture the flow from Z to the ultimate output, Y.

# D Program constructs and costs

This appendix describes further program constructs; as with the case study, the work here corresponds to step C3 in our framework. However, in this appendix, we will not delve into as much detail as in the previous appendices; a more precise syntax and semantics is future work. Below, we describe how we map program constructs to constraints and then briefly consider the costs of doing so.

#### **D.1** Program constructs

Aside from order comparisons, the computations and constraints below are independent of the domain of the computation; as in Appendix C.3, 0 and 1 denote the additive and multiplicative identities in the field in question.

**Tests** 

==. Consider the fragment (comp1) == (comp2), where comp1 and comp2 are computations  $\Psi_1$  and  $\Psi_2$ . Renaming the output variables in  $\Psi_1$  and  $\Psi_2$  to be  $Y_1$  and  $Y_2$ , respectively, we can represent the fragment with the constraint  $Y_1 - Y_2 = 0$ .

!=. Consider the program fragment Z1 != Z2. An

equivalent constraint is  $M \cdot (Z_1 - Z_2) - 1 = 0$ , where M is a new auxiliary variable. This constraint is satisfiable if and only if  $Z_1 - Z_2$  has a multiplicative inverse; that is, it is satisfiable if and only if  $Z_1 - Z_2 \neq 0$ , or  $Z_1 \neq Z_2$ . As above, we can represent (comp1) != (comp2); the constraint would be  $M \cdot (Y_1 - Y_2) - 1 = 0$ .

<, <=, >, >=. Appendix C described in detail the constraints that represent <. A similar approach applies for the other three order comparisons. For example, for X1 <= X2 over the rationals, we want to enforce that the canonical numerator (see Definition B.3) of  $X_1 - X_2 \in [p - 2^{N_a}, p) \cup \{0\}$ . To do so, we modify  $\mathcal{C}_{<}$  in Appendix C.2 as follows. First, we add a constraint  $A_0'(A_0' - (1,1)) = (0,1)$ . Second, we change the A constraint from

$$A - (p - 2^{N_a}, 1) - \sum_{i=0}^{N_a - 1} A_i = (0, 1)$$

to

$$A - (p - 2^{N_a}, 1) - \sum_{i=0}^{N_a-1} A_i - A'_0 = (0, 1).$$

Composing tests into expressions

To compose logical expressions, we provide && and ||. We do not provide logical negation explicitly, but our computational model includes inverses for all tests (for example, == and !=), so the programmer or compiler can use DeMorgan's laws to write the negation of any logical expression in terms of && and ||.

||. Consider the expression (cond1) || (cond2), and let  $C_1$  and  $C_2$  be the constraints that are equivalent to cond1 and cond2 respectively. The expression is equivalent to the following constraints, where  $M_1, M_2$  are new variables:

$$C_{11} = \left\{ \begin{array}{l} (M_1 - 1)(M_2 - 1) = 0, \\ M_1 \{C_1\}, \\ M_2 \{C_2\} \end{array} \right\}$$

We now argue that  $C_{11}$  is equivalent to the original expression. If cond1 holds, then  $C_1$  is satisfiable; choose  $M_1 = 1$  and  $M_2 = 0$  to satisfy all constraints. Note that if cond2 also holds, then setting  $M_2 = 1$  also works, but the prover might wish to avoid "executing" (i.e., finding a satisfying assignment for)  $C_2$ . On the other hand, if  $C_{11}$  is satisfiable, then  $M_1 = 1$  or  $M_2 = 1$ , or both. If  $M_1 = 1$ , then  $C_1$  is satisfied, which implies that cond1 holds. The identical reasoning applies if  $M_2 = 1$ .

&&. To express (cond1) && (cond2), the programmer simply includes  $C_1$  and  $C_2$ .

#### Conditionals

We covered conditional branching in detail in Appendix C.3. Below we describe two other conditional

constructs, EQUALS-ZERO and NOT-EQUALS-ZERO, that are useful as "type casts" from integers to 0-1 values.

NOT-EQUALS-ZERO. The computation  $\Psi$  is Y = (X != 0) ? 1 : 0, and it can be represented with the following constraints:

$$\mathcal{C}_{ ext{NOT-EQUALS-ZERO}} = \left\{ egin{array}{l} X \cdot M - Y = 0, \\ (1 - Y) \cdot X = 0 \end{array} 
ight\}.$$

One can verify by inspection that  $C_{\text{NOT-EQUALS-ZERO}}(Y = y, X = x)$  is satisfiable if and only if  $y = \Psi(x)$ . Note that we could implement NOT-EQUALS-ZERO by using a conditional branch (see Appendix C.3) together with a != test (see above). However, relative to that option, the constraints above are more concise (fewer constraints, fewer variables). They are also more concise than the representation given by Cormode et al. [22]. Roughly speaking, Cormode et al. represent NOT-EQUALS-ZERO with a constraint like  $X^{p-1} - Y = 0$ , where p is the modulus of  $\mathbb{Z}/p$  (the approach works because Fermat's Little Theorem says that for any non-zero  $X, X^{p-1} \equiv 1 \pmod{p}$ ); this approach requires  $\log p$  intermediate variables.

EQUALS-ZERO. This computation is the inverse of the previous; the constraint representation of  $C_{\text{EQUALS-ZERO}}$  is the same as  $C_{\text{NOT-EQUALS-ZERO}}$  but with Y replaced by 1-Y.

#### D.2 Costs

As mentioned in Section 4.2, there are two main costs of the constructs above. First, the order comparisons require a variable and a constraint for each bit position, Second, the constraints for conditional branching and | | appear to be degree-3 or higher—notice the  $M\{\mathcal{C}\}$  notation in these constructs—but must be reduced to be degree-2, as required by the protocol (see Sections 2.1–2.2). Below, we describe this reduction and its costs.

We will start with the degree-3 case and then generalize. Let  $\mathcal{C}$  be a constraint set over variables  $\{Z_1, \ldots, Z_n, M\}$ , and let  $\mathcal{C}$  have a degree-3 constraint,  $Q(Z_1, \ldots, Z_n, M)$ . Q has the form  $R(M) \cdot S(Z_1, \ldots, Z_n)$ , where R(M) is M or (1-M); this follows because higher-degree constraints only ever emerge from multiplication by an auxiliary variable. We reduce Q by constructing a  $\mathcal{C}'$  that is the same as  $\mathcal{C}$  except that Q is replaced with the following two constraints, using a new variable M':

$$M' - S(Z_1, \ldots, Z_n) = 0,$$
  
 
$$R(M) \cdot M' = 0.$$

**Claim D.1.**  $\mathcal{C}$  is satisfiable if and only if  $\mathcal{C}'$  is satisfiable.

*Proof.* Abbreviate  $Z = Z_1, \ldots, Z_n$ . Assume  $\mathcal{C}$  is satisfied by assignment Z = z, M = m. Use this same setting for  $\mathcal{C}'$ . So far, all constraints other than the two new ones are satisfied in  $\mathcal{C}'$ . To satisfy the two new ones, set M' = S(z). This satisfies the first new constraint. It also satisfies

```
input:
  Xa: a string of size m
  Xb: two dimensional matrix of size m x m.
      Each row is a string of size m
output:
  Y: a vector of size m, where each entry is an
    unsigned integer
m-Hamming-distance(Xa, Xb):
  for (i = 1; i <= m; i++) {
    Y[i] = Hamming-distance(Xa, Xb[i]);
                                                             }
unsigned int Hamming-distance(U1, U2):
                                                           }
  unsigned int D = 0;
  for (i = 1; i <= m; i++) {
    D += (U1[i] != U2[i]);
  return D:
```

Figure 15—Pseudocode for *m*-Hamming distance computation, presented two ways. The second presentation permits a more natural translation to constraints (see Figure 16).

the second new constraint because either M' = 0 or  $M' \neq 0$ , in which case  $S(z) \neq 0$ , which implies (because C is satisfied and hence Q is too) that R(m) = 0.

Now assume that C' is satisfiable with assignment Z = z, M = m, M' = m'. In C, set Z = z, M = m. Now, in this assignment, in C', R(m) = 0 or m' = 0. If R(m) = 0, then Q(z, m) = 0. If m' = 0, then S(z) = 0, so Q(z, m) = 0 again.

Since applying a single transformation of the kind above does not change the satisfiability of the resulting set, we can transform all of the constraints this way, to make  $M\{\mathcal{C}\}$  degree-2. The costs of doing so are as follows. Each of the  $\chi$  constraints in  $\mathcal{C}$  causes us to add another constraint and a new variable. Thus, if  $\mathcal{C}$  has s variables and  $\chi$  constraints, then our representation of  $M\{\mathcal{C}\}$  has  $s+\chi$  variables and  $2\cdot\chi$  constraints.

The approach above generalizes to higher degrees. Higher-degree constraints emerge from nesting of branches or | | operations. If there are k levels of nesting somewhere in the computation, then the computation's constraints have a subset of the form

$$C_{\text{nested}} = M_k \{ M_{k-1} \{ \cdots M_1 \{ \mathcal{C} \} \cdots \} \}.$$

(Each of the  $M_i$  could also be  $1 - M_i$ .) Then there is a set of equivalent degree-2 constraints that uses in total  $s + k \cdot \chi$  variables and  $(k + 1) \cdot \chi$  constraints.

The details are as follows. Consider a single constraint in  $C_{\text{nested}}$ ; it has the form  $R(M_k) \cdots R(M_2) R(M_1) S(Z) = 0$ , where S(Z) is degree-2. Replace this constraint with

the following ones, to form  $C'_{nested}$ :

$$M'_0 - S(Z) = 0,$$

$$M'_1 - R(M_1) \cdot M'_0 = 0,$$

$$M'_2 - R(M_2) \cdot M'_1 = 0,$$

$$\vdots$$

$$M'_{k-1} - R(M_{k-1}) \cdot M'_{k-2} = 0,$$

$$R(M_k) \cdot M'_{k-1} = 0.$$

The proof that  $C'_{\text{nested}}$  and  $C_{\text{nested}}$  are equivalent is similar to the proof of Claim D.1 and is omitted for the sake of brevity. Observe that this construction introduces, per constraint in C, k new variables and k new constraints, leading to the costs stated above.

## **E** Evaluation benchmarks

This appendix describes some of the benchmark computations from Section 6 and reports microbenchmarks to quantify our cost model (Figure 2).

# **E.1** Benchmark computations

Below, we cover in detail *m*-Hamming distance and bisection method; the other benchmark computations in Section 6 (Figure 5) are described elsewhere [48].

m-Hamming distance

Recall that the Hamming distance between two strings of the same length is the number of positions at which they differ. We define the *m-Hamming distance* computation as follows. The input is a string,  $x_a$ , of length m, and there is also a predefined set of m strings,  $x_b$ ; the computation is to find the Hamming distance between the input string and every string in the predefined set (i.e., the output is

$$\left\{ \begin{array}{l} Z_i^{(a)} - X_i^{(a)} = 0 & (1 \leq i \leq m) \\ (Z_j^{(a)} - X_{i,j}^{(b)}) \cdot M_{i,j} - Z_{i,j}^{(d)} = 0 & (1 \leq i, j \leq m) \\ (1 - Z_{i,j}^{(d)}) \cdot (Z_j^{(a)} - X_{i,j}^{(b)}) = 0 & (1 \leq i, j \leq m) \\ Y_i - \sum_{j=1}^m Z_{i,j}^{(d)} = 0 & (1 \leq i \leq m) \end{array} \right\}$$

Figure 16—Constraints for the *m*-Hamming distance computation. The pseudocode for this computation is in Figure 15.

a vector of length m containing integers). This formulation makes the work super-linear (motivating the use of GINGER) and is similar to a suggested use of Apache Mahout, namely computing "the pairwise similarity between all documents ... in a corpus". <sup>11</sup>

Figure 15 gives the pseudocode for the computation, in two forms. Notice that in the second form, there are three groups of "loops"; each group corresponds to an array of constraints of a given type. The three types are input handling, NOT-EQUALS-ZERO (see the previous appendix), and a summation at the end. The constraints themselves are listed in Figure 16.

We now describe a specialized PCP for this computation (such tailoring is discussed in Section 5 and [48]). Because the input variables  $\{X\}$  will be assigned based on the user's input (§2.1), the only degree-2 terms in the constraints have the form  $Z_j^{(a)} \cdot M_{i,j}$  and  $Z_{i,j}^{(d)} \cdot Z_j^{(a)}$ . Our linear PCP captures these terms. Specifically, the PCP  $\pi$  is given by a vector w of the following form:

$$(Z^{(a)}, M, Z^{(d)}, Z^{(a)} \otimes M, Z^{(d)} \otimes Z^{(a)}).$$

If the PCP is correct, the setting of  $Z^{(a)}$ , M,  $Z^{(d)}$  in w satisfies the constraints. (Here,  $Z^{(a)}$  refers to all  $Z^{(a)}_{i,j}$ , M refers to all  $M_{i,j}$ , and  $Z^{(d)}$  refers to all  $Z^{(d)}_{i,j}$ , for  $1 \le i,j \le m$ .) The size of this encoding is  $n = 2m^3 + 2m^2 + m$  elements.

In formulating the PCP tests, let  $\pi^{(1)}, \ldots, \pi^{(5)}$  denote the linear functions that correspond to the 5 components of w above. The first PCP tests are two quadratic correction tests (since there are two outer products):

$$\pi^{(1)}(q_1) \cdot \pi^{(2)}(q_2) \stackrel{?}{=} \pi^{(4)}(q_1 \otimes q_2 + q_3) - \pi^{(4)}(q_3)$$

$$\pi^{(1)}(q_4) \cdot \pi^{(3)}(q_5) \stackrel{?}{=} \pi^{(5)}(q_4 \otimes q_5 + q_6) - \pi^{(5)}(q_6),$$
where  $q_1, q_4 \in_{\mathbb{R}} \mathbb{F}^m \quad q_2, q_5 \in_{\mathbb{R}} \mathbb{F}^{m^2} \quad q_3, q_6 \in_{\mathbb{R}} \mathbb{F}^{m^3}.$ 

The final PCP test is a circuit test. Recall that to test a satisfying assignment, V constructs a polynomial,  $Q(\cdot)$ , as a random linear combination of its constraints (see [48,

§2]). This  $Q(\cdot)$  can be written in the following form:

$$Q\left(Z^{(a)}, M, Z^{(d)}\right) = \gamma_0 + \langle \gamma_1, Z^{(a)} \rangle + \langle \gamma_2, M \rangle + \langle \gamma_3, Z^{(d)} \rangle + \langle \gamma_4, Z^{(a)} \otimes M \rangle + \langle \gamma_5, Z^{(d)} \otimes Z^{(a)} \rangle.$$

(For similar constructions, see [48, §2 and Appendix D].) The circuit test, then, is to construct self-correcting queries from the  $\gamma_i$  (for instance,  $q_s$  and  $\gamma_i + q_s$ ), to supply the self-correcting  $\gamma_i$  to  $\pi^{(i)}$ , and to check that the sum of the results equals  $-\gamma_0$ .

In our experiments, the input "characters" (in the "strings") are 32-bit unsigned quantities (see Figure 5), and we take m=100. Thus, the number of constraints is  $2m^2 + 2m = 20,200$ . Also, the number of variables is  $s = 2m^2 + m$  (per Figure 5), which is 20,100 (as stated in Figure 9). Note that n, the size of the encoding, is  $O(m^3)$ ; with the standard (non-tailored) encoding, n would be  $O(s^2) = O(m^4)$ .

#### Root finding by bisection

This computation identifies roots of a function. Root-finding of course has many uses (in optimization, signal processing, etc.). The "bisection method", as we call it, finds a root of a continuous function in a given interval, provided the interval brackets a root. The method repeatedly bisects the search interval, searching in one of the two subintervals. As the number of bisections  $L \to \infty$ , the search interval is guaranteed to converge to a root of the function inside the given interval.

Our benchmark computation applies this algorithm to find roots of a degree-2 polynomial in *m* variables, and we assume that the verifier knows the endpoints of the search space. Note that this is a minor restriction since the computation can be modified slightly, with little additional cost, to have the prover supply those endpoints (say by randomly evaluating the polynomial to identify valid endpoints). Figure 17 depicts the constraints produced by our compiler; the SFDL source code is depicted in Figure 18. The float and int types in our SFDL are an extension to Fairplay's SFDL [40].

In our experiments, we take the number of iterations, L, to be 8. The inputs are vectors of m=25 floating-point numbers (using our primitive representation) with  $N_a=32$  and  $N_b=5$  (see Section 4.1). Thus, we can bound the computation to the subset  $U=\{a/b:|a|<2^{100},b\in\{1,2,2^2,\ldots,2^{30}\}\}$ . This allows us to implement  $C_{i,is}$  with 145 constraints and 140 variables (including the  $\{M_i\}$ ). Adding up the constraints and variables in Figure 17, we get 1618 constraints and 1528 variables (as stated in Figure 9).

#### E.2 Microbenchmarks

To quantify the parameters in the cost model, we run a program that executes each operation (encryption, de-

<sup>11</sup>https://cwiki.apache.org/confluence/display/MAHOUT/
Algorithms

$$\begin{cases} Z_{1,j}^{(a)} - X_{j}^{(a)} = (0,1) & (1 \leq j \leq m) \\ Z_{1,j}^{(b)} - X_{j}^{(b)} = (0,1) & (1 \leq j \leq m) \\ Z_{i}^{(c)} - F((1,2) \cdot (Z_{i}^{(a)} + Z_{i}^{(b)})) = (0,1) & (1 \leq i \leq L) \\ C_{i,\text{is}}, \text{ constraints for a sub-computation: } "M_{i} = (Z_{i}^{(c)} > (0,1)) ? (1,1) : (0,1)" & (1 \leq i \leq L) \\ Z_{i+1,j}^{(a)} - M_{i} \cdot Z_{i,j}^{(a)} - (1 - M_{i}) \cdot (1,2) \cdot (Z_{i,j}^{(a)} + Z_{i,j}^{(b)}) = (0,1) & (1 \leq i < L, 1 \leq j \leq m) \\ Z_{i+1,j}^{(b)} - (1 - M_{i}) \cdot Z_{i,j}^{(b)} - M_{i} \cdot (1,2) \cdot (Z_{i,j}^{(a)} + Z_{i,j}^{(b)}) = (0,1) & (1 \leq i < L, 1 \leq j \leq m) \\ Y_{j}^{(a)} - M_{L} \cdot Z_{L,j}^{(a)} - (1 - M_{L}) \cdot (1,2) \cdot (Z_{L,j}^{(a)} + Z_{L,j}^{(b)}) = (0,1) & (1 \leq j \leq m) \\ Y_{j}^{(b)} - (1 - M_{L}) \cdot Z_{L,j}^{(b)} - M_{L} \cdot (1,2) \cdot (Z_{L,j}^{(a)} + Z_{L,j}^{(b)}) = (0,1) & (1 \leq j \leq m) \end{cases}$$

Figure 17—Constraints for the bisection method computation, as output by our compiler; the SFDL source code is in Figure 18. The constraints  $C_{i,i,s}$  are not unpacked above; they use inequality comparisons (see Appendix C).

```
type Y = struct {float[m] Ya, float[m] Yb};
function Y output (float[m] Xa, float[m] Xb) {
  var int i; var int j;
  var float[m] Za; var float[m] Zb;

Za = Xa; Zb = Xb;
  for (i = 0 to L-1) {
    if (fAtMidpt(Za, Zb) > 0) {
      for (j = 0 to m-1) {
        Zb[j] = 1/2*(Za[j] + Zb[j]);
    }
    } else {
      for (j = 0 to m-1) {
        Za[j] = 1/2*(Za[j] + Zb[j]);
    }
    }
  }
  output.Ya = Za; output.Yb = Zb;
}
```

Figure 18—Partial SFDL code for the bisection method applied to a degree-2 polynomial, F, in m variables. The function  $\mathtt{fAtMidpt}(a,b)$  evaluates the polynomial F at the midpoint of a and b.

cryption, etc.) at least 5000 times using 1024-bit keys with inputs chosen from different finite fields. Here are the mean execution times of the operations (standard deviations are within 5% of the means). The column  $f_{lazy}$  refers to the cost of multiplying elements in  $\mathbb{F}$  lazily (i.e., without applying a "mod p"). Our implementation uses lazy field multiplications sometimes for completeness (e.g., at the prover while issuing PCP responses [48, Appendix E]) and whenever possible for performance (e.g., at the verifier while processing PCP responses).

field size	e	d	h	$f_{lazy}$	f	c
128 bits	$65~\mu \mathrm{s}$	$170~\mu \mathrm{s}$	$91~\mu s$	68 ns	210 ns	160 ns
192 bits	$110 \mu\mathrm{s}$	$170~\mu s$	$120~\mu s$	82 ns	290 ns	200 ns
220 bits	$160~\mu\mathrm{s}$	$170~\mu \mathrm{s}$	$140~\mu \mathrm{s}$	90 ns	320 ns	260 ns