# Public-key Authenticated Encryption with Keyword Search: Cryptanalysis, Enhanced Security, and Quantum-resistant Instantiation

Zi-Yuan Liu National Chengchi University Taipei 11605, Taiwan zyliu@cs.nccu.edu.tw Yi-Fan Tseng National Chengchi University Taipei 11605, Taiwan yftseng@cs.nccu.edu.tw Raylin Tso National Chengchi University Taipei 11605, Taiwan raylin@cs.nccu.edu.tw

Masahiro Mambo Kanazawa University Kanazawa 920-1192, Japan mambo@ec.t.kanazawa-u.ac.jp Yu-Chi Chen Yuan Ze University Kanazawa 920-1192, Japan wycchen@saturn.yzu.edu.tw

#### **ABSTRACT**

With the rapid development of cloud computing, an increasing number of companies are adopting cloud storage to reduce overhead. However, to ensure the privacy of sensitive data, the uploaded data need to be encrypted before being outsourced to the cloud. The concept of public-key encryption with keyword search (PEKS) was introduced by Boneh et al. to provide flexible usage of the encrypted data. Unfortunately, most of the PEKS schemes are not secure against inside keyword guessing attacks (IKGA), so the keyword information of the trapdoor may be leaked to the adversary. To solve this issue, Huang and Li presented public key authenticated encryption with keyword search (PAEKS) in which the trapdoor generated by the receiver is only valid for authenticated ciphertexts. With their seminal work, many PAEKS schemes have been introduced for the enhanced security of PAEKS. Some of them further consider the upcoming quantum attacks. However, our cryptanalysis indicated that in fact, these schemes could not withstand IKGA. To fight against the attacks from quantum adversaries and support the privacy-preserving search functionality, we first introduce a novel generic PAEKS construction in this work. We further present the first quantum-resistant PAEKS instantiation based on lattices. The security proofs showed that our instantiation not only satisfied the basic requirements but also achieved an enhanced security model, namely the multi-ciphertext and multi-trapdoor indistinguishability. Furthermore, the comparative results indicated that with only some additional expenditure, this instantiation could provide more secure properties, making it suitable for more diverse application environments.

### **CCS CONCEPTS**

• Security and privacy → Public key encryption; Cryptanalysis and other attacks; Privacy-preserving protocols.

### **KEYWORDS**

Cryptanalysis, Generic construction, Trapdoor privacy, Post-quantum, Keyword search, Public-key encryption.

## 1 INTRODUCTION

In recent years, with the widespread development of the cloud computing technology, cloud applications, such as cloud storage, have

become increasingly widespread. In particular, with the support of cloud storage, users and enterprises can easily reduce the cost of local maintenance and storage. In addition, it can be combined with IoT devices to provide more meta-services and applications. As the uploaded data are usually critical and sensitive, ensuring that service providers can properly protect the privacy of data is an important issue. Therefore, to avoid privacy leakage, users need to encrypt data before outsourcing them to the cloud. However, the encrypted data will lose the flexibility of use, such as search or modification. As the search function can considerably reduce the transmission demand, this function is extremely important for cloud storage. To resolve this issue, the concept of searchable encryption was first introduced by Song et al. [56] and Boneh et al. [8]. In these primitives, encrypted data are uploaded along with multiple encrypted keywords by the sender, while the receiver can generate trapdoors for specific keywords. With the trapdoor, the cloud server can perform a search to find the matched encrypted keywords, i.e., they are associated with the same keyword, and return the corresponding encrypted data to the receiver. With the distinction of whether the generation of encrypted keywords and trapdoors is symmetric or asymmetric, searchable encryption can be further divided into symmetric search encryption (SSE) and public-key encryption with keyword search (PEKS).

The first SSE scheme was presented by Song et al. [56] in 2000. Because SSE has an advantage in efficiency, it has been extensively studied [18, 44, 46, 57]. However, in practical applications, SSE has the same problem as symmetric encryption—the key distribution problem. To resolve this problem, Boneh et al. [8] combined the concept of public-key encryption and searchable encryption to introduce the first PEKS scheme. In this scheme, the searchable ciphertext (i.e., encrypted keyword) is generated by using the receivers' public keys, while a receiver can generate a trapdoor by using his/her private key and hand it to the cloud server to search for the matching searchable ciphertexts. In addition, Boneh et al. [8] formalized the security requirement of the PEKS, namely ciphertext indistinguishability (CI), i.e., indistinguishability against chosen keyword attacks (CKA), which ensures that there exists no adversary who can obtain any keyword information from the ciphertext. However, Byun et al. [9] further considered the notion of trapdoor privacy (TP), i.e., indistinguishability against keyword

1

guessing attacks (KGA) [53], where the adversary may retrieve the keyword information from the trapdoor by adaptively generating ciphertext for a guessing keyword. As discussed in Byun et al.'s work [9], the keyword space in PEKS schemes is small and limited, e.g., only 225,000 ( $\approx 2^{16}$ ) words in Merriam-Webster's collegiate dictionary [11]. Therefore, upon a brute force attack, there is a high probability  $(\frac{1}{2^{16}})$  that the adversary can obtain the keyword information hidden by the trapdoor.

The KGA can be divided into outside KGA launched by an external adversary (e.g., eavesdropper) and inside KGA (IKGA) launched by an internal adversary (e.g., malicious cloud server). Although many KGA-secure PEKS schemes have been introduced [5, 13-15, 20-22, 30, 31, 52, 53, 58, 59, 61], it was not until the concept of public-key authenticated encryption with keyword search (PAEKS) was proposed by Huang and Li [27] that the IKGA was solved in the single-server context. In the PAEKS, the trapdoor generated by the receiver is only valid to the ciphertexts that are authenticated by a specified sender. In this way, the adversaries cannot perform KGA by adaptively generating ciphertext for any keyword to test the trapdoors. As the concept of PAEKS solves the privacy concern, many variants PAEKS schemes [12, 26, 36-38, 40-42, 45, 47-49] have been proposed to be suitable for various scenarios.

#### 1.1 Motivation

MCI and MTP Security. Among various PAEKS schemes, Qin et al. [49] first introduced an enhanced security notion called multiciphertext indistinguishability (MCI). Compared with CI, MCI considers whether the adversary can distinguish two tuples of searchable ciphertexts related to some of the same keywords. In practical scenarios, each encrypted file is related to multiple search ciphertexts, so this notion captures the security that needs to be considered in the real environment.

In addition, Pan and Li [48] followed this concept and introduced the notion called multi-trapdoor privacy (MTP) to ensure that any adversary cannot distinguish whether two tuples of trapdoors have some of the same keywords. Unfortunately, Cheng and Meng [16] recently showed that although Pan and Li's scheme [48] satisfies MTP, their scheme cannot satisfy MCI.

Quantum-resistant PAEKS. As Shor [54, 55] has confirmed that there exists a quantum algorithm that can be used to crack the foundation of many cryptographic primitives-the discrete logarithm hard assumption, scholars have begun to explore how to construct quantum-resistant PEKS schemes [6, 60]. To further satisfy TP, Zhang et al. [62, 63] introduced two lattice-based PEKS schemes that are secure against IKGA by restricting the ciphertext to be authenticated by the sender. However, our cryptanalysis shows that their schemes contain flaws, and therefore, an adversary can directly obtain the keyword information of the trapdoor. In addition, Liu et al. [39] introduced a generic PAEKS construction and further presented an instantiation based on NTRU lattices. Unfortunately, their system model is not a "pure" public-key setting. More specifically, their construction requires a trusted authority to assist users in generating their private keys.

Hence, with the above description, it raises an urgent problem: Can we obtain a quantum-resistant PAEKS that also satisfies MCI and MTP?

#### Our Contribution

In this work, we first cryptanalyze Zhang et al.'s lattice-based PEKS schemes [62, 63] and show that their schemes cannot resist against IKGA. To resolve the above issues, we present a generic PAEKS construction by adopting smooth projection hash function (SPHF) and PEKS.

As a high-level idea, to prevent adversaries from being able to adaptively generate ciphertexts for any keyword and further guess the keyword hidden in the trapdoor, we restrict that the trapdoor generated from a receiver is only valid to the ciphertext generated from a specific sender. To meet this requirement, our strategy was to enable the sender and the receiver to obtain high-entropy randomness without any interaction by utilizing (pseudo-random) SPHF. Through this randomness, both parties could obtain an extended keyword to generate a ciphertext and a trapdoor, respectively, instead of generating them through the original low-entropy keyword. Therefore, the adversary could not perform IKGA by randomly selecting keywords.

In addition, to further achieve the MCI and MTP properties, we provided a theoretical result in Theorem 3.3: if the PAEKS and Trapdoor algorithms of a PAEKS scheme is probabilistic and the PAEKS scheme satisfies CI and TP, then this PAEKS scheme also satisfies MCI and MTP. This interesting result can boost the security of many existing PAEKS schemes.

Eventually, we compiled Behnia et al.'s PEKS [6] and Benhamouda et al.'s SPHF [7] by our generic construction and proposed the first quantum-resistant PAEKS scheme based on lattices. In terms of the computational cost and the communication cost, the results showed that our instantiation could provide more secure attributes with only a little additional expenditure.

#### 2 PRELIMINARIES

This section introduces some requisite knowledge, including the background of lattices and the definitions of cryptographic primitives.

#### **Background of Lattices** 2.1

2.1.1 Lattices. Here, we briefly summarize the concept of lattices. Let  $\mathbf{B} = [\mathbf{b}_1 | \cdots | \mathbf{b}_n] \in \mathbb{R}^{m \times n}$ , where  $\mathbf{b}_1, \cdots, \mathbf{b}_n$  are n linear independent vectors. An m-dimensional lattice  $\Lambda$  generated by  $\mathbf{B}$  is defined as  $\Lambda(\mathbf{B}) := \{\sum_{i=1}^n \mathbf{b}_i a_i \mid a_i \in \mathbb{Z}\}$ . Here, **B** is called the basis of Λ. In addition, given  $n, m, q \in \mathbb{Z}$ ,  $\mathbf{u} \in \mathbb{Z}_q^n$ , and  $\mathbf{A} \in \mathbb{Z}_q^{n \times m}$ , we can define two q-ary lattices and a coset as follows:

- $$\begin{split} \bullet \ \Lambda_q(\mathbf{A}) &:= \{ \mathbf{y} \in \mathbb{Z}_q^m \mid \exists \mathbf{z} \in \mathbb{Z}_q^n, \mathbf{y} = \mathbf{A}^\top \mathbf{z} \bmod q \}; \\ \bullet \ \Lambda_q^\perp(\mathbf{A}) &:= \{ \mathbf{e} \in \mathbb{Z}_q^m \mid \mathbf{A} \mathbf{e} = 0 \bmod q \}; \\ \bullet \ \Lambda_q^\mathsf{u}(\mathbf{A}) &:= \{ \mathbf{e} \in \mathbb{Z}^m \mid \mathbf{A} \mathbf{e} = \mathbf{u} \bmod q \}. \end{split}$$

2.1.2 Discrete Gaussian Distributions. For any positive real number  $\sigma$ , any center  $\mathbf{c} \in \mathbb{Z}^m$ , and any  $\mathbf{x} \in \mathbb{Z}^m$ , we define the Gaussian distribution of  $\mathcal{D}_{\sigma,c}$  by the probability distribution function  $\rho_{\sigma,\mathbf{c}}(\mathbf{x}) := \exp(-\pi \cdot \|\mathbf{x} - \mathbf{c}\|^2/\sigma^2)$ . Furthermore, for any lattice  $\Lambda \subset \mathbb{Z}^m$ , we define  $\rho_{\sigma,\mathbf{c}}(\Lambda) := \sum_{\mathbf{x} \in \Lambda} \rho_{\sigma,\mathbf{c}}(\mathbf{x})$ . Then, the discrete

Gaussian distribution over lattice  $\Lambda$  with parameter  $(\sigma, \mathbf{c})$  is defined as follows: For any  $\mathbf{x} \in \Lambda$ ,  $\mathcal{D}_{\Lambda,\sigma,\mathbf{c}}(\mathbf{x}) := \rho_{\sigma,\mathbf{c}}(\mathbf{x})/\rho_{\sigma,\mathbf{c}}(\Lambda)$ .

2.1.3 Lattices with Trapdoors. Next, we introduce the preimage sampleable functions and lattice basis delegation technique.

- (1) TrapGen(1<sup>n</sup>, 1<sup>m</sup>, q) [4, 43]: For input  $n, m, q \in \mathbb{Z}$ , this probabilistic polynomial time (PPT) algorithm outputs a pair  $(A \in \mathbb{Z}_q^{n \times m}, T_A \in \mathbb{Z}_q^{m \times m})$ , where  $T_A$  is a basis for  $\Lambda_q^{\perp}(A)$ , such that the following property holds:  $\{A: (A, T_A) \leftarrow \text{TrapGen}(1^n, 1^m, q)\} \approx \{A: A \leftarrow \mathbb{Z}_q^{n \times m}\}$ . Here,  $T_A$  is also called a trapdoor of A.
- (2) SamplePre(A, T<sub>A</sub>, u,  $\sigma$ ) [24]: For an input matrix  $A \in \mathbb{Z}_q^{n \times m}$  and its trapdoor  $T_A \in \mathbb{Z}_q^{m \times m}$ , a vector  $\mathbf{u} \in \mathbb{Z}_q^n$ , and parameter  $\sigma \geq \|\widetilde{T_A}\| \cdot \omega(\sqrt{\log(m)})$ , this PPT algorithm outputs a sample  $\mathbf{t} \in \mathbb{Z}_q^m$  from a distribution that is statistically close to  $\mathcal{D}_{\Lambda_q^n(A),\sigma}$  such that  $A\mathbf{t} = \mathbf{u} \mod q$ .
- (3) NewBasisDel(A, R,  $T_A$ ,  $\sigma$ ) [3]: For an input matrix  $A \in \mathbb{Z}_q^{n \times m}$ , a  $\mathbb{Z}_q$ -invertible matrix R sampled from the distribution  $\mathcal{D}_{m \times m}$ , trapdoor  $T_A$ , and parameter  $\sigma \in \mathbb{R}$ , this PPT algorithm outputs a short lattice basis  $T_B$  of  $\Lambda_q^\perp(B)$ , where  $B = AR^{-1}$ .
- (4) SampleLeft(A, M, T<sub>A</sub>, u,  $\sigma$ ) [2]: For an input matrix  $A \in \mathbb{Z}_q^{n \times m}$  and its corresponding trapdoor  $T_A \in \mathbb{Z}_q^{m \times m}$ , a matrix  $M \in \mathbb{Z}_q^{n \times m_1}$ , a vector  $\mathbf{u} \in \mathbb{Z}_q^n$ , and a parameter  $\sigma \ge \|\widetilde{T_A}\| \cdot \omega(\sqrt{\log(m+m_1)})$ , this PPT algorithm outputs a sample  $\mathbf{t} \in \mathbb{Z}^{m+m_1}$  from a distribution statistically close to  $\mathcal{D}_{\Lambda_\sigma^n(\lceil A | M \rceil), \sigma}$  such that  $\lceil A | M \rceil \cdot \mathbf{t} = \mathbf{u} \mod q$ .

# 2.2 Public-key Encryption with Keyword Search

In this subsection, we recall the definition of PEKS defined by Boneh *et al.* [8]. A PEKS scheme PEKS consists of the following four algorithms:

- KeyGen(1<sup>λ</sup>): Taking as input a security parameter λ, this PPT algorithm outputs a pair of keys (pk<sub>PEKS</sub>, sk<sub>PEKS</sub>), where pk<sub>PEKS</sub> is the public key and sk<sub>PEKS</sub> is the private key.
- PEKS(pkpeks, kw): Taking as input the public key pkpeks and a keyword kw, this PPT algorithm outputs a searchable ciphertext ctpeks, kw related to the keyword kw.
- Trapdoor(sk<sub>PEKS</sub>, kw'): Taking as input the private key sk<sub>PEKS</sub> and a keyword kw', this PPT algorithm outputs a trapdoor td<sub>PEKS</sub>, kw' related to keyword kw'.
- Test(ct<sub>PEKS,kw</sub>, td<sub>PEKS,kw'</sub>): Taking as input the searchable ciphertext ct<sub>PEKS,kw</sub> and trapdoor td<sub>PEKS,kw'</sub>, this deterministic algorithm outputs 1 if ct<sub>PEKS,kw</sub> and td<sub>PEKS,kw'</sub> are related to the same keyword (*i.e.*, kw = kw'); otherwise, it outputs 0.

**Correctness.** For any security parameter  $\lambda$ , any honestly generated key pairs  $(\mathsf{pk}_{\mathsf{PEKS}}, \mathsf{sk}_{\mathsf{PEKS}})$ , any keywords kw, kw', any ciphertext  $\mathsf{ct}_{\mathsf{PEKS}}, kw \leftarrow \mathsf{PEKS}(\mathsf{pk}_{\mathsf{PEKS}}, kw)$ , and any trapdoor  $\mathsf{td}_{\mathsf{PEKS}}, kw' \leftarrow \mathsf{Trapdoor}(\mathsf{sk}_{\mathsf{PEKS}}, kw')$ , then  $\mathsf{Pr}[\mathsf{Test}(\mathsf{ct}_{\mathsf{PEKS}}, kw, \mathsf{td}_{\mathsf{PEKS}}, kw') = 1] = 1 - \mathsf{negl}(\lambda)$  when kw = kw' and  $\mathsf{Pr}[\mathsf{Test}(\mathsf{ct}_{\mathsf{PEKS}}, kw, \mathsf{td}_{\mathsf{PEKS}}, kw') = 0] = 1 - \mathsf{negl}(\lambda)$  when

 $kw \neq kw'$ .

**Ciphertext Indistinguishability of PEKS.** The CI ensures that there is no PPT adversary that can obtain any keyword information from the given challenge ciphertext, even if it can adaptively query the trapdoor oracle for any keyword, except for the challenge keyword. This security requirement is modeled by the following indistinguishability against the chosen keyword attack (IND-CKA) game of PEKS that is interacted by a challenger *C* and an adversary  $\mathcal{A}$ .

- Setup. After receiving a security parameter λ, C generates (pkpeks, skpeks) by performing the KeyGen algorithm.
   Then, it sends the public key pkpeks to A and keeps the private key skpeks secret.
- Phase 1. In this phase, A is allowed to adaptively issue queries to the trapdoor oracle polynomially many times: for any keyword kw, C generates a trapdoor td<sub>PEKS,kw</sub> by performing Trapdoor(sk<sub>PEKS</sub>, kw) and returns td<sub>PEKS,kw</sub> to A
- Challenge. After  $\mathcal{A}$  terminates the Phase 1, it outputs two challenge keywords  $kw_0^*$ ,  $kw_1^*$  to C. The restriction is that  $\mathcal{A}$  never issue these two challenge keywords to the trapdoor oracle. C then randomly chooses a bit  $b \in \{0, 1\}$  and returns the challenge ciphertext ct\* to  $\mathcal{A}$  by performing PEKS(pkpeks,  $kw_b^*$ ).
- Phase 2. A can continue to query the trapdoor oracle as in Phase 1 for any keyword kw, except for the challenge keywords (i.e., kw ∉ {kw<sub>0</sub>\*, kw<sub>1</sub>\*}).
- Guess. Finally,  $\mathcal{A}$  outputs a bit  $b' \in \{0, 1\}$  as its answer, and wins the game if b = b'.

The advantage of  ${\mathcal H}$  winning the above game is defined as

$$Adv_{\mathcal{A}}^{CI-PEKS}(\lambda) := \left| \Pr[b=b'] - \frac{1}{2} \right|.$$

Definition 2.1 (Ciphertext Indistinguishability of PEKS). A PEKS scheme is called CI (or IND-CKA) if, for any PPT adversary  $\mathcal{A}$ ,  $Adv_{\mathcal{A}}^{CI-PEKS}(\lambda)$  is negligible.

# 2.3 Labelled Public-key Encryption Scheme

A labelled public-key encryption (PKE) scheme can be viewed as the variant of PKE. As described in [1], a labelled PKE scheme PKE consists of the following three algorithms:

- KeyGen(1<sup>λ</sup>): Taking as input a security parameter λ, this
  PPT algorithm outputs a pair of keys (ek<sub>PKE</sub>, dk<sub>PKE</sub>), where
  ek<sub>PKE</sub> is the public encryption key and dk<sub>PKE</sub> is the private
  decryption key.
- Encrypt(ek<sub>PKE</sub>, label, m<sub>PKE</sub>; ρ): Taking as input the public encryption key ek<sub>PKE</sub>, a label label, a plaintext m<sub>PKE</sub>, and a randomness ρ, this PPT algorithm outputs a ciphertext ct<sub>PKE</sub>.
- Decrypt(dk<sub>PKE</sub>, label, ct<sub>PKE</sub>): Taking as input the private decryption key dk<sub>PKE</sub>, a label label, and a ciphertext ct<sub>PKE</sub>, this deterministic algorithm outputs a plaintext m<sub>PKE</sub> or ⊥.

In addition, it must to satisfy the following correctness and security

- Correctness: For any security parameter λ, any pair of keys
   (dk<sub>PKE</sub>, ek<sub>PKE</sub>) ← KeyGen(1<sup>λ</sup>), any label label, any plaintext m<sub>PKE</sub>, any randomness ρ, and any ciphertext ct<sub>PKE</sub> ←
  Encrypt(ek<sub>PKE</sub>, label, m<sub>PKE</sub>; ρ), a labelled public-key encryption scheme is correct if Pr[Decrypt(dk<sub>PKE</sub>, label, ct<sub>PKE</sub>) =
   m<sub>PKE</sub>] = 1 − negl(λ).
- IND-CPA/IND-CCA1/IND-CCA2 security: Informally, we say that a labelled public-key encryption scheme has indistinguishability against chosen-plaintext attacks (IND-CPA) if there is no adversary that can obtain any information about the challenge plaintext. Suppose that the adversary is allowed to query the decryption oracle for any ciphertext, except for the challenge ciphertext, then the scheme has indistinguishability against chosen-ciphertext attacks (IND-CCA2). Furthermore, if the IND-CCA2 security restricts the adversary from continuously querying the oracles after obtaining the challenge ciphertext, we call it IND-CCA1 security.

# 2.4 Smooth Projective Hash Functions

The SPHF was first introduced by Cramer and Shoup [17] to transform an IND-CPA secure encryption scheme into IND-CCA2 security. Informally, SPHF is defined for an NP language  $\mathcal L$  over a domain  $\mathcal X$  that contains two keyed algorithms, namely Hash and ProjHash that take as input the hashing key hk and a projection key hp, respectively. The important property of SPHF is as follows: for a word  $\chi \in \mathcal L$ , the outputs of both algorithms are indistinguishable, while for a word  $\chi \notin \mathcal L$ , the outputs of Hash algorithms are statistically indistinguishable with a random element.

Various extended definitions of SPHF are also introduced to achieve password-based authenticated key exchange schemes [10, 19, 23, 25, 29, 32]. In this work, we focused on the stronger type of SPHF, called "word-independent" SPHF defined by Katz and Vaikuntanathan [33, 34]. Compared with general SPHF, the ProjKG algorithm in word-independent SPHF does not require a word as its input. The following formally define the languages and word-independent SPHF.

We first consider a family of languages  $(\mathcal{L}_{lpar,ltrap})_{lpar,ltrap}$  indexed by some language parameter lpar and some language trapdoor ltrap, together with a family of NP language  $(\widetilde{\mathcal{L}}_{lpar})_{lpar}$  indexed by some parameter lpar, with witness relation  $\widetilde{\mathcal{H}}_{lpar}$ , such that  $\widetilde{\mathcal{L}}_{lpar} = \{\chi \in \mathcal{X}_{lpar} \mid \exists \omega, \widetilde{\mathcal{K}}_{lpar}(\chi, \omega) = 1\} \subseteq (\mathcal{L}_{lpar,ltrap}) \subseteq \mathcal{X}_{lpar}$ , where  $(\mathcal{X}_{lpar})_{lpar}$  is a family of sets and the parameter lpar is generated by a polynomial-time algorithm Setup.lpar $(1^{\lambda})$  for some security parameter  $\lambda$ . We suppose that the membership in  $\mathcal{X}_{lpar}$  and  $\widetilde{\mathcal{K}}_{lpar}$  can be checked in polynomial time by the given lpar, and that the membership in  $\mathcal{L}_{lpar,ltrap}$  by the given lpar and ltrap.

Then, let  $(\mathcal{L}_{lpar} \subseteq \mathcal{L}_{lpar,ltrap} \subseteq \mathcal{X}_{lpar})_{lpar,ltrap}$  be the languages defined as above. An approximate word-independent SPHF scheme SPHF for these languages consists of the following four algorithms:

- HashKG(lpar): Taking as input a language parameter lpar, this PPT algorithm outputs a hashing key hk.
- ProjKG(hk, lpar): Taking as input a hashing key hk and the language parameter lpar, this PPT algorithm outputs a projection key hp.

- Hash(hk, lpar,  $\chi$ ): Taking as input a hashing key hk, the language parameter lpar and a word  $\chi \in \mathcal{X}_{lpar}$ , this deterministic algorithm outputs a hash value  $H \in \{0,1\}^{\delta}$  for some  $\delta \in \mathbb{N}$ .
- ProjHash(hp, lpar,  $\chi$ ,  $\omega$ ): Taking as input a projection key hp, the language parameter lpar, a word  $\chi \in \widetilde{\mathcal{Z}}_{lpar}$ , and a witness  $\omega$  (i.e.,  $\widetilde{\mathcal{X}}(\chi,\omega)=1$ ), this deterministic algorithm outputs a projected hash value pH  $\in \{0,1\}^{\delta}$  for some  $\delta \in \mathbb{N}$ .

An approximate word-independent SPHF scheme has to fulfill the following properties:

- Approximate correctness: For a  $\in$ and its corresponding witness  $\mathscr{L}_{\mathsf{lpar}}$ we **SPHF** is  $\epsilon$ -approximate correctness if  $Pr[HD(Hash(hk, lpar, \chi), ProjHash(hp, lpar, \chi, \omega))]$  $[\epsilon \cdot \delta] \leq \text{negl}(\lambda)$ , where  $HD(\cdot, \cdot)$  outputs the Hamming distance of two input values. In addition, if an approximate SPHF is 0-correct, then it is called SPHF.
- Smoothness: For a word  $\chi \notin \widetilde{\mathcal{L}}_{lpar}$ , the hash value H is statistically indistinguishable from a random element chosen from  $\{0,1\}^{\delta}$  for some  $\delta \in \mathbb{N}$ .

In addition to these two properties, to prove the security of the proposed generic construction, we need another property called pseudo-randomness:

• Pseudo-randomness: For a word  $\chi \in \widetilde{\mathcal{Z}}_{lpar}$ , the hash value H is indistinguishable from a random element chosen from  $\{0,1\}^{\delta}$  for some  $\delta \in \mathbb{N}$ .

In fact, an (approximate word-independent) SPHF does not need this property or even satisfy it. However, if the language for the (approximate word-independent) SPHF is labelled CCA-secure ciphertext, it is easily satisfied because the ciphertexts are based on hard-on-average problems [35].

# 3 DEFINITION AND SECURITY MODELS OF PAEKS

Public-key authenticated encryption with keyword search (PAEKS), first introduced by Huang and Li [27], can be viewed as inheriting the existed PEKS scheme [8] but additionally satisfies TP. Next, we will review the definition and security requirements of PAEKS defined in [27].

# 3.1 Definition of PAEKS

A PAEKS scheme PAEKS consists of the following six algorithms:

- Setup(1<sup>λ</sup>): Taking as input a security parameter λ, this PPT algorithm outputs a public parameter pp.
- KeyGen<sub>S</sub>(pp): Taking as input the public parameter pp, this PPT algorithm outputs a pair of public/private keys (pk<sub>S</sub>, sk<sub>S</sub>) of the sender.
- Key $\operatorname{Gen}_R(\operatorname{pp})$ : Taking as input the public parameter pp, this PPT algorithm outputs a pair of public/private keys  $(\operatorname{pk}_R,\operatorname{sk}_R)$  of the receiver.
- PAEKS(pp, pk<sub>S</sub>, sk<sub>S</sub>, pk<sub>R</sub>, kw): Taking as input the public parameter pp, the public key pk<sub>S</sub> and private key sk<sub>S</sub> of the sender, the public key pk<sub>R</sub> of the receiver, and a keyword

4

- kw, this PPT algorithm outputs a searchable ciphertext  $\operatorname{ct}_{kw}$  related to the keyword kw.
- Trapdoor(pp, pk<sub>S</sub>, pk<sub>R</sub>, sk<sub>R</sub>, kw'): Taking as input the public parameter pp, the public key pk<sub>S</sub> of the sender, the public key pk<sub>R</sub> and the private key sk<sub>R</sub> of the receiver, and a keyword kw', this PPT/deterministic algorithm outputs a trapdoor td<sub>kw'</sub> related to the keyword kw'.
- Test( $\operatorname{ct}_{kw}$ ,  $\operatorname{td}_{kw'}$ ): Taking as input the searchable ciphertext  $\operatorname{ct}_{kw}$  and trapdoor  $\operatorname{td}_{kw'}$ , this algorithm outputs 1 if  $\operatorname{ct}_{kw}$  and  $\operatorname{td}_{kw'}$  are related to the same keyword (*i.e.*, kw = kw'); otherwise, it outputs 0.

**Correctness.** For any security parameter  $\lambda$ , any honestly generated key pairs of the sender  $(\mathsf{pk}_S,\mathsf{sk}_S)$  and receiver  $(\mathsf{pk}_R,\mathsf{sk}_R)$ , any keywords kw,kw', any ciphertext  $\mathsf{ct}_{kw} \leftarrow \mathsf{PAEKS}(\mathsf{pp},\mathsf{pk}_S,\mathsf{sk}_S,\mathsf{pk}_R,kw)$ , and any trapdoor  $\mathsf{td}_{kw'} \leftarrow \mathsf{Trapdoor}(\mathsf{pp},\mathsf{pk}_S,\mathsf{pk}_R,\mathsf{sk}_R,kw')$ ,  $\mathsf{Pr}[\mathsf{Test}(\mathsf{ct}_{kw},\mathsf{td}_{kw'}) = 1] = 1 - \mathsf{negl}(\lambda)$  when kw = kw' and  $\mathsf{Pr}[\mathsf{Test}(\mathsf{ct}_{kw},\mathsf{td}_{kw'}) = 0] = 1 - \mathsf{negl}(\lambda)$  when  $kw \neq kw'$ .

# 3.2 Security Requirements of PAEKS

A secure PAEKS scheme should satisfy ciphertext indistinguishability (CI) and trapdoor privacy (TP). Informally, the notion of CI, first proposed by Boneh *et al.* [8], aims to ensure that there is no PPT adversary that can obtain any knowledge of the keyword from the ciphertext. While the concept of TP, first introduced by Byun [9] in 2006, aims to ensure that there is no PPT (inside) adversary can obtain any knowledge of the keyword from the trapdoor.

These two requirements are formally modeled by the following IND-CKA game and indistinguishability against IKGA (IND-IKGA) game, respectively, interacted with a challenger C and an adversary  $\mathcal{A}$ .

#### **IND-CKA Game of PAEKS:**

- **Setup.** After receiving a security parameter  $\lambda$ , C generates the public parameter pp by executing the Setup algorithm. Then, it executes the KeyGen<sub>S</sub> and KeyGen<sub>R</sub> algorithms to obtain the public/private key pairs (pk<sub>S</sub>, sk<sub>S</sub>) and (pk<sub>R</sub>, sk<sub>R</sub>) of the sender and the receiver, respectively. Finally, it sends (pp, pk<sub>S</sub>, pk<sub>R</sub>) to  $\mathcal{A}$ .
- Phase 1. In this phase, A is allowed to adaptively issue queries to the following two oracles polynomially many times.
  - **Ciphertext Oracle**  $O_C$ : For any keyword kw, C generates a searchable ciphertext  $\operatorname{ct}_{kw}$  by performing PAEKS(pp, pk<sub>S</sub>, sk<sub>S</sub>, pk<sub>R</sub>, kw) and returns  $\operatorname{ct}_{kw}$  to  $\mathcal{A}$ .
  - **Trapdoor Oracle**  $O_T$ : For any keyword kw, C generates a trapdoor  $\operatorname{td}_{kw}$  by performing Trapdoor(pp, pk<sub>S</sub>, pk<sub>R</sub>, sk<sub>R</sub>, kw) and returns  $\operatorname{td}_{kw}$  to  $\mathcal{A}$ .
- Challenge. After  $\mathcal{A}$  terminates Phase 1, it outputs two challenge keywords  $kw_0^*, kw_1^*$  to C. The restriction is that  $\mathcal{A}$  never issue the queries to  $O_C$  and  $O_T$  for these two challenge keywords. C then randomly chooses a bit  $b \in \{0, 1\}$  and returns the challenge ciphertext  $\mathsf{ct}^*$  to  $\mathcal{A}$  by performing PAEKS(pp, pkS, sk $_S$ , pk $_R$ ,  $kw_b^*$ ).

- Phase 2. A can continue to query the oracles as in Phase 1 for any keyword kw, except for the challenge keywords (i.e., kw ∉ {kw<sub>0</sub>\*, kw<sub>1</sub>\*}).
- Guess. Finally,  $\mathcal{A}$  outputs a bit  $b' \in \{0, 1\}$  as its answer and wins the game if b = b'.

The advantage of  $\mathcal A$  winning the above game is defined as

$$Adv_{\mathcal{A}}^{CI-PAEKS}(\lambda) := \left| \Pr[b = b'] - \frac{1}{2} \right|.$$

Definition 3.1 (Ciphertext Indistinguishability of PAEKS). A PAEKS scheme satisfies CI (or called IND-CKA secure) if, for any PPT adversary  $\mathcal{A}$ ,  $Adv_{\mathcal{A}}^{CI-PAEKS}(\lambda)$  is negligible.

#### **IND-IKGA Game of PAEKS:**

- **Setup.** Like the **IND-CKA game**, *C* generates the public parameter pp and public/private key pairs (pk<sub>S</sub>, sk<sub>S</sub>) and (pk<sub>R</sub>, sk<sub>R</sub>) of the sender and the receiver. Then, it sends (pp, pk<sub>S</sub>, pk<sub>R</sub>) to  $\mathcal{A}$ .
- Phase 1. Like the IND-CKA game, A is allowed to adaptively issue queries to O<sub>C</sub> and O<sub>T</sub> polynomially many times.
- Challenge. After  $\mathcal{A}$  terminates Phase 1, it outputs two challenge keywords  $kw_0^*, kw_1^*$  to C. The restriction is that  $\mathcal{A}$  never issue the queries to  $O_C$  and  $O_T$  for these two challenge keywords. C then randomly chooses a bit  $b \in \{0,1\}$  and returns the challenge trapdoor  $\mathrm{td}^*$  to  $\mathcal{A}$  by performing Trapdoor(pp, pk<sub>S</sub>, pk<sub>R</sub>, sk<sub>R</sub>,  $kw_b^*$ ).
- Phase 2. A can continue to query the oracles as in Phase 1 for any keyword kw, except for the challenge keywords (i.e., kw ∉ {kw<sub>0</sub><sup>\*</sup>, kw<sub>1</sub><sup>\*</sup>}).
- Guess. Finally,  $\mathcal{A}$  outputs a bit  $b' \in \{0, 1\}$  as its answer and wins the game if b = b'.

The advantage of  ${\mathcal A}$  winning the above game is defined as

$$Adv_{\mathcal{A}}^{TP-PAEKS}(\lambda) := \left| \Pr[b = b'] - \frac{1}{2} \right|.$$

Definition 3.2 (Trapdoor Privacy of PAEKS). A PAEKS scheme satisfies TP (or called IND-IKGA secure) if, for any PPT adversary  $\mathcal{A}$ ,  $Adv_{\mathcal{A}}^{TP-PAEKS}(\lambda)$  is negligible.

To enhance the security requirements of PAEKS, Qin et al. [49] introduced the notion called multi-ciphertext indistinguishability (MCI). This notion aims to ensure that there is no PPT adversary that can distinguish two tuples of challenge ciphertexts. In addition, Pan and Li [48] considered a concept similar to TP, called multi-trapdoor privacy (MTP), to ensure that there is no PPT adversary that can distinguish two tuples of challenge trapdoors. Although we do not consider multi-setting of the security requirements as in [49] and [48], we introduce Theorem 3.3 to show that if the PAEKS and Trapdoor algorithms of a secure PAEKS scheme are probabilistic, then this scheme satisfies MCI and MTP.

THEOREM 3.3. Suppose that a PAEKS scheme satisfies CI and its PAEKS algorithm is probabilistic, then the PAEKS scheme satisfies MCI. Similarly, suppose that a PAEKS scheme satisfies TP and its Trapdoor algorithm is probabilistic, then the PAEKS scheme satisfies MTP.

PROOF. As the part of TP is similar to CI, we only prove the part of CI. Suppose that an adversary  $\mathcal{A}$  can break the MCI of a PAEKS

scheme, then there is a challenger C who can use  $\mathcal A$  as the black box algorithm to break the CI of the same PAEKS scheme.

- Setup. Given a tuple of public information (pp, pk<sub>S</sub>, pk<sub>R</sub>),
   C passes this information to A.
- **Phase 1.** On receiving any ciphertext query or trapdoor query for a keyword kw from  $\mathcal{A}$ ,  $\mathcal{C}$  queries  $\mathcal{O}_{\mathcal{C}}$  for the ciphertext query and queries  $\mathcal{O}_{\mathcal{T}}$  for trapdoor query. Then, it returns the answer to  $\mathcal{A}$ .
- Challenge. After receiving two tuples of challenge keywords  $(kw_{0,1}^*, \dots, kw_{0,n}^*)$  and  $(kw_{1,1}^*, \dots, kw_{1,n}^*)$ , C performs the following steps. It randomly chooses a tuple  $(kw_{0,i}^*, kw_{1,i}^*)$  for some i such that  $kw_{0,i}^* \neq kw_{1,i}^*$ . Then, it takes this tuple as its challenge keyword and receives a challenge ciphertext ct\*. In addition, it randomly chooses n-1 elements  $(r_1, \dots, r_{i-1}, r_{i+1}, \dots, r_n)$  from the output space of the PAEKS algorithm. Finally, it returns  $(r_1, \dots, r_{i-1}, \operatorname{ct}^*, r_{i+1}, \dots, r_n)$  as the challenge ciphertext for  $\mathcal{A}$ .
- **Phase 2.**  $\mathcal{A}$  can continue to query the oracles as in **Phase 1** for any keyword kw, except for the challenge keywords (*i.e.*,  $kw \neq kw_{i,j}^*$ ) for  $i \in \{0,1\}$  and  $j \in \{1,n\}$ .
- Guess. A finally outputs a bit b', then C takes A's answer as its answer.

As ct\* is C's challenge ciphertext and the PAEKS algorithm is probabilistic, for the view of  $\mathcal{A}$ ,  $(r_1, \dots, r_{i-1}, \operatorname{ct}^*, r_{i+1}, \dots, r_n)$  is the same as the n truly ciphertext. Therefore, suppose  $\mathcal{A}$ 's answer is right, then C can use  $\mathcal{A}$ 's answer to break the CI of the PAEKS scheme.

The proof for TP is the similar to that for CI, except for the challenge part. More concretely, in the part of TP, C is given a challenge trapdoor  $\mathsf{td}^*$ , instead of a challenge ciphertext  $\mathsf{ct}^*$ . In addition, C returns  $(r_1, \cdots, r_{i-1}, \mathsf{td}^*, r_{i+1}, \cdots, r_n)$  to  $\mathcal{A}$ , where  $(r_1, \cdots, r_{i-1}, r_{i+1}, \cdots, r_n)$  are randomly chosen from the output space of the Trapdoor algorithm. Based on the above description, with the answer of  $\mathcal{A}$ , C can also take  $\mathcal{A}$ 's answer as its answer. Therefore, the proof is completed.

# 4 CRYPTANALYSIS OF PREVIOUS TRAPDOOR PRIVACY SCHEMES

In this section, we cryptanalyze two lattice-based (variant) PEKS schemes proposed by Zhang *et al.* [62] at Inf. Sci. in 2019 and Zhang *et al.* [63] at IEEE Trans. Dependable Secur. Comput. in 2021, respectively. The core idea of these schemes against IKGA is to restrict the malicious adversary from adaptively generating ciphertexts for any keyword and to further test the trapdoor generated from the receiver. Although these schemes have been proven to satisfy TP (*i.e.*, the schemes are secure against IKGA), we show that there exists an adversary that can easily break the TP in polynomial time by randomly choosing keywords, because the trapdoor directly leaks the keyword information. In the following, we directly present our cryptanalysis by two lemmas. Please refer to Appendix A for Zhang *et al.*'s schemes).

LEMMA 4.1. Zhang et al.'s [63] forward-secure PEKS scheme is vulnerable to IKGA.

PROOF. Here, we show how an inside adversary  $\mathcal{A}$  can retrieve the keyword information hidden in the trapdoor. Suppose that  $\mathcal{A}$  has received a trapdoor  $\operatorname{td}_j := \mathbf{t}_{kw\parallel j}$  related to some time j and keyword kw. It tries to obtain the keyword information via the following steps:

- (1) Because  $\mathbf{t}_{kw\parallel j}$  is generated from the receiver by performing SamplePre( $\mathbf{A}_{R\parallel j}\cdot\boldsymbol{\beta}_{j}^{-1},\mathbf{T}_{kw\parallel j},\boldsymbol{\mu},\sigma$ ), we know that  $\boldsymbol{\mu}=\mathbf{A}_{R\parallel j}\cdot\boldsymbol{\beta}_{j}^{-1}\cdot\mathbf{t}_{kw\parallel j}=\mathbf{A}_{R\parallel j}\cdot H_{2}(kw\parallel j)^{-1}\cdot\mathbf{t}_{kw\parallel j}$ .
- (2) Then,  $\mathcal{A}$  randomly selects a guessed keyword kw' to test whether  $\mu \stackrel{?}{=} \mathbf{A}_{R\parallel j} \cdot H_2(kw'\parallel j)^{-1} \cdot \mathbf{t}_{kw\parallel j}$ .
- (3) If the equation in Step 2 holds,  $\mathcal{A}$  outputs kw' as its guess; otherwise,  $\mathcal{A}$  returns to Step 2 and continues to select and test other keywords.

Therefore, by a brute force attack, there is a high probability that  $\mathcal{A}$  can obtain the keyword related to the trapdoor as the keyword space is limited.

LEMMA 4.2. Zhang et al.'s [62] proxy-oriented identity-based PEKS scheme is vulnerable to IKGA.

PROOF. Let  $id_P$  and  $id_R$  be two identities of the proxy and the receiver, respectively. Here, we show that how the inside adversary  $\mathcal{A}$  can retrieve the keyword information hidden in the trapdoor. Suppose that  $\mathcal{A}$  has received a trapdoor td :=  $\mathbf{d}_{kw}$  related to some keyword kw. It tries to obtain the keyword information via the following steps:

- (1) Because  $\mathbf{d}_{kw}$  is generated from the receiver by performing SamplePre( $\mathbf{A}_{id_R} \boldsymbol{\gamma}^{-1}, \mathbf{D}_{kw}, \mathbf{v}, \delta$ ), we know that  $\mathbf{v} = \mathbf{A}_{id_R} \boldsymbol{\gamma}^{-1} \mathbf{d}_{kw}$ , where  $\boldsymbol{\gamma} = H_4(id_P || id_R || kw)$ .
- (2) Then,  $\mathcal{H}$  randomly selects a guessed keyword kw' and computes  $\gamma' = H_4(id_P || id_R || kw')$ .
- (3)  $\mathcal{A}$  tests whether  $\mathbf{v} \stackrel{?}{=} \mathbf{A}_{id_R} \boldsymbol{\gamma}'^{-1} \mathbf{d}_{kw}$ .
- (4) If the equation in Step 3 holds, A outputs kw' as its guess; otherwise, A returns to Step 2 and continues to select and test other keywords.

Therefore, by a brute force attack, there is a high probability that  $\mathcal{A}$  can obtain the keyword related to the trapdoor as the keyword space is limited.

# 5 PROPOSED GENERIC PAEKS CONSTRUCTION

In this section, we propose a generic PAEKS construction based on a secure PEKS and SPHF for the language of the labelled CCA2-secure ciphertext. In particular, we require that the underlying PEKS scheme satisfy CI and that SPHF scheme is word-independent,  $\epsilon$ -correct for some negligible  $\epsilon$ , and pseudo-random. The following describes how to obtain this generic construction.

Let PEKS = (KeyGen, PEKS, Trapdoor, Test) be a PEKS with keyword space  $\mathcal{KS}_{PEKS}$ , let PKE = (KeyGen, Encrypt, Decrypt) be a labelled public-key encryption scheme with public key space  $\mathcal{PKS}_{PKE}$  and plaintext space  $\mathcal{PS}_{PKE}$ , and let SPHF = (HashKG, ProjKG, Hash, ProjHash) be the approximate word-independent SPHF for the language of the ciphertext defined below.

**Language of Ciphertext.** Let (lpar, ltrap) =  $(ek_{PKE}, dk_{PKE})$ , where  $ek_{PKE} \in \mathcal{PKS}_{PKE}$  and  $dk_{PKE}$  is its corresponding decryption key. We define the language of ciphertext as follows:

 $\widetilde{\mathcal{Z}} = \{ (label, ct_{PKE}, m_{PKE}) \mid \exists \rho, ct_{PKE} = Encrypt(ek_{PKE}, label, m_{PKE}; \rho) \};$  As the ur  $\mathcal{L} = \{ (label, ct_{PKE}, m_{PKE}) \mid Decrypt(dk_{PKE}, label, ct_{PKE}) = m_{PKE}, \}$ 

where the witness relation  $\widetilde{\mathcal{H}}$  is implicitly defined as:  $\widetilde{\mathcal{H}}((label, ct_{PKE}, m_{PKE}), \rho) = 1$  if and only if  $ct_{PKE} = Encrypt(ek_{PKE}, label, m_{PKE}; \rho)$ .

**Construction.** The whole construction is described as follows:

- Setup(1 $^{\lambda}$ ): It first generates (ekpKE, dkpKE)  $\leftarrow$  PKE.KeyGen(1 $^{\lambda}$ ). Then, it randomly chooses a plaintext mpKE  $\leftarrow$   $\mathcal{PS}_{PKE}$  and a label label  $\leftarrow$  {0, 1}\*. It also chooses two secure hash functions  $H_1: \mathcal{PKS}_{PKE} \times \mathcal{PS}_{PKE} \times \{0,1\}^* \rightarrow \mathcal{PKS}_{PKE}$  and  $H_2: \mathcal{KS}_{PEKS} \times \{0,1\}^* \rightarrow \mathcal{KS}_{PEKS}$ . In addition, it computes mpk =  $H_1$ (ekpKE, mpKE, label). Finally, it outputs the public parameter pp := ( $\lambda$ , mpk, ekpKE, mpKE, label,  $H_1, H_2$ ).
- KeyGen<sub>S</sub>(pp): It first checks whether mpk =  $H_1(ek_{PKE}, m_{PKE}, label)$ . If the equation is not satisfied, it terminates. Otherwise, it performs  $hk_S \leftarrow SPHF.HashKG(mpk)$  and  $hp_S \leftarrow SPHF.ProjKG(hk_S, mpk)$ . Then, it generates  $ct_{PKE,S} \leftarrow PKE.Encrypt(mpk, label, m_{PKE}; \rho_S)$ , where  $\rho_S$  is the witness randomly selected such that  $\widetilde{\mathcal{K}}((label, ct_{PKE,S}, m_{PKE}), \rho_S) = 1$  is satisfied. Finally, it outputs the public key  $pk_S := (hp_S, ct_{PKE,S})$  and private key  $sk_S := (hk_S, \rho_S)$  of the sender.
- $KeyGen_R(pp)$ : It first checks whether mpk  $H_1(ek_{PKE}, m_{PKE}, label)$ . If the equation is satisfied, it terminates. Otherwise, it SPHF.HashKG(mpk) and hp<sub>R</sub>  $hk_R$ SPHF.ProjKG( $hk_R$ , mpk). Then, generates  $ct_{PKE,R} \leftarrow PKE.Encrypt(mpk, label, m_{PKE}; \rho_R), where$  $\rho_R$  is the witness randomly selected such that  $\mathcal{K}((label, ct_{PKE,R}, m_{PKE}), \rho_R) = 1$  is satisfied. In addition, it generates (pk<sub>PEKS</sub>, sk<sub>PEKS</sub>)  $\leftarrow$  PEKS.KeyGen(1 $^{\lambda}$ ). Finally, it outputs the public key  $pk_R := (hp_R, ct_{PKE,R}, pk_{PEKS})$  and private key  $sk_R := (hk_R, \rho_R, sk_{PEKS})$  of the receiver.
- PAEKS(pp, pk<sub>S</sub>, sk<sub>S</sub>, pk<sub>R</sub>, kw): It runs  $H_S \leftarrow SPHF.Hash(hk_S, mpk, (ct_{PKE,R}, m_{PKE}))$  and  $pH_S \leftarrow SPHF.ProjHash(hp_R, mpk, (ct_{PKE,S}, m_{PKE}), \rho_S)$ . Then, it computes der-kw<sub>S</sub> =  $H_2(kw, H_S \oplus pH_S)$  and generates  $ct_{PKES,der-kw_S} \leftarrow PEKS.PEKS(pk_{PEKS}, der-kw_S)$ . Finally, it outputs a searchable ciphertext  $ct_{kw} := ct_{PKES,der-kw_S}$ .
- Trapdoor(pp, pk<sub>S</sub>, pk<sub>R</sub>, sk<sub>R</sub>, kw'): It runs  $H_R = SPHF.Hash(hk_R, mpk, (ct_{PKE,S}, m_{PKE}))$  and  $pH_R = SPHF.ProjHash(hp_S, mpk, (ct_{PKE,R}, m_{PKE}), \rho_R)$ . Then, it computes der-kw'<sub>R</sub> =  $H_2(kw', H_R \oplus pH_R)$  and generates  $td_{PEKS,der-kw'_R} \leftarrow PEKS.Trapdoor(sk_{PEKS}, der-kw'_R)$ . Finally, it outputs a trapdoor  $td_{kw'} := td_{PEKS,der-kw_R}$ .
- Test(pp,  $\operatorname{ct}_{kw}$ ,  $\operatorname{td}_{kw'}$ ): It outputs the result of PEKS.Test( $\operatorname{ct}_{kw}$ ,  $\operatorname{td}_{kw'}$ ).

**Correctness.** Suppose that the public parameter pp and the public/private key pairs  $(pk_S, sk_S)$ ,  $(pk_R, sk_R)$  are honestly generated.

Let  $\operatorname{ct}_{kw}$  be the searchable ciphertext related with the keyword kw generated by the sender, and  $\operatorname{td}_{kw'}$  be the trapdoor related with the keyword kw' generated by the receiver.

As the underlying SPHF is  $\epsilon$ -correct for some  $\epsilon = \text{negl}(\lambda)$ , it follows that

```
\begin{aligned} &\mathsf{H}_S = \mathsf{SPHF}.\mathsf{Hash}(\mathsf{hk}_S, \mathsf{mpk}, (\mathsf{ct}_{\mathsf{PKE},R}, \mathsf{m}_{\mathsf{PKE}})) \\ &= \mathsf{SPHF}.\mathsf{ProjHash}(\mathsf{hp}_S, \mathsf{mpk}, (\mathsf{ct}_{\mathsf{PKE},R}, \mathsf{m}_{\mathsf{PKE}}), \rho_R) = \mathsf{pH}_R; \\ &\mathsf{H}_R = \mathsf{SPHF}.\mathsf{Hash}(\mathsf{hk}_R, \mathsf{mpk}, (\mathsf{ct}_{\mathsf{PKE},S}, \mathsf{m}_{\mathsf{PKE}})) \\ &= \mathsf{SPHF}.\mathsf{ProjHash}(\mathsf{hp}_R, \mathsf{mpk}, (\mathsf{ct}_{\mathsf{PKE},S}, \mathsf{mp}_{\mathsf{KE}}), \rho_S) = \mathsf{pH}_S. \end{aligned}
```

Therefore,  $\mathsf{H}_S \oplus \mathsf{pH}_S = \mathsf{H}_R \oplus \mathsf{pH}_R$  holds. Clearly, if kw = kw', then der-kw $_S = H_2(kw,\mathsf{H}_S \oplus \mathsf{pH}_S) = H_2(kw',\mathsf{H}_R \oplus \mathsf{pH}_R) = \mathsf{der}\mathsf{-kw'}_R$ , and therefore,  $\mathsf{ct}_{\mathsf{PKES}},\mathsf{der}\mathsf{-kw}_S$  and  $\mathsf{td}_{\mathsf{PEKS}},\mathsf{der}\mathsf{-kw'}_R$  are related to the same extended keyword. As the underlying PEKS scheme is correct, PAEKS.Test(pp,  $\mathsf{ct}_{kw}, \mathsf{td}_{kw'}) = 1$  holds with overwhelming probability. In contrast, if  $kw \neq kw'$ , then  $\mathsf{der}\mathsf{-kw}_S = H_2(kw,\mathsf{H}_S \oplus \mathsf{pH}_S) \neq H_2(kw',\mathsf{H}_R \oplus \mathsf{pH}_R) = \mathsf{der}\mathsf{-kw'}_R$ , and therefore,  $\mathsf{ct}_{\mathsf{PKES}},\mathsf{der}\mathsf{-kw}_S$  and  $\mathsf{td}_{\mathsf{PEKS}},\mathsf{der}\mathsf{-kw'}_R$  are related to different extended keywords. Consequently, PAEKS.Test(pp,  $\mathsf{ct}_{kw}, \mathsf{td}_{kw'}) = 0$  holds with overwhelming probability.

**Security Analysis.** Below, we detail the rigorous security proofs of the proposed generic construction. By adopting the sequence-of-games strategy, Theorem 5.1 and Theorem 5.2 indicate that the construction satisfies CI and TP under the standard model, respectively. More concretely, we construct a sequence of games: the first game is identical to the real attack game and  $\mathcal A$  can only distinguish these games with a negligible advantage. For simplicity, let  $Adv_{\mathcal A}^{\mathbf{Game}_i}(\lambda)$  denote the advantage of  $\mathcal A$  in game  $\mathbf{Game}_i$ , where  $i \in [0,n]$ . Furthermore, Theorem 5.3 shows that the proposed construction satisfies MCI and MTP.

THEOREM 5.1. The proposed generic PAEKS construction satisfies CI under the standard model if the underlying SPHF scheme satisfies pseudo-randomness.

PROOF. This proof consists of four games, illustrated as follows:  $Game_0$ : This game is identical to the real IND-CKA game defined in Section 3.2. Suppose that the advantage of  $\mathcal A$  in this game is defined as  $Adv_{\mathcal A}^{Game_0}(\lambda) := \epsilon$ . In addition, to simulate a real view for  $\mathcal A$ , on receiving the query for some keyword kw from  $\mathcal A$ , the challenger  $\mathcal C$  responds as follows:

- $O_C$ : For keyword kw, C computes  $\operatorname{ct}_{kw} \leftarrow \operatorname{PAEKS}(\operatorname{pp},\operatorname{pk}_S,\operatorname{sk}_S,\operatorname{pk}_R,kw)$  and returns  $\operatorname{ct}_{kw}$  to  $\mathcal{A}$ .
- $O_T$ : For keyword kw, C computes  $\operatorname{td}_{kw} \leftarrow \operatorname{Trapdoor}(\operatorname{pp},\operatorname{pk}_S,\operatorname{pk}_R,\operatorname{sk}_R,kw)$  and returns  $\operatorname{td}_{kw}$  to  $\mathcal{A}$ .

Game<sub>1</sub>: This game is identical to Game<sub>0</sub>, except for the generation of the challenge ciphertext  $ct^*$  in the Challenge phase. More concretely, instead of generating  $H_S \leftarrow SPHF.Hash(hk_S, mpk, (ct_{PKE,R}, m_{PKE}))$ , C randomly chooses  $H_S$  from the output space of the SPHF.Hash algorithm. Because of the pseudo-randomness of the underlying SPHF scheme,  $\mathcal{A}$  cannot distinguish the view between Game<sub>0</sub> and Game<sub>1</sub>. Therefore, we

obtain

$$|Adv_{\mathcal{A}}^{\mathbf{Game}_1}(\lambda) - Adv_{\mathcal{A}}^{\mathbf{Game}_0}(\lambda)| \leq \mathbf{negl}(\lambda).$$

Game<sub>2</sub>: This game further changes the generation of the challenge ciphertext ct\* in the **Challenge** phase. In this game, der-kw<sub>S</sub> is chosen from  $\mathcal{KS}_{PEKS}$ , instead of by computing der-kw<sub>S</sub>  $\leftarrow$   $H_2(kw_b^*, H_S \oplus pH_S)$  for  $b \in \{0, 1\}$ . As  $H_S$  is randomly chosen, the output of  $H_2(kw_b^*, H_S \oplus pH_S)$  is random. Therefore,  $\mathcal A$  cannot distinguish the view between  $Game_1$  and  $Game_2$ . Consequently, we obtain

$$|Adv_{\mathcal{H}}^{\mathbf{Game}_2}(\lambda) - Adv_{\mathcal{H}}^{\mathbf{Game}_1}(\lambda)| \leq \mathbf{negl}(\lambda).$$

Game<sub>3</sub>: This game is the last game. Because the challenge ciphertext  $ct^* = ct_{PKES,der-kw_S}$  is generated from PEKS.PEKS( $pk_{PEKS}$ ,  $der-kw_S$ ) and  $der-kw_S$  is now randomly chosen from  $\mathcal{KS}_{PEKS}$ , the challenge ciphertext does not contain any information about the challenge keywords ( $kw_0^*, kw_1^*$ ) given by  $\mathcal{A}$ . The only way for  $\mathcal{A}$  is to guess. Therefore, we have

$$Adv_{\mathcal{A}}^{\mathbf{Game}_3}(\lambda) = 0.$$

Finally, combining the above games, we have  $\epsilon \leq \mathbf{negl}(\lambda)$ . The proof is completed.  $\Box$ 

THEOREM 5.2. The proposed generic PAEKS construction satisfies TP under the standard model if the underlying SPHF scheme satisfies pseudo-randomness.

PROOF. This proof is similar to the proof of Theorem 5.1, again with four games.

Game<sub>0</sub>: This game is identical to the real IND-IKGA game defined in Section 3.2. Suppose that the advantage of  $\mathcal A$  in this game is defined as  $Adv_{\mathcal A}^{\mathbf{Game}_0}(\lambda) := \epsilon$ . In addition, the view simulated by the challenger C is the same as that in  $\mathbf{Game}_0$  in the proof of Theorem 5.1.

**Game**<sub>1</sub>: This game is identical to **Game**<sub>0</sub>, except for the generation of the challenge trapdoor  $\mathsf{td}^*$  in the **Challenge** phase. More concretely, instead of generating  $\mathsf{H}_R \leftarrow \mathsf{SPHF}.\mathsf{Hash}(\mathsf{hk}_R,\mathsf{mpk},(\mathsf{ct}_{\mathsf{PKE},S},\mathsf{m}_{\mathsf{PKE}})),\ C$  randomly chooses  $\mathsf{H}_R$  from the output space of the SPHF. Hash algorithm. Because of the pseudo-randomness of the underlying SPHF scheme,  $\mathcal A$  cannot distinguish the view between  $\mathsf{Game}_0$  and  $\mathsf{Game}_1$ . Therefore, we obtain

$$|Adv_{\mathcal{H}}^{\mathbf{Game}_{1}}(\lambda) - Adv_{\mathcal{H}}^{\mathbf{Game}_{0}}(\lambda)| \leq \mathbf{negl}(\lambda).$$

**Game**<sub>2</sub>: This game further changes the generation of the challenge trapdoor td\* in the **Challenge** phase. In this game, der-kw<sub>R</sub> is chosen from  $\mathcal{KS}_{PEKS}$ , instead of by computing der-kw<sub>R</sub>  $\leftarrow$   $H_2(kw_b^*, H_R \oplus pH_R)$  for  $b \in \{0, 1\}$ . As  $H_R$  is randomly chosen, the output of  $H_2(kw_b^*, H_R \oplus pH_R)$  is random. Therefore,  $\mathcal{A}$  cannot distinguish the view between  $Game_1$  and  $Game_2$ . Consequently, we obtain

$$|Adv_{\mathcal{H}}^{\mathbf{Game}_2}(\lambda) - Adv_{\mathcal{H}}^{\mathbf{Game}_1}(\lambda)| \leq \mathbf{negl}(\lambda).$$

<code>Game3</code>: This game is the last game. Because the challenge trapdoor  $td^* = td_{PKES,der-kw_R}$  is generated from PEKS.PEKS(pkpeKS, der-kw\_R) and der-kw\_R is now randomly chosen from  $\mathcal{KS}_{PEKS}$ , the challenge trapdoor does not contain any

information about the challenge keywords  $(kw_0^*, kw_1^*)$  given by  $\mathcal{A}$ . The only way for  $\mathcal{A}$  is to guess. Therefore, we have

$$Adv_{\mathcal{A}}^{\mathbf{Game}_{3}}(\lambda)=0.$$

Finally, combining the above games, we have  $\epsilon \leq \mathbf{negl}(\lambda)$ . The proof is now complete.  $\Box$ 

THEOREM 5.3. The proposed generic PAEKS construction further satisfies MCI and MTP if the PEKS and Trapdoor algorithms of the underlying PEKS scheme are probabilistic.

PROOF. In the proposed construction, the PAEKS and Trapdoor algorithms actually perform the PEKS and Trapdoor algorithms of the underlying PEKS scheme. To the best of our knowledge, for the current well-known PEKS schemes (e.g., [6, 8, 28]), the PEKS and Trapdoor algorithms are probabilistic. Hence, by combining the result of Theorem 3.3, the proposed construction satisfies MCI and MTP.

#### **6 LATTICE-BASED INSTANTIATION**

In this section, we propose the first quantum-resistant PAEKS instantiation based on lattices. This instantiation leverages three lattice-based building blocks and inherits their securities to be secure against quantum attacks. More concretely, we adopt the labelled IND-CCA2-secure PKE scheme introduced by Micciancio and Peikert [43], the word-independent SPHF introduced by Benhamouda et al. [7], and the PEKS scheme introduce by Behnia et al. [6]. Note that, for simplicity, we only provide the description of the weaker version (IND-CCA1) of the PKE scheme [43] in the following instantiation. Before introducing our instantiation, we define some important notations. Let  $\mathcal R$  be a ring and  $\mathcal U$  be a subset of  $\mathcal{R}^{\times}$  of invertible elements. In addition, let  $G = I_n \otimes g^{\top}$  be the gadget matrix defined in [43], where  $\mathbf{g}^{\top} = [1, 2, \dots, 2^k]$  and  $k = \lceil \log q \rceil - 1$ . We also define the encoding function Encode  $(\mu \in \mathbb{R}^n)$  $\{0,1\}$ ) =  $\mu \cdot (0, \dots, 0, \lceil q/2 \rceil)^{\top}$  and the deterministic rounding function  $R(x) = \lfloor 2x/q \rfloor \mod 2$ . Finally, let *h* be an injective ring homomorphism from  $\mathcal{R}$  to  $\mathbb{Z}_q^{n \times n}$ .

The whole instantiation is described as follows:

- Setup( $1^{\lambda}$ ): Given a security parameter  $\lambda$  and the parameters  $q, n, m, \sigma_1, \sigma_2, \alpha$  (set as instructed in the following parameter selection part), this algorithm first chooses  $\kappa, \rho, \ell = \operatorname{ploy}(n)$ , computes ( $\operatorname{ek}_{\mathsf{PKE}} := \mathbf{A}_0, \operatorname{dk}_{\mathsf{PKE}} := \mathbf{T} ) \leftarrow \operatorname{TrapGen}(1^n, 1^m, q)$ , and sets  $\operatorname{mpke} := \mathbf{m} = m_1 m_2 \cdots m_{\kappa} \in \{0\}^{\kappa}$ . Then, it randomly chooses element label  $:= u \leftarrow \mathcal{U}$  and two secure hash functions  $H_1 : \mathbb{Z}_q^{n \times m} \times \{0, 1\}^{\kappa} \times \mathcal{U} \to \mathbb{Z}_q^{n \times m}$ ,  $H_2 : \{1, -1\}^{\ell} \times \{0, 1\}^{\kappa} \to \{1, -1\}^{\ell}$ , and chooses an injective ring homomorphism  $h : \mathcal{R} \to \mathbb{Z}_q^{n \times m}$ . It also computes  $\operatorname{mpk} := \mathbf{A} = H_1(\mathbf{A}_0, \mathbf{m}, u) \in \mathbb{Z}_q^{n \times m}$ . Finally, it outputs  $\operatorname{pp} := (\lambda, n, m, q, \sigma_1, \sigma_2, \kappa, \rho, \ell, \operatorname{ekp_{KE}} := \mathbf{A}_0, \operatorname{mpk} := \mathbf{A}, \operatorname{mpke} := \mathbf{m}$ , label  $:= u, H_1, H_2, h$ ).
- KeyGen<sub>S</sub>(pp): Given the public parameter pp, this algorithm first checks whether  $\mathbf{A} = H_1(\mathbf{A}_0, \mathbf{m}, u)$ . Then, it computes  $\mathbf{A}_u = \mathbf{A} + [\mathbf{0}; \mathbf{G}h(u)]$ , randomly chooses a matrix  $\mathbf{h}\mathbf{k}_S := \mathbf{k}_S \leftarrow D^m_{\mathbb{Z},s}$ , and computes  $\mathbf{h}_S := \mathbf{p}_S = \mathbf{A}_u^\top \cdot \mathbf{k}_S \in \mathbb{Z}_q^n$ , where  $s \geq \eta_\epsilon(\Lambda^\perp(\mathbf{A}_u))$  for some  $\epsilon = \mathbf{negl}(n)$ . For  $i = 1, \dots, \kappa$ , it randomly chooses vectors  $\mathbf{s}_{S,i} \leftarrow \mathbb{Z}_q^n$  and  $\mathbf{e}_{S,i} \leftarrow D^m_{\mathbb{Z},t}$  (reselect  $\mathbf{e}_{S,i}$  if  $\|\mathbf{e}_{S,i}\| > 2t\sqrt{m}$ ), and computes  $\mathbf{c}_{S,i} \leftarrow \mathbf{A}_u^\top \cdot \mathbf{s}_{S,i} +$

- $\mathbf{e}_{S,i} + \mathsf{Encode}(m_i) \bmod q$ , where  $t = \sigma_1 \sqrt{m} \cdot \omega(\sqrt{\log n}$ . Finally, it outputs the public key  $\mathsf{pk}_S := (\mathsf{hp}_S := \mathsf{p}_S, \mathsf{ct}_{\mathsf{PKE},S} := \{\mathsf{c}_{S,i}\}_{i=1}^{\kappa})$  and the private key  $\mathsf{sk}_S := (\mathsf{hk}_S := \mathsf{k}_S, \rho_S := \{\mathsf{s}_{S,i}\}_{i=1}^{\kappa})$  of the sender.
- KeyGen<sub>R</sub>(pp): Given the public parameter pp, this algorithm first checks whether  $\mathbf{A} = H_1(\mathbf{A}_0, \mathbf{m}, u)$ . Then, it computes  $\mathbf{A}_u = \mathbf{A} + [\mathbf{0}; \mathbf{G}h(u)]$ , randomly chooses a matrix  $\mathbf{h}\mathbf{k}_R \coloneqq \mathbf{k}_R \leftarrow D_{\mathbb{Z},s}^m$ , and computes  $\mathbf{h}\mathbf{p}_R \coloneqq \mathbf{p}_R = \mathbf{A}_u^\top \cdot \mathbf{k}_R \in \mathbb{Z}_q^n$ , where  $s \ge \eta_\epsilon(\Lambda^\perp(\mathbf{A}_u))$  for some  $\epsilon = \mathbf{negl}(n)$ . For  $i = 1, \cdots, \kappa$ , it randomly chooses vectors  $\mathbf{s}_{R,i} \leftarrow \mathbb{Z}_q^n$  and  $\mathbf{e}_{R,i} \leftarrow D_{\mathbb{Z},t}^m$  (re-select  $\mathbf{e}_{R,i}$  if  $\|\mathbf{e}_{R,i}\| > 2t\sqrt{m}$ ), and computes  $\mathbf{c}_{R,i} \leftarrow \mathbf{A}_u^\top \cdot \mathbf{s}_{R,i} + \mathbf{e}_{R,i} + \mathrm{Encode}(m_i)$  mod q, where  $t = \sigma_1 \sqrt{m} \cdot \omega(\sqrt{\log n})$ . In addition, it generates  $(\mathbf{B}_R, \mathbf{S}_R) \leftarrow \mathrm{TrapGen}(1^n, 1^m, q)$ , and selects  $\ell + 1$  random matrices  $\mathbf{B}_{R,1}, \cdots, \mathbf{B}_{R,\ell}, \mathbf{C}_R \leftarrow \mathbf{Z}_q^{n \times m}$  and a random vector  $\mathbf{r}_R \leftarrow \mathbb{Z}_q^n$ . Finally, it outputs the public key  $\mathbf{p}\mathbf{k}_R \coloneqq (\mathbf{h}\mathbf{p}_S \coloneqq \mathbf{p}_R, \mathsf{ct}_{\mathsf{PKE},R} \coloneqq \{\mathbf{c}_{R,i}\}_{i=1}^K, \mathsf{pk}_{\mathsf{PEKS}} \coloneqq \{\mathbf{B}_R, \{\mathbf{B}_{R,i}\}_{i=1}^\ell, \mathbf{C}_R, \mathbf{r}_R\}$ ) and the private key  $\mathbf{s}\mathbf{k}_R \coloneqq (\mathbf{h}\mathbf{k}_R \coloneqq \mathbf{k}_R, \rho_R \coloneqq \{\mathbf{s}_{R,i}\}_{i=1}^K, \mathsf{sk}_{\mathsf{PEKS}} \coloneqq \mathbf{S}_R)$  of the receiver.
- PAEKS(pp, pk<sub>S</sub>, sk<sub>S</sub>, pk<sub>R</sub>, kw): Given the public parameter pp, the public key  $pk_S$  and the private key  $sk_S$  of the sender, the public key  $pk_R$  of the receiver, and a keyword  $kw \in \{1, -1\}^{\ell}$ , this algorithm run as follows. For  $i = 1, \dots, \kappa$ , it computes  $H_S := h_{S,i} = R(\mathbf{c}_{R,i}^\top \cdot \mathbf{k}_S \pmod{q})$ , computes  $pH_S := p_{S,i} = R(\mathbf{s}_{S,i}^\top \cdot \mathbf{p}_R \pmod{q})$ , and computes  $y_{S,i} = h_{S,i} \cdot p_{S,i}$ . Then, it sets  $y_S = y_{S,1} y_{S,2} \cdots y_{S,\kappa} \in \{0,1\}^{\kappa}$ . It computes der-kw<sub>S</sub> :=  $d\mathbf{k}_S = (dk_{S,1}dk_{S,2}\cdots dk_{S,\ell}) =$  $H_2(kw, y_S) \in \{1, -1\}^{\ell}$ . To generate a searchable ciphertext for the derived keyword der-kws, it runs the following steps. It computes  $\mathbf{B}_{dk} \leftarrow \mathbf{C}_R + \sum_{i=1}^{\ell} \mathbf{B}_{R,i}$  and  $\mathbf{F}_{dk} \leftarrow$  $(\mathbf{B}_R|\mathbf{B}_{dk}) \in \mathbb{Z}_q^{n \times 2m}$ . For  $j = 1, \dots, \rho$ , it performs three steps: (i) it chooses  $b_j \leftarrow \{0,1\}$ , chooses a random  $\mathbf{s}_j \leftarrow \mathbb{Z}_q^n$ and matrices  $\mathbf{R}_{ij} \leftarrow \{1,-1\}^{m \times m}$  for  $i = 1, \dots, \ell$ , and sets  $\bar{\mathbf{R}}_j \leftarrow \sum_{i=1}^\ell dk_{S,i} \mathbf{R}_{i_j} \in \{-\ell,\cdots,\ell\}^{m \times m};$  (ii) it chooses noise vectors  $x_j 
  otin _{\underline{q}}^{\underline{\Psi}_{\alpha}} \mathbb{Z}_q$  and  $y_j 
  otin _{\underline{q}}^{\underline{\Psi}_{\alpha}^m} \mathbb{Z}_q^m$ , and sets  $\mathbf{z}_j \leftarrow \bar{\mathbf{R}}_j^{\top} \mathbf{y}_j \in \mathbb{Z}_q^m$ ; (iii) it sets  $c_{0_j} \leftarrow \mathbf{r}_R^{\top} \mathbf{s}_j + x_j + b_j \lfloor q/2 \rfloor \in \mathbb{Z}_q$  and  $\mathbf{c}_{1_j} \leftarrow \mathbf{F}_{dk}^{\top} \mathbf{s}_j + \begin{bmatrix} \mathbf{y}_j \\ \mathbf{z}_j \end{bmatrix} \in \mathbb{Z}_q^{2m}$ . Finally, it outputs a searchable ciphertext  $ct_{kw} := (ct_{PEKS,der-kw_S} := \{c_{0_j}, c_{1_j}, b_j\}_{j=1}^{p}).$
- Trapdoor(pp, pk<sub>S</sub>, pk<sub>R</sub>, sk<sub>R</sub>, kw'): Given the public parameter pp, the public key pk<sub>S</sub> of the sender, the public key pk<sub>R</sub> and private key sk<sub>R</sub> of the receiver, and a keyword  $kw' \in \{1, -1\}^{\ell}$ , this algorithm runs as follows. For  $i = 1, \dots, \kappa$ , it computes  $H_R := h_{R,i} = R(\mathbf{c}_{S,i}^{\mathsf{T}} \cdot \mathbf{k}_R \pmod{q})$ , computes  $pH_R := p_{R,i} = R(\mathbf{s}_{R,i}^{\mathsf{T}} \cdot \mathbf{p}_S \pmod{q})$ , and computes  $y_{R,i} = h_{R,i} \cdot p_{R,i}$ . Then, it sets  $y_R = y_{R,1}y_{R,2}\cdots y_{R,\kappa} \in \{0, 1\}^{\kappa}$ . It computes der-kw<sub>R</sub> :=  $dk_R = (dk_{R,1}dk_{R,2}\cdots dk_{R,\ell}) = H_2(kw', y_R)$ . To generate a trapdoor ciphertext for the derived keyword der-kw<sub>R</sub>, it computes  $\mathbf{B}_{dk} \leftarrow \mathbf{C}_R + \sum_{i=1}^{\ell} \mathbf{B}_{R,i}$  and sample  $td_{PEKS,der-kw_R} := t_{dk} \leftarrow SampleLeft(\mathbf{B}_R, \mathbf{B}_{dk}, \mathbf{S}_R, \mathbf{r}_R, \sigma_2)$ . Finally, it outputs  $td_{tw'} := (td_{PEKS,der-kw_R} := t_{dk})$ .

• Test(pp, ct<sub>kw</sub>, td<sub>kw'</sub>): Given the public parameter pp, the searchable ciphertext ct<sub>kw</sub>, and the trapdoor td<sub>kw'</sub>, this algorithm runs as follows. For  $j=1,\cdots,\rho$ , it first computes  $v_j \leftarrow c_{0_j} - \mathbf{t}_{dk}\mathbf{c}_{1_j} \in \mathbb{Z}_q$ . It also checks whether  $|v_j - \lfloor q/2 \rfloor| < \lfloor q/4 \rfloor$ ; it yes, it sets  $v_j = 1$ , and otherwise, v=0. Then, If  $v_j = b_j$  for all  $j=1,\cdots,\rho$ , it outputs 1; else, it outputs 0.

**Correctness.** To ensure that the construction works correctly, there are two situations that need to be satisfies:

- If kw = kw', the sender and the receiver obtain the same derived keyword (i.e., der-kw<sub>S</sub> = der-kw<sub>R</sub>).
- If ct<sub>kw</sub> and td<sub>kw</sub> are related to the same derived keyword, then the Test algorithm outputs 1.

We first consider the first situation by Lemma 6.1 followed by the description in [7]. That is, if the norm of the first error term is less than q, then  $d\mathbf{k}_S = d\mathbf{k}_R$ .

Lemma 6.1 (Suppose the norm of the first error terms  $(\mathbf{e}_{R\,i}^{\mathsf{T}}\cdot\mathbf{k}_{S,i} \text{ and } \mathbf{e}_{S\,i}^{\mathsf{T}}\cdot\mathbf{k}_{R,i})$  is less than q, then  $d\mathbf{k}_S=d\mathbf{k}_R$ ).

PROOF. For 
$$i = 1, \dots, \kappa$$
, we have 
$$h_{S,i} = \mathsf{R}(\mathbf{c}_{R,i}^{\top} \cdot \mathbf{k}_{S,i} \pmod{q})$$

$$= \mathsf{R}((\mathbf{s}_{R,i}^{\top} \cdot \mathbf{A}_{u}) \cdot \mathbf{k}_{S,i} + \underbrace{\mathbf{e}_{R,i}^{\top} \cdot \mathbf{k}_{S,i}}_{\text{first error term}} \pmod{q})$$

$$= \mathsf{R}(\mathbf{s}_{R,i}^{\top} \cdot \mathbf{A}_{u}) \cdot \mathbf{k}_{S,i} \pmod{q}) = p_{R,i};$$

$$h_{R,i} = \mathsf{R}(\mathbf{c}_{S,i}^{\top} \cdot \mathbf{k}_{R,i} \pmod{q})$$

$$= \mathsf{R}((\mathbf{s}_{S,i}^{\top} \cdot \mathbf{A}_{u}) \cdot \mathbf{k}_{R,i} + \underbrace{\mathbf{e}_{S,i}^{\top} \cdot \mathbf{k}_{R,i}}_{\text{first error term}} \pmod{q})$$

$$= \mathsf{R}(\mathbf{s}_{S,i}^{\top} \cdot \mathbf{A}_{u}) \cdot \mathbf{k}_{R,i} \pmod{q}) = p_{S,i}.$$

Therefore, for  $i=1,\cdots,\kappa,$   $y_{S,i}=h_{S,i}\cdot p_{R,i}=h_{R,i}\cdot p_{S,i}=y_{R,i}.$  Then, we have  $y_S=y_R.$ 

As  $\mathbf{y}_S = \mathbf{y}_R$  and  $k\mathbf{w} = k\mathbf{w}'$ , we have der-kw<sub>S</sub> =  $\mathbf{dk}_S = H_2(k\mathbf{w}, \mathbf{y}_S) = H_2(k\mathbf{w}', \mathbf{y}_R) = \mathbf{dk}_R = \mathbf{der}$ -kw<sub>R</sub>.

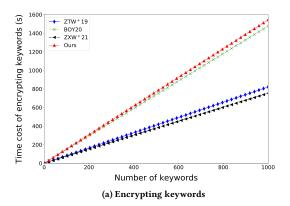
Then, we consider the second situation in which the Test algorithm will output a correct answer: For all  $j=1,\cdots,\rho$ , we have

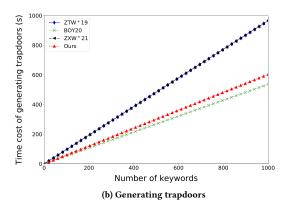
$$v_{j} = c_{0_{j}} - \mathbf{t}_{dk} \mathbf{c}_{1_{j}} = \mathbf{r}_{R}^{\top} \mathbf{s}_{j} + x_{j} + b_{j} \lfloor q/2 \rfloor - \mathbf{t}_{dk} (\mathbf{F}_{dk}^{\top} \mathbf{s}_{j} + \begin{bmatrix} \mathbf{y}_{j} \\ \mathbf{z}_{j} \end{bmatrix})$$

$$= b_{j} \lfloor q/2 \rfloor + x_{j} - \mathbf{t}_{dk}^{\top} \left[ \mathbf{y}_{j} \mathbf{z}_{j} \right].$$
second error term

According to Lemma 22 in [2], if the norm of the second error term is bounded by  $q \cdot \sigma_2 \cdot \ell \cdot m \cdot \alpha \cdot \omega(\sqrt{\log m}) + O(\ell \sigma_2 m^{3/2}) \le q/5$ , then  $b_j$  can be obtained correctly. Hence, we have  $v_j = b_j$  for  $j = 1, \dots, \rho$  if the derived keywords are the same.

**Parameter Selection.** For the system to work correctly, the parameters have the following restrictions [2, 7, 43]: (i)  $m > 5n \log q$  so TrapGen can operate [43]; (ii)  $q > \sigma_1 m^{3/2} \omega(\sqrt{\log n})$  so that  $\mathbf{y}_S = \mathbf{y}_R$  (iii)  $\alpha < [\sigma_2 \ell m \omega(\sqrt{\log m})]^{-1}$  and  $q = \Omega(\sigma_2 m^{3/2})$  so that the second error term is bounded by q/5; (iii)  $\sigma_1 = 2\sqrt{n}$  and  $q > 2\sqrt{n}/\alpha$  so that Regev's reduction [50, 51] can operate; (iv)





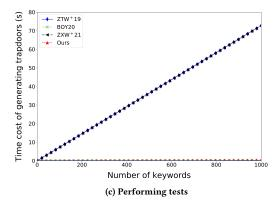


Figure 1: Comparison of Computation Costs with other Lattice-based PEKS Schemes

 $\sigma_2 > \ell \cdot m \cdot \omega(\sqrt{\log m})$  such that the security proof in [2] and SampleLeft work correctly. To achieve these requirements, we set  $m = 6n^{1+\delta}, q = m^{2.5} \cdot \omega(\sqrt{\log n}), \sigma_1 = 2\sqrt{n}, \sigma_2 = m\ell \cdot \omega(\sqrt{\log n}), \alpha = [\ell^2 m^2 \cdot \omega(\sqrt{\log n})]^{-1}$ , where  $n^\delta > \lceil \log q \rceil$ .

**Security.** The security of the proposed instantiation is directly based on the underlying schemes. As the language of Benhamouda *et al.*'s word-independent SPHF scheme [7] is for the ciphertext of the labelled IND-CCA2 PKE scheme [43], the word of the scheme is a ciphertext. Therefore, this SPHF trivially satisfies pseudorandomness. In addition, the PEKS and Trapdoor algorithms in Behnia *et al.*'s PEKS scheme [6] are probabilistic. On the basis of Theorem 5.3, we obtain the following theorem:

THEOREM 6.2. The proposed lattice-based PAEKS scheme satisfies MCI and MTP under the standard model.

#### 7 COMPARISON

In this section, we present a comparison of our lattice-based instantiation with other PEKS/PAEKS schemes (i.e., BOC+04 [8], HL17 [27], ZTW+19 [62], QCH+20 [49], BOY20 [6], ZXW+21 [63], and LTT<sup>+</sup>21 [39]) in terms of security properties, computation complexity, computation cost, and communication cost. Table 1 presents a comparison of the seven properties of each scheme, namely CI, MCI, TP, MTP, quantum-resistance (QR), standard model (SM), and no trusted authority (NTA). As we have cryptanalyzed ZTW+19 [62] and ZTW<sup>+</sup>21 [63] in the previous section, there are only the QCH<sup>+</sup>20's [49] and LTT<sup>+</sup>21's [39] schemes satisfy TP. In addition, only LTT+21 [39] provides quantum-resistant instantiation based on the NTRU lattices. However, their solution requires an additional trusted authority to help users generate their private keys, which increases the difficulty of use in practice. To provide higher level security, we removed this requirement. In general, our instantiation is the first quantum-resistant PAEKS scheme that satisfies TP and MTP under the standard model and does not require a trusted authority.

We subsequently conducted two comparisons with three latticebased schemes (i.e., ZTW+19, BOY20, and ZXW+21) in terms of computational complexity and communication cost in Table 2 and Table 3, respectively. For simplicity, only five types of timeconsuming operations are considered, namely general multiplication  $(T_M)$ , general hash function  $(T_H)$ , SamplePre function  $(T_{SP})$ , BasisDel function  $(T_{BD})$ , and SampleLeft function  $(T_{SL})$ . In addition, Fig. 1 presents the results of the experimental simulation, where the simulation was carried out in the MATLAB language on Windows 10 Enterprise Version 1909 with Inter(R) Core(TM) i7-9700 CPU clocked at 3.00 GHz and 32GB of system memory. To achieve the 80-bit security level, we set the parameters with  $n = 256, m = 9753, q = 4096, \rho = 10, \kappa = 10, \ell = 10, \sigma_1 = 8, \sigma_2 = 8,$ where  $\rho, \kappa$  are the parameters related to the security parameter (i.e.,  $\kappa, \rho = \text{poly}(\lambda)$ ) and  $\ell$  is the length of the keyword. In addition, we adopted the internal .net classes of MATLAB, namely System. Security. Cryptography. HashAlgorithm to implement the SHA256 hash function.

As our instantiation adopted BOY20 [6] as the building block, we first analyzed the differences with BOY20 [6]. The results indicated that our instantiation only required some extra cost in terms of the computational cost. In terms of the communication cost, as our instantiation did not require additional elements to meet the required securities (e.g., TP and MTP), the communication cost was the same as that for BOY20 [6]. In contrast, although our instantiation took approximately twice as long as ZTW+19 [62] and ZXW+21 [63] to

Table 1: Comparison of security properties with those of PAEKS schemes

Schemes	CI	MCI	TP	MTP	QR	SM	NTA
BOC+04 [8]	1	1	Х	Х	Х	Х	
HL17 [27]	X	X	X	X	X	X	1
ZTW <sup>+</sup> 19 [62]	✓	✓	X	X	✓	X	X
QCH <sup>+</sup> 20 [49]	✓	✓	✓	X	X	X	1
BOY20 [6]	✓	✓	X	X	✓	✓	1
ZXW <sup>+</sup> 21 [63]	✓	✓	X	X	✓	X	1
LTT <sup>+</sup> 21 [39]	✓	✓	✓	✓	✓	×	X
Ours	✓	✓	✓	✓	✓	✓	<b>✓</b>

✓: The scheme supports the corresponding feature; X: The scheme fails in supporting the corresponding feature. SM: Standard model; QR: Quantum-resistant. NTA: No trusted authority.

Table 2: Comparison of Required Operations with those for other Lattice-based PEKS Schemes

Schemes	Ciphertext Generation	Trapdoor Generation	Testing
ZTW <sup>+</sup> 19 [62]	$2T_H + (\rho n + nm^2 + \rho nm + \rho)T_M + T_{SP}$	$T_H + nm^2 T_M + T_{BD} + T_{SP}$	$T_H + (\ell m + nm)T_M$
BOY20 [6]	$\rho(m^2 + 2nm + n + \ell + 1)T_M$	$\ell T_M + T_{SL}$	$2\rho mT_M$
ZXW <sup>+</sup> 21 [63]	$T_H + (\rho n + nm^2 + \rho nm + \rho)T_M + T_{SP}$	$T_H + nm^2 T_M + T_{BD} + T_{SP}$	$T_H + (\ell m + nm)T_M$
Ours	$T_H + (\kappa(m+n+1) + \rho(m^2 + 2nm + n + \ell + 1))T_M$	$T_H + (\kappa(m+n+1) + \ell)T_M + T_{SL}$	$2\rho mT_M$

 $\kappa, \rho$ : The parameters related to security parameter  $\lambda$ ;  $\ell$ : The length of the keyword.

 $T_M$ ,  $T_H$ ,  $T_{SP}$ ,  $T_{BD}$ , and  $T_{SL}$ : The running time of a general multiplication, general hash function, SamplePre function, BasisDel function, and SampleLeft function, respectively.

Table 3: Comparison of Communication Costs with other Lattice-based PEKS Schemes

Schemes	Ciphertext	Trapdoor	
ZTW <sup>+</sup> 19 [62]	$(\ell + m\ell + m) q $	m q	
BOY20 [6]	$\kappa( q +2m q +1)$	2m q	
ZXW <sup>+</sup> 21 [63]	$(\ell + m\ell + m) q $	m q	
Ours	$\kappa( q +2m q +1)$	2m q	

n: The parameter related to security parameter; m: Dimension; q: Modules;  $\kappa$ : The parameter related to security parameter;  $\ell$ : The length of the keyword.

generate ciphertexts, the time it took to generate trapdoors and perform tests decreased by approximately 40% and 99%, respectively. In terms of the communication cost, the ciphertext size and the trapdoor size of our instantiation were both approximately twice larger than those for ZTW<sup>+</sup>19 [62] and ZXW<sup>+</sup>21 [63]. Although the communication cost increased, we believe that this additional cost is acceptable under the trade-offs of more security and efficiency.

#### 8 CONCLUSION

In this work, we proposed a generic PAEKS construction that could transform the PEKS scheme to the PAEKS scheme by equipping a pseudo-random SPHF scheme. Our security proofs demonstrated that this construction satisfied two basic security notations—CI and TP. In addition, on the basis of our theoretical result (Theorem

3.3), we demonstrated that the construction further satisfied MCI and MTP if the PEKS algorithm and Trapdoor algorithms of the underlying PEKS scheme were probabilistic.

Furthermore, by leveraging Behnia *et al.*'s [6] lattice-based PEKS scheme, we introduced the first quantum-resistant PAEKS instantiation that not only offered privacy-preserving keyword search but also fought against multi-CKA and multi-IKGA. In a comparison with the existing quantum-resistant PEKS schemes, the results indicates that although the communication cost increased, our instantiation was safer and more suitable for environments with security concerns.

## **ACKNOWLEDGMENTS**

This research was supported by the Ministry of Science and Technology, Taiwan (ROC), under project numbers MOST 108-2218-E-004-002-MY2, MOST 109-2628-E-155-001-MY3, MOST 109-2221-E-004-011-MY3, MOST 109-3111-8-004-001-, MOST 110-2218-E-004-001-MBK, and MOST 110-2221-E-004-003-.

## REFERENCES

- Michel Abdalla, Fabrice Benhamouda, and David Pointcheval. 2015. Public-Key Encryption Indistinguishable Under Plaintext-Checkable Attacks. In PKC.
- Shweta Agrawal, Dan Boneh, and Xavier Boyen. 2010. Efficient Lattice (H)IBE in the Standard Model. In EUROCRYPT.
- [3] Shweta Agrawal, Dan Boneh, and Xavier Boyen. 2010. Lattice Basis Delegation in Fixed Dimension and Shorter-Ciphertext Hierarchical IBE. In CRYPTO.
- [4] Joël Alwen and Chris Peikert. 2011. Generating Shorter Bases for Hard Random Lattices. Theory Comput. Syst. 48, 3 (2011), 535–553.
- [5] Joonsang Baek, Reihaneh Safavi-Naini, and Willy Susilo. 2008. Public key encryption with keyword search revisited. In ICCSA.

- [6] Rouzbeh Behnia, Muslum Ozgur Ozmen, and Attila Altay Yavuz. 2020. Lattice-Based Public Key Searchable Encryption from Experimental Perspectives. IEEE Trans. Dependable Secur. Comput. 17, 6 (2020), 1269–1282.
- [7] Fabrice Benhamouda, Olivier Blazy, Léo Ducas, and Willy Quach. 2018. Hash Proof Systems over Lattices Revisited. In PKC.
- [8] Dan Boneh, Giovanni Di Crescenzo, Rafail Ostrovsky, and Giuseppe Persiano. 2004. Public Key Encryption with Keyword Search. In EUROCRYPT.
- [9] Jin Wook Byun, Hyun Suk Rhee, Hyun-A Park, and Dong Hoon Lee. 2006. Off-Line Keyword Guessing Attacks on Recent Keyword Search Schemes over Encrypted Data. In SDM.
- [10] Ran Canetti, Dana Dachman-Soled, Vinod Vaikuntanathan, and Hoeteck Wee. 2012. Efficient Password Authenticated Key Exchange via Oblivious Transfer. In PKC
- [11] Yan-Cheng Chang and Michael Mitzenmacher. 2005. Privacy Preserving Keyword Searches on Remote Encrypted Data. In ACNS.
- [12] Biwen Chen, Libing Wu, Sherali Zeadally, and Debiao He. 2019. Dual-server public-key authenticated encryption with keyword search. *IEEE Trans. Cloud Comput.* (2019).
- [13] Rongmao Chen, Yi Mu, Guomin Yang, Fuchun Guo, Xinyi Huang, Xiaofen Wang, and Yongjun Wang. 2016. Server-aided public key encryption with keyword search. IEEE Trans. Inf. Forensics Secur. 11, 12 (2016), 2833–2842.
- [14] Rongmao Chen, Yi Mu, Guomin Yang, Fuchun Guo, and Xiaofen Wang. 2015. Dual-server public-key encryption with keyword search for secure cloud storage. IEEE Trans. Inf. Forensics Secur. 11, 4 (2015), 789–798.
- [15] Rongmao Chen, Yi Mu, Guomin Yang, Fuchun Guo, and Xiaofen Wang. 2015. A new general framework for secure public key encryption with keyword search. In ACISP.
- [16] Leixiao Cheng and Fei Meng. 2021. Security analysis of Pan et al.'s "Public-key authenticated encryption with keyword search achieving both multi-ciphertext and multi-trapdoor indistinguishability". J. Syst. Archit. (2021), 102248.
   [17] Ronald Cramer and Victor Shoup. 2002. Universal Hash Proofs and a Paradigm
- [17] Ronald Cramer and Victor Shoup. 2002. Universal Hash Proofs and a Paradigm for Adaptive Chosen Ciphertext Secure Public-Key Encryption. In EUROCRYPT.
- [18] Ioannis Demertzis, Javad Ghareh Chamani, Dimitrios Papadopoulos, and Charalampos Papamanthou. 2020. Dynamic Searchable Encryption with Small Client Storage.. In NDSS.
- [19] Pierre-Alain Dupont, Julia Hesse, David Pointcheval, Leonid Reyzin, and Sophia Yakoubov. 2018. Fuzzy Password-Authenticated Key Exchange. In EUROCRYPT.
- [20] Keita Emura. 2017. A generic construction of secure-channel free searchable encryption with multiple keywords. In NSS.
- [21] Keita Emura, Atsuko Miyaji, Mohammad Shahriar Rahman, and Kazumasa Omote. 2015. Generic constructions of secure-channel free searchable encryption with adaptive security. Secur. Commun. Networks 8, 8 (2015), 1547–1560.
- [22] Liming Fang, Willy Susilo, Chunpeng Ge, and Jiandong Wang. 2009. A secure channel free public key encryption with keyword search scheme without random oracle. In CANS.
- [23] Rosario Gennaro and Yehuda Lindell. 2003. A Framework for Password-Based Authenticated Key Exchange. In EUROCRYPT, Eli Biham (Ed.).
- [24] Craig Gentry, Chris Peikert, and Vinod Vaikuntanathan. 2008. Trapdoors for hard lattices and new cryptographic constructions. In STOC.
- [25] Adam Groce and Jonathan Katz. 2010. A new framework for efficient password-based authenticated key exchange. In CCS.
- [26] Debiao He, Mimi Ma, Sherali Zeadally, Neeraj Kumar, and Kaitai Liang. 2017. Certificateless public key authenticated encryption with keyword search for industrial internet of things. IEEE Trans. Ind. Informatics 14, 8 (2017), 3618–3627.
- [27] Qiong Huang and Hongbo Li. 2017. An efficient public-key searchable encryption scheme secure against inside keyword guessing attacks. Inf. Sci. 403 (2017), 1–14.
- [28] Yong Ho Hwang and Pil Joong Lee. 2007. Public Key Encryption with Conjunctive Keyword Search and Its Extension to a Multi-user System. In *Pairing*.
- [29] Stanislaw Jarecki, Hugo Krawczyk, and Jiayu Xu. 2018. OPAQUE: An Asymmetric PAKE Protocol Secure Against Pre-computation Attacks. In EUROCRYPT.
- [30] Ik Rae Jeong, Jeong Ok Kwon, Dowon Hong, and Dong Hoon Lee. 2009. Constructing PEKS schemes secure against keyword guessing attacks is possible? Comput. Commun. 32, 2 (2009), 394–396.
- [31] Peng Jiang, Yi Mu, Fuchun Guo, Xiaofen Wang, and Qiaoyan Wen. 2016. Online/offline ciphertext retrieval on resource constrained devices. *Comput. J.* 59, 7 (2016), 955–969.
- [32] Jonathan Katz and Vinod Vaikuntanathan. 2009. Smooth Projective Hashing and Password-Based Authenticated Key Exchange from Lattices. In ASIACRYPT.
- [33] Jonathan Katz and Vinod Vaikuntanathan. 2011. Round-Optimal Password-Based Authenticated Key Exchange. In TCC.
- [34] Jonathan Katz and Vinod Vaikuntanathan. 2013. Round-Optimal Password-Based Authenticated Key Exchange. J. Cryptol. 26, 4 (2013), 714–743.
- [35] Franziskus Kiefer and Mark Manulis. 2014. Distributed Smooth Projective Hashing and Its Application to Two-Server Password Authenticated Key Exchange. In ACNS.

- [36] Hongbo Li, Qiong Huang, Jian Shen, Guomin Yang, and Willy Susilo. 2019.
   Designated-server identity-based authenticated encryption with keyword search for encrypted emails. *Inf. Sci.* 481 (2019), 330–343.
   [37] Xueqiao Liu, Hongbo Li, Guomin Yang, Willy Susilo, Joseph Tonien, and Qiong
- [37] Xueqiao Liu, Hongbo Li, Guomin Yang, Willy Susilo, Joseph Tonien, and Qiong Huang. 2019. Towards enhanced security for certificateless public-key authenticated encryption with keyword search. In *ProvSec*.
- [38] Zi-Yuan Liu, Yi-Fan Tseng, Raylin Tso, Yu-Chi Chen, and Masahiro Mambo. 2021. Identity-certifying Authority-aided Identity-based Searchable Encryption Framework in Cloud System. IACR Cryptol. ePrint Arch. (2021).
- [39] Zi-Yuan Liu, Yi-Fan Tseng, Raylin Tso, Masahiro Mambo, and Yu-Chi Chen. 2021. Public-key Authenticated Encryption with Keyword Search: A Generic Construction and Its Quantum-resistant Instantiation. IACR Cryptol. ePrint Arch. (2021).
- [40] Yang Lu and Jiguo Li. 2021. Lightweight Public Key Authenticated Encryption with Keyword Search against Adaptively-Chosen-Targets Adversaries for Mobile Devices. *IEEE Trans. Mob. Comput.* (2021).
- [41] Yang Lu, Jiguo Li, and Fen Wang. 2020. Pairing-free certificate-based searchable encryption supporting privacy-preserving keyword search function for iiots. IEEE Trans. Ind. Informatics 17, 4 (2020), 2696–2706.
- [42] Yang Lu, Jiguo Li, and Yichen Zhang. 2019. Secure channel free certificate-based searchable encryption withstanding outside and inside keyword guessing attacks. IEEE Trans. Serv. Comput. (2019).
- [43] Daniele Micciancio and Chris Peikert. 2012. Trapdoors for Lattices: Simpler, Tighter, Faster, Smaller. In EUROCRYPT.
- [44] Tarik Moataz and Abdullatif Shikfa. 2013. Boolean symmetric searchable encryption. In ASIACCS.
- [45] Mahnaz Noroozi and Ziba Eslami. 2019. Public key authenticated encryption with keyword search: revisited. IET Inf. Secur. 13, 4 (2019), 336–342.
- [46] Simon Oya and Florian Kerschbaum. 2021. Hiding the access pattern is not enough: Exploiting search pattern leakage in searchable encryption. In USENIX Security.
- [47] Nasrollah Pakniat, Danial Shiraly, and Ziba Eslami. 2020. Certificateless authenticated encryption with keyword search: Enhanced security model and a concrete construction for industrial IoT. J. Inf. Secur. Appl. 53 (2020), 102525.
- [48] Xiangyu Pan and Fagen Li. 2021. Public-key authenticated encryption with keyword search achieving both multi-ciphertext and multi-trapdoor indistinguishability. J. Syst. Archit. 115 (2021), 102075.
- [49] Baodong Qin, Yu Chen, Qiong Huang, Ximeng Liu, and Dong Zheng. 2020. Public-key authenticated encryption with keyword search revisited: Security model and constructions. *Inf. Sci.* 516 (2020), 515–528.
- [50] Oded Regev. 2005. On lattices, learning with errors, random linear codes, and cryptography. In STOC.
- [51] Oded Regev. 2009. On lattices, learning with errors, random linear codes, and cryptography. J. ACM 56, 6 (2009), 34:1–34:40.
- [52] Hyun Sook Rhee, Jong Hwan Park, Willy Susilo, and Dong Hoon Lee. 2009. Improved searchable public key encryption with designated tester. In ASIACCS.
- [53] Hyun Sook Rhee, Jong Hwan Park, Willy Susilo, and Dong Hoon Lee. 2010. Trapdoor security in a searchable public-key encryption scheme with a designated tester. J. Syst. Softw. 83, 5 (2010), 763–771.
- [54] Peter W Shor. 1994. Algorithms for quantum computation: discrete logarithms and factoring. In FOCS.
- [55] Peter W Shor. 1999. Polynomial-time algorithms for prime factorization and discrete logarithms on a quantum computer. SIAM review 41, 2 (1999), 303–332.
- [56] Dawn Xiaodong Song, David A. Wagner, and Adrian Perrig. 2000. Practical Techniques for Searches on Encrypted Data. In IEEE S&P.
- [57] Shi-Feng Sun, Xingliang Yuan, Joseph K Liu, Ron Steinfeld, Amin Sakzad, Viet Vo, and Surya Nepal. 2018. Practical backward-secure searchable encryption from symmetric puncturable encryption. In CCS.
- [58] Tatsuya Suzuki, Keita Emura, and Toshihiro Ohigashi. 2018. A generic construction of integrated secure-channel free PEKS and PKE. In ISPEC.
- [59] Tatsuya Suzuki, Keita Emura, and Toshihiro Ohigashi. 2019. A generic construction of integrated secure-channel free PEKS and PKE and its application to EMRs in cloud storage. Journal of medical systems 43, 5 (2019), 1–15.
- [60] Lei Xu, Xingliang Yuan, Ron Steinfeld, Cong Wang, and Chungen Xu. 2019. Multiwriter searchable encryption: An LWE-based realization and implementation. In ASIACCS.
- [61] Peng Xu, Hai Jin, Qianhong Wu, and Wei Wang. 2012. Public-key encryption with fuzzy keyword search: A provably secure scheme under keyword guessing attack. IEEE Transactions on computers 62, 11 (2012), 2266–2277.
- [62] Xiaojun Zhang, Yao Tang, Huaxiong Wang, Chunxiang Xu, Yinbin Miao, and Hang Cheng. 2019. Lattice-based proxy-oriented identity-based encryption with keyword search for cloud storage. *Inf. Sci.* 494 (2019), 193–207.
- [63] Xiaojun Zhang, Chunxiang Xu, Huaxiong Wang, Yuan Zhang, and Shixiong Wang. 2021. FS-PEKS: Lattice-Based Forward Secure Public-Key Encryption with Keyword Search for Cloud-Assisted Industrial Internet of Things. IEEE Trans. Dependable Secur. Comput. 18, 3 (2021), 1019–1032.

#### A ZHANG ET AL.'S PEKS SCHEMES

#### A.1 Forward-secure PEKS

Here, we briefly review Zhang *et al.*'s lattice-based forward-secure PEKS scheme [63], which consists of five algorithms.

- Setup(1 $^{\lambda}$ ): Taking as input a security parameter  $\lambda$ , it first randomly selects  $\mu \leftarrow \mathbb{Z}_q^n$  and three secure hash functions  $H_1: \mathbb{Z}_q^{n \times m} \times \{0, \cdots, \eta\} \to \mathbb{Z}_q^{m \times m}$ ,  $H_2: \{0, 1\}^{\ell_1} \times \{0, \cdots, \eta\} \to \mathbb{Z}_q^{n \times m}$ ,  $H_3: \mathbb{Z}_q^{m \times \ell} \times \{0, 1\}^{\ell} \to \mathbb{Z}_q^n$ . Then, it generates  $(A_{S\parallel 0}, T_{S\parallel 0})$  and  $(A_{R\parallel 0}, T_{R\parallel 0})$  by performing TrapGen(1 $^n$ , 1 $^m$ , q). Finally, it outputs the public parameter pp :=  $(\mu, H_1, H_2, H_3)$ , the public/private key pairs of the sender  $(\mathsf{pk}_{S,0} := \mathsf{A}_{S\parallel 0}, \mathsf{sk}_{S,0} := \mathsf{T}_{S\parallel 0})$  and the receiver  $(\mathsf{pk}_{R,0} := \mathsf{A}_{R\parallel 0}, \mathsf{sk}_{R,0} := \mathsf{T}_{R\parallel 0})$  for time period 0.
- KeyUpdate( $\operatorname{pk}_{R,i}$ ,  $\operatorname{sk}_{R,i}$ , i,j): Taking as input an input public/private key pair ( $\operatorname{pk}_{R,i}:=A_R\|_i$ ,  $\operatorname{sk}_{R,i}:=T_R\|_i$ ) of the receiver in the previous time period i and the current time period j, it computes  $R_R\|_{i\to j}=H_1(A_R\|_j)+\cdots+H_1(A_R\|_{i+1})\in\mathbb{Z}_q^{m\times m}$  and  $T_R\|_j=\operatorname{NewBasisDel}(A_R\|_i,R_R\|_{i\to j},T_R\|_i,\delta_j)$ , where  $A_R\|_j=A_R\|_i(R_R\|_{i\to j})^{-1}=A_R(R_R\|_j)^{-1}\in\mathbb{Z}_q^{n\times m}$ . Finally, it outputs the public/private key pair ( $\operatorname{pk}_{R,j}:=A_R\|_j$ ,  $\operatorname{sk}_{R,j}:=T_R\|_j$ ) of the receiver for time period j. Note that the sender can use the same steps to generate his/her public/private key pair ( $\operatorname{pk}_{S,j}:=A_S\|_j$ ,  $\operatorname{sk}_{S,j}:=T_S\|_j$ ) for time period j.
- PEKS( $pk_{S,j}$ ,  $sk_{S,j}$ ,  $pk_{R,j}$ , j, kw): Taking as input a public/private key pair ( $pk_{S,j} := A_{S\parallel j}$ ,  $sk_{S,j} := T_{S\parallel j}$ ) of the sender for time period j, the public key  $pk_{R,j} := A_{R\parallel j}$  of the receiver for time period j, the current time period j, and keyword  $kw \in \{0,1\}^{\ell_1}$ , the sender first chooses a random binary string  $\mathbf{\gamma}_j = (\gamma_{j_1}, \cdots, \gamma_{j_\ell}) \in \{0,1\}^{\ell}$ , uniform matrix  $\mathbf{B}_j \leftarrow \mathbb{Z}_q^{n \times \ell}$ , noise  $\mathbf{e}_j = (e_{j_1}, \cdots, e_{j_\ell})$ , and noise  $\mathbf{V}_j = (\mathbf{v}_{j_1}, \cdots, \mathbf{v}_{j_\ell})$ , where  $e_{j_1}, \cdots, e_{j_\ell} \leftarrow \mathbb{Z}_q$  and  $\mathbf{v}_{j_1}, \cdots, \mathbf{v}_{j_\ell} \leftarrow \mathbb{Z}_q^m$ . Then, it computes  $\mathbf{\beta}_j = H_2(kw\parallel j)$ ,  $\mathbf{c}_{j_1} = \mathbf{\mu}^{\mathsf{T}} \mathbf{B}_j + e_j + (\gamma_{j_1}, \cdots, \gamma_{j_\ell}) \lfloor q/2 \rfloor$ ,  $\mathbf{c}_{j_2} = (\mathbf{A}_{R\parallel j} \boldsymbol{\beta}_j^{-1}) \mathbf{B}_j + \mathbf{V}_j$ ; In addition, it computes  $\mathbf{h}_j = H_3(\mathbf{c}_{j_2} \parallel \mathbf{\gamma}_j) \in \mathbb{Z}_q^n$ , and generates  $\zeta_j \leftarrow \mathsf{SamplePre}(\mathbf{A}_{S\parallel j}, \mathsf{T}_{S\parallel j}, \mathbf{h}_j, \sigma_j)$ ; Finally, it outputs a searchable ciphertext  $\mathsf{ct}_j := (\mathbf{c}_{j_1}, \mathbf{c}_{j_2}, \zeta_j)$ .
- Trapdoor(pk<sub>R,j</sub>, sk<sub>R,j</sub>, j, kw): Taking as input a public/private key pair (pk<sub>R,j</sub> := A<sub>R||j</sub>, sk<sub>R,j</sub> := T<sub>R||j</sub>) of the receiver for time period j, current time period j and keyword  $kw \in \{0,1\}^{\ell_1}$ , the receiver computes  $\boldsymbol{\beta}_j = H_2(kw||j)$ ,  $T_{kw||j} \leftarrow \text{NewBasisDel}(\mathbf{A}_{R||j}, \boldsymbol{\beta}_j, T_{R||j}, \delta_j) \in \mathbb{Z}_q^{m \times m}$ ,  $\mathbf{t}_{kw||j} \leftarrow \text{SamplePre}(\mathbf{A}_{R||j}\boldsymbol{\beta}_j^{-1}, \mathbf{T}_{w||j}, \boldsymbol{\mu}, \sigma_j) \in \mathbb{Z}_q^m$ . Finally, it outputs a trapdoor  $\mathbf{td}_j := \mathbf{t}_{kw||j}$ .
- Test(ct<sub>j</sub>, td<sub>j</sub>): Taking as input a ciphertext ct<sub>j</sub> :=  $(c_{j_1}, c_{j_2}, \zeta_j)$  for time period j and trapdoor  $td_j := t_{kw||j}$  for time period j, the cloud server computes  $\gamma_j = (\gamma_{j_1}, \cdots, \gamma_{j_\ell}) \leftarrow c_{j_1} t_{w||j}^\mathsf{T} c_{j_2}$ . For  $k = 1, \cdots, \ell$ , if  $|\gamma_{j_k} \lfloor q/2 \rfloor| < \lfloor q/4 \rfloor$ , it sets  $\gamma_{j_k} = 1$ ; otherwise, it sets  $\gamma_{j_k} = 0$ . Then, it updates  $\gamma_j$ ; It also computes  $h_j = H_3(c_{j_2}||\gamma_j) \in \mathbb{Z}_q^n$ . If  $A_{S||j}\zeta_j = h_j$  and  $\zeta_j$  is distributed in  $\mathcal{D}_{\Lambda_q^{h_j}(A_{S||j}),\sigma_j}^{h_j}$ , it outputs 1; otherwise, it outputs 0.

## A.2 Proxy-oriented Identity-based PEKS

In this subsection, we review Zhang *et al.*'s proxy-oriented identity-based PEKS scheme [62], which consists of six algorithms.

- Setup( $1^{\lambda}$ ): Taking as input a security parameter  $\lambda$ , the key generator center first generates  $(A, T_A) \leftarrow \text{TrapGen}(1^n, 1^m, q)$ . Then, it selects a uniform random vector  $\mathbf{v} \leftarrow \mathbb{Z}_q^n$  and five secure cryptographic hash functions:  $H_1: \{0,1\}^{\ell_1} \to \mathbb{Z}_q^{m \times m}, H_2: \{0,1\}^{\ell_1} \times \{0,1\}^{\ell_1} \times \{0,1\}^{\ell_2} \times \mathbb{Z}_q^n \to \mathbb{Z}_q^n, H_3: \{0,1\}^{\ell_1} \times \{0,1\}^{\ell_1} \times \{0,1\}^{\ell_2} \times \mathbb{Z}_q^m \to \mathbb{Z}_q^{m \times m}, H_4: \{0,1\}^{\ell_1} \times \{0,1\}^{\ell_1} \times \{0,1\}^{\ell_1} \times \{0,1\}^{\ell_2} \to \mathbb{Z}_q^{m \times m}, \text{ and } H_5: \{0,1\}^{\ell} \times \mathbb{Z}_q^{m \times \ell} \to \mathbb{Z}_q^n.$  Finally, it outputs the public parameters pp :=  $(A, \mathbf{v}, H_1, H_2, H_3, H_4, H_5)$  and master private key msk :=  $\mathbf{T}_A$ .
- KeyExtract(msk, id): For an input the master secret key msk :=  $\mathbf{T}_{\mathbf{A}}$  and an identity  $id \in \{0,1\}^{\ell_1}$ , it computes  $\mathbf{R}_{id} = H_1(id)$  and  $\mathbf{A}_{id} = \mathbf{A}(\mathbf{R}_{id})^{-1} \in \mathbb{Z}_q^{n \times m}$ . Then, it generates  $\mathbf{T}_{id} \leftarrow \mathsf{NewBasisDel}(\mathbf{A}, \mathbf{R}_{id}, \mathbf{T}_{\mathbf{A}}, \sigma)$  and outputs the secret key sk<sub>id</sub> :=  $\mathbf{T}_{id}$  for identity id.
- Proxy-oriented key generation: This interactive PPT algorithm between a data owner  $id_O$  and a proxy  $id_P$ .  $id_O$  first generates a warrant  $w \in \{0,1\}^\ell$  according to its requirements and then selects a uniform random vector  $\mathbf{r} \leftarrow \mathbb{Z}_q^n$  and computes  $\boldsymbol{\mu} = H_2(id_O\|id_P\|w\|\mathbf{r})$ .  $id_O$  also runs  $\boldsymbol{\beta}_w \leftarrow \text{SamplePre}(\mathbf{A}_{id_O}, \mathbf{T}_{id_O}, \boldsymbol{\mu}, \delta) \in \mathbb{Z}_q^m$ . Finally,  $id_O$  sends  $(w, \mathbf{r}, \boldsymbol{\beta}_w)$  directly to  $id_P$ . Now,  $id_P$  computes  $\mathbf{R}_w = H_3(id_O\|id_P\|w\|\boldsymbol{\beta}_w)$  and  $\mathbf{T}_{pro} \leftarrow \text{NewBasisDel}(\mathbf{A}_{id_P}, \mathbf{R}_w, \mathbf{T}_{id_P}, \sigma)$ , and sets  $(\mathsf{pk}_{pro} := \mathbf{A}_{pro}, \mathsf{sk}_{pro} := \mathbf{T}_{pro})$  as the proxy-oriented public/private key pair, where  $\mathbf{A}_{pro} = \mathbf{A}_{id_P}(\mathbf{R}_w)^{-1} \in \mathbb{Z}_q^{n\times m}$ .
- IBEKS( $\mathsf{pk}_{pro}, \mathsf{sk}_{pro}, kw, id_R$ ): Taking as input the public/private key pair ( $\mathsf{pk}_{pro} := \mathsf{A}_{pro}, \mathsf{sk}_{pro} := \mathsf{T}_{pro}$ ) of the proxy-oriented a keyword  $kw \in \{0,1\}^{\ell_3}$ , and receiver's identity  $id_R$ , the proxy  $id_P$  first randomly chooses  $\mathsf{F} \in \mathbb{Z}_q^{n \times \ell}$  and a binary string  $\mathsf{\tau} = (\tau_1, \tau_2, \cdots, \tau_\ell) \in \{0,1\}^\ell$ . In addition, it samples a noise vector  $\mathsf{\eta} = (\eta_1, \eta_2, \cdots, \eta_\ell) \leftarrow \chi$  and a noise matrix  $\mathsf{S} = (\mathsf{s}_1, \cdots, \mathsf{s}_\ell) \in \mathbb{Z}_q^{m \times \ell}$ , where  $\chi$  is a Gaussian distribution. It computes  $\mathsf{\gamma} = H_4(id_P \| id_R \| kw)$ ,  $\mathsf{\xi} = (\mathsf{A}_{id_R} \mathsf{\gamma}^{-1})^\mathsf{T} \mathsf{F} + \mathsf{S}, \mathsf{\zeta} = \mathsf{v}^\mathsf{T} \mathsf{F} + \mathsf{\eta} + (\tau_1, \tau_2, \cdots, \tau_\ell) \lfloor q/2 \rfloor$ . Then, it computes  $\mathsf{h} = H_5(\mathsf{\tau} \| \mathsf{\xi})$  and  $\mathsf{\theta} \leftarrow \mathsf{SamplePre}(\mathsf{A}_{pro}, \mathsf{T}_{pro}, \mathsf{h}, \delta) \in \mathbb{Z}_q^m$ . Finally, it outputs a searchable ciphertext  $\mathsf{ct} := (\mathsf{\xi}, \mathsf{\zeta}, \mathsf{\theta})$ .
- Trapdoor(sk $_{id_R}$ , kw): Taking as input the private key sk $_{id_R} := T_{id_R}$  of the receiver  $id_R$  and a keyword  $kw \in \{0,1\}^{\ell_3}$ ,  $id_R$  first computes  $\gamma = H_4(id_P \| id_R \| kw)$  and  $D_{kw} \leftarrow \text{NewBasisDel}(A_{id_R}, \gamma, T_{id_R}, \sigma) \in \mathbb{Z}_q^{m \times m}$ . Then, it generates  $\mathbf{d}_{kw} \leftarrow \text{SamplePre}(A_{id_R} \gamma^{-1}, D_{kw}, \mathbf{v}, \delta) \in \mathbb{Z}_q^m$ , where  $A_{id_R} \gamma^{-1} \mathbf{d}_{kw} = \mathbf{v}$  is satisfied. Finally, it outputs a trapdoor  $\mathbf{td} := \mathbf{d}_{kw}$ .
- Test(pk<sub>pro</sub>, ct, td): Taking as input the proxy-oriented public key pk<sub>pro</sub> :=  $A_{pro}$ , a searchable ciphertext ct :=  $(\xi, \zeta, \theta)$ , and a trapdoor td :=  $d_{kw}$ , the cloud server computes  $\tau = (\tau_1, \tau_2, \cdots, \tau_\ell) \leftarrow \zeta d_{kw}^{\top} \xi \in \mathbb{Z}_q^{\ell}$ . For  $j = 1, \cdots, \ell$ , if  $|\tau_j \lfloor q/2 \rfloor| < \lfloor q/4 \rfloor$ , it sets  $\tau_j = 1$ ; otherwise, it sets  $\tau_j = 0$ . It updates  $\tau$  and further computes  $h = H_5(\tau || \xi)$  and checks whether the equation  $A_{pro}\theta \stackrel{?}{=} h$  holds. If the equation holds, the cloud server outputs 1; otherwise, it returns 0.