Improved Neural Aided Statistical Attack for Cryptanalysis

Yi Chen¹ and Hongbo Yu¹ *

¹ Department of Computer Science and Technology, Tsinghua University, P.R. China, chenyi19@mails.tsinghua.edu.cn

² Department of Computer Science and Technology, Tsinghua University, P.R. China, yuhongbo@mail.tsinghua.edu.cn

Abstract. At CRYPTO 2019, Gohr improved attacks on Speck32/64 using deep learning. In 2020, Chen et al. proposed a neural aided statistical attack that is more generic. Chen et's attack is based on a statistical distinguisher that covers a prepended differential transition and a neural distinguisher. When the probability of the differential transition is pq, its impact on the data complexity is $\mathcal{O}(p^{-2}q^{-2})$. In this paper, we propose an improved neural aided statistical attack based on a new concept named *Homogeneous Set*. Since partial random ciphertext pairs are filtered with the help of homogeneous sets, the differential transition's impact on the data complexity is reduced to $\mathcal{O}(p^{-1}q^{-2})$. As a demonstration, the improved neural aided statistical attacks are obtained.

Keywords: Cryptanalysis · Deep learning · Homogeneous set · Statistical attack · Speck families

1 Introduction

Background. Neural aided cryptanalysis is a refreshing cryptanalysis technique that exploits deep learning. It has attracted much attention from the last century. Rivest in [Ron91] reviewed various connections between machine learning and cryptography. Some possible directions of research in cryptanalytic applications of machine learning were also suggested. Greydanus proved that a simplified version of Enigma can be simulated by recurrent neural networks [Gre17]. At Crypto 2019, Gohr proposed a neural distinguisher and improved key recovery attack on 11-round Speck32/64 [Goh19]. This is the first work that successfully shows the capability of deep learning in conventional cryptanalysis. However, there are several constraints in the application of such an attack.

Inspired by Gohr's work, Chen et al. [CY20] proposed a neural aided statistical attack (**NASA**) that is almost as generic as the differential cryptanalysis [BS91]. Its potential has been proven with applications to round-reduced Speck and DES. **NASA** is based on a new statistical distinguisher that covers a prepended differential transition and a neural distinguisher. Based on the analysis in [CY20], the data complexity of the **NASA** is mainly affected by the differential transition. When the probability of the differential transition is $p_0 = pq$, its impact on the data complexity is $\mathcal{O}(p_0^{-2})$. This is a serious bottleneck when p_0 is very low.

Our work. In this paper, our core target is to reduce the data complexity of the **NASA**. To achieve the target, we introduce a new concept named **Homogeneous Set** which

^{*}Corresponding authors.

summarizes a common phenomenon that exists in differential cryptanalysis. If one plaintext pair passes a given differential transition, we can generate multiple plaintext pairs based on this plaintext pair. These new plaintext pairs can also pass the differential transition simultaneously. In [ER04] and [BLT20], researchers both exploited such a phenomenon, although the concrete techniques for generating new plaintext pairs are different.

Based on the new concept, we propose an improved **NASA**. The prepended differential transition $\Delta P \to \Delta S_2$ with a probability of $p_0 = p \times q$ is divided into two parts: the first part $\Delta P \to \Delta S_1$ with a probability of p, and the second part $\Delta S_1 \to \Delta S_2$ with a probability of q. Then the impact of the probability of the prepended differential transition on the data complexity can be reduced from $\mathcal{O}(p^{-2}q^{-2})$ to $\mathcal{O}(p^{-1}q^{-2})$. In order to verify the superiority of the improved **NASA**, we apply it to round-reduced Speck[BSS⁺15]. The summary of our attacks together with the previous best ones is shown in Table 1.

cipher	Distinguisher	Rounds	Complexity	Data	Source
	DD	11	$2^{46.7}$	$2^{30.1}CP$	[ALLW14]
	DD	11	2^{46}	2^{14} CP	[Din14]
	ND	11	2^{38}	$2^{14.5}CP$	[Goh19]
	SD	11	$2^{32.29}$	$2^{23.44}$ CP	[CY20]
	SD	11	$2^{26.71}$	2 ^{21.39} CP	Section 5.1
Speck32/64	DD	12	2^{51}	2^{19} CP	[Din14]
Speck52/04	ND	12	-	-	[Goh19]
	SD	12	$2^{40.35}$	$2^{27.93}$ CP	[CY20]
	SD	12	$2^{37.39}$	2 ^{24.92} CP	Section 5.2
	DD	13	2^{57}	2^{25} CP	[Din14]
	SD	13	2^{58}	$2^{28.7}$ CP	[CY20]
	SD	13	$2^{55.17}$	$2^{25.87}$ CP	Section 5.3
Speck48/72	DD	12	2^{43}	2^{43} CP	[BRV14]
Speck40/12	SD	12	$2^{44.86}$	2 ^{32.37} CP	Section 6.1
Speck48/96	DD	12	2^{43}	2^{43} CP	[BRV14]
Speck40/90	SD	12	$2^{44.86}$	2 ^{32.37} CP	Section 6.2

Table 1: Summary of key recovery attacks on round reduced Speck. DD: differential distinguisher. ND: neural distinguisher. SD: neural aided statistical distinguisher. CP: Chosen-Plaintext.

¹ Complexity is given in terms of the full decryption of the attacked cipher.

 2 Gohr also provided an attack on 12-round Speck 32/64, but the data, computation complexity were not presented in [Goh 19].

Compared with that of Chen et's attacks on Round reduced Speck32/64, the data complexity of our improved **NASA** is lower. For Speck32/64 reduced to 11, 12, 13 rounds, our attacks require lower computation complexity than previous attacks. For Speck48/X reduced to 12 rounds, the computation complexity of our attack is similar to that of previous attacks, and the data complexity is significantly reduced.

The neural distinguisher can also affect the data complexity. As we know, the target of the training of neural networks solving classification problems is to obtain an optimal classification accuracy. But Chen et al. didn't explain whether this common training target is useful for reducing the data complexity. In this paper, we also present an analysis of this issue.

Organizations. In Section 2, we will review the **NASA**. Our improvement to the differential part and the improved **NASA** are proposed in Section 3. Several practical

experiments for the verification of homogeneous sets are provided in Section 4. Then we apply the improved **NASA** to round-reduced Speck for security analysis (Section 5, 6). At last, the analysis about the training of neural distinguishers is given in Section 7.

2 Review of Neural Aided Statistical Attack [CY20]

2.1 Overview

Consider a cipher reduced to h rounds, we first review the **NASA** by taking an attack with 1-round decryption as an example. Figure 1 summarizes the general scheme of the **NASA**.

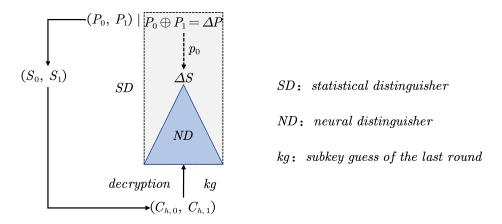


Figure 1: General scheme of the neural aided statistical attack.

NASA is based on a statistical distinguisher SD that covers a differential transition $\Delta P \rightarrow \Delta S$ and a neural distinguisher ND. The neural distinguisher is a neural network that aims at distinguishing two classes of ciphertext pairs

$$Y(C_0, C_1) = \begin{cases} 1, if \ S_0 \oplus S_1 = \Delta S\\ 0, if \ S_0 \oplus S_1 \neq \Delta S \end{cases}$$
(1)

where Y is the sample label, and ΔS is the target difference of the intermediate state. If $S_0 \oplus S_1 = \Delta S$, we denote (C_0, C_1) as a positive sample (Y = 1). Or we denote it as a negative sample (Y = 0). The neural distinguisher ND can output the posterior probability of a sample

$$Pr(Y = 1 | (C_0, C_1)) = F(C_0, C_1), \quad Pr(Y = 1 | (C_0, C_1)) \in [0, 1]$$
(2)

where $F(\cdot)$ is the posterior probability estimation function learned by ND. When $F(C_0, C_1) > 0.5$, the predicted label of the input sample is 1.

In the **NASA** setting, the adversary tests a subkey guess kg by

- 1. Randomly generate N plaintext pairs $(P_0^i, P_1^i), P_0^i \oplus P_1^i = \Delta P, i \in \{1, \dots, N\}.$
- 2. Collect corresponding N ciphertext pairs.
- 3. Decrypt N ciphertext pairs with kg.
- 4. Feed partially decrypted ciphertext pairs $(C_0^i, C_1^i), i \in \{1, \dots, N\}$ into ND.

5. Collect corresponding posterior probabilities

$$Z_i = Pr(Y = 1 | (C_0^i, C_1^i))$$

6. Calculate the following statistic T

$$T = \sum_{i=1}^{N} \phi(Z_i), \quad \phi(Z_i) = \begin{cases} 1, if \ Z_i > c \\ 0, if \ Z_i \leqslant c \end{cases}$$
(3)

where c is a posterior probability threshold that is set in advance.

When T exceeds a decision threshold t, kg is returned as a subkey candidate.

2.2 Distribution of the Statistic under Right and Wrong keys

In [CY20], Chen et al. presented a theoretical analysis about the data complexity N and the decision threshold t. We mainly review conclusions related to our work.

When the posterior probability threshold c is set, the classification over a ciphertext pair is modeled as a Bernoulli experiment. The probability that Z > c holds is stable and can be estimated experimentally. According to the key recovery process, there are three situations:

- 1. Decrypting a positive sample with the right subkey. $S_0 \oplus S_1 = \Delta S, kg = sk$.
- 2. Decrypting a positive sample with wrong subkeys. $S_0 \oplus S_1 = \Delta S, kg \neq sk$.
- 3. Decrypting negative samples. $S_0 \oplus S_1 \neq \Delta S$.

where sk is the right subkey. The probabilities of Z > c in these three situations are denoted as p_1, p_2, p_3 respectively.

Then the distributions of the statistic (formula 3) in these three situations are

$$T_{1} \sim \mathcal{N}(\mu_{1}, \sigma_{1}), \mu_{1} = N_{1} \times p_{1}, \sigma_{1} = \sqrt{N_{1} \times p_{1} \times (1 - p_{1})}$$

$$T_{2} \sim \mathcal{N}(\mu_{2}, \sigma_{2}), \mu_{2} = N_{2} \times p_{2}, \sigma_{2} = \sqrt{N_{2} \times p_{2} \times (1 - p_{2})}$$

$$T_{3} \sim \mathcal{N}(\mu_{3}, \sigma_{3}), \mu_{3} = N_{3} \times p_{3}, \sigma_{3} = \sqrt{N_{3} \times p_{3} \times (1 - p_{3})}$$
(4)

if N_1 , N_2 , N_3 are high enough. $\mathcal{N}(\mu_i, \sigma_i)$ is a normal distribution with mean μ_i and standard deviation $\sigma_i, i \in \{1, 2, 3\}$. When the probability of the differential is p_0 and N samples are collected randomly, thus $N_1 = N_2 = N \times p_0, N_3 = N(1 - p_0)$.

When the subkey guess is right, the distribution of the statistic is

$$T_r = T_1 + T_3 \sim \mathcal{N}(\mu_r, \sigma_r) \tag{5}$$

$$\mu_r = N(p_0 \times p_1 + (1 - p_0)p_3), \quad \sigma_r = \sqrt{N \times p_0 \times p_1(1 - p_1) + N(1 - p_0)p_3(1 - p_3)}$$
(6)
When the subkey guess is wrong the distribution of the statistic is

When the subkey guess is wrong, the distribution of the statistic is

$$T_w = T_2 + T_3 \sim \mathcal{N}(\mu_w, \sigma_w) \tag{7}$$

 $\mu_w = N(p_0 \times p_2 + (1-p_0)p_3), \quad \sigma_w = \sqrt{N \times p_0 \times p_2(1-p_2) + N(1-p_0)p_3(1-p_3)}$ (8) Since $p_1 \neq p_2$, these two distributions T_r, T_w are different. Then the distinguishing between two normal distributions provides a theoretical framework for calculating N and t (see Section 2.3).

Remark 1. The choice of p_2 is related to the target of the key recovery attack. For a cipher with a subkey size of L, all the 2^L subkey guesses are divided into L+1 subspaces according to the Hamming distance d_1 between sk and kg. For each specific d_1 , the probability that Z > c is denoted as $p_{2|d_1}$. If the adversary hopes that the Hamming distance between returned subkey guesses and sk doesn't exceed d, the final value of p_2 should be

$$p_2 = \max\left\{p_{2|d_1} | d_1 > d\right\} \tag{9}$$

More details about the estimation of p_2 can refer to [CY20].

2.3 Distinguishing between Two Normal Distributions

Consider two normal distributions: $\mathcal{N}(\mu_1, \sigma_1)$, and $\mathcal{N}(\mu_0, \sigma_0)$. A sample *s* is sampled from either $\mathcal{N}(\mu_1, \sigma_1)$ or $\mathcal{N}(\mu_0, \sigma_0)$. We have to decide if this sample is from $\mathcal{N}(\mu_1, \sigma_1)$ or $\mathcal{N}(\mu_0, \sigma_0)$. The decision is made by comparing the value *s* to some threshold *t*. Without loss of generality, assume that $\mu_1 > \mu_0$. If $s \ge t$, the decision is $s \in \mathcal{N}(\mu_1, \sigma_1)$. If s < t, the decision is $s \in \mathcal{N}(\mu_0, \sigma_0)$. Then there are error probabilities of two types:

$$\beta_1 = Pr \left\{ s \in \mathcal{N} \left(\mu_0, \sigma_0 \right) | s \in \mathcal{N} \left(\mu_1, \sigma_1 \right) \right\} \beta_0 = Pr \left\{ s \in \mathcal{N} \left(\mu_1, \sigma_1 \right) | s \in \mathcal{N} \left(\mu_0, \sigma_0 \right) \right\}$$
(10)

Here a condition is given on μ_1 , μ_0 , σ_1 , σ_0 such that the error probabilities are β_1 and β_0 . The proof can refer to related research [Fel68, GHPS74].

Proposition 1. For the test to have error probabilities of at most β_1 and β_0 , the parameters of the normal distribution $\mathcal{N}(\mu_1, \sigma_1)$ and $\mathcal{N}(\mu_0, \sigma_0)$ with $\mu_1 > \mu_0$ have to be such that

$$\frac{z_{1-\beta_1} \times \sigma_1 + z_{1-\beta_0} \times \sigma_0}{\mu_1 - \mu_0} = 1 \tag{11}$$

where $z_{1-\beta_1}$ and $z_{1-\beta_0}$ are the quantiles of the standard normal distribution.

2.4 Data Complexity

According to **Proposition 1**, Chen et al. presented the final conclusions about the data complexity N and the decision threshold t:

$$a_1 = p_1(1 - p_1), \quad a_2 = p_2(1 - p_2), \quad a_3 = p_3(1 - p_3)$$
 (12)

$$\sqrt{N} = \frac{z_{1-\beta_r} \times \sqrt{p_0 \times a_1 + (1-p_0)a_3} + z_{1-\beta_w} \times \sqrt{p_0 \times a_2 + (1-p_0)a_3}}{(p_1 - p_2) \times p_0}$$
(13)

$$t = \mu_r - z_{1-\beta_r}\sigma_r = \mu_w + z_{1-\beta_w}\sigma_w \tag{14}$$

The impact of p_0 on the data complexity is $\mathcal{O}(p_0^{-2})$. The impact of p_3 on the data complexity is $\mathcal{O}(p_3)$. The impact of p_1, p_2 on the data complexity is $\mathcal{O}((p_1 - p_2)^{-2})$.

3 Improved Neural Aided Statistical Attack

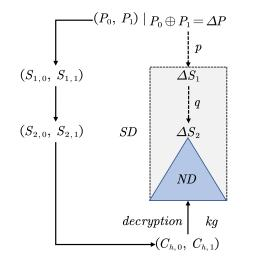
The impact of p_0 on the data complexity is $\mathcal{O}(p_0^{-2})$, which is one of the main bottlenecks for the raw **NASA** [CY20]. We will improve it by reducing the impact of the differential.

3.1 Overview

Similarly, we also take the key recovery attack with 1-round decryption as an example. Figure 2 summarizes the scheme of the improved **NASA**.

The core idea is dividing the differential transition into two parts: $\Delta P \rightarrow \Delta S_1$ with a probability of $p, \Delta S_1 \rightarrow \Delta S_2$ with a probability of q. The statistical distinguisher only covers the second part.

When we perform a key recovery attack using the statistical distinguisher, the data complexity is calculated based on q and the neural distinguisher. Let's denote the data complexity as N_1 . Now, the core task is collecting N_1 samples that satisfy the first differential transition $\Delta P \rightarrow \Delta S_1$. To solve this task, we propose a concept named **Homogeneous Set** that can be implemented via various techniques.



SD: statistical distinguisher
ND: neural distinguisher
kg: subkey guess of the last round

Figure 2: Scheme of the improved neural aided statistical attack.

Definition 1. Consider a differential transition $\Delta P \rightarrow \Delta S_1$. A homogeneous set is a special set S consisting of M plaintext pairs

$$S = \{ (P_0^0, P_1^0), \cdots, (P_0^M, P_1^M) \}, \quad P_0^i \oplus P_1^i = \Delta P, \quad i \in \{1, \cdots, M\}$$
(15)

Without loss of generality, we can assume that the M plaintext pairs are derived from (P_0^0, P_1^0) using a certain rule. After encryption, these M plaintext pairs can pass the differential transition together in a high probability if (P_0^0, P_1^0) passes the differential transition.

In [ER04], neutral bits were used to generate multiple messages that can pass a differential transition simultaneously. In [BLT20], authors divided a round reduced cipher into two independent sub-ciphers for generating multiple homogeneous plaintext pairs. Maybe there are more techniques that could be used to generate homogeneous sets. Any applicable techniques for generating homogeneous sets can be applied to our improved **NASA**. Thus we propose such a unified concept for introducing our work.

If the homogeneous set passes the first differential transition, we denote it as a **valid** homogeneous set. Or we denote it as an **invalid homogeneous set**. Then the target of gathering N_1 samples becomes gathering enough valid homogeneous sets. Now, the key recovery contains two following steps:

- 1. Data Collection:
 - (a) Randomly generate a plaintext pair $(P_0^0, P_1^0), P_0^0 \oplus P_1^0 = \Delta P$.
 - (b) Generate a homogeneous set \mathcal{S} based on (P_0^0, P_1^0) .
 - (c) Test whether S is a valid homogeneous set.
 - (d) Repeat three steps above until enough valid homogeneous sets are saved.
- 2. Perform the key recovery with gathered N_1 samples.

Since the probability that (P_0^0, P_1^0) passes the first differential $\Delta P \to \Delta S_1$ is p, intuition tells us that such a strategy can reduce the differential's impact on the total data complexity from $\mathcal{O}(p^{-2}q^{-2})$ to $\mathcal{O}(p^{-1}q^{-2})$. We will present a formal theoretical analysis about the total data complexity later. Now, we wonder how to identify valid homogeneous sets.

3.2 Identify the Valid Homogeneous Set

The valid homogeneous set can be identified by performing the **NASA**. Let's take the identification with 1-round decryption as an example, the process is

- 1. Generate a homogeneous set \mathcal{S} randomly.
- 2. Encrypt S with the attacked cipher.
- 3. Collect corresponding ciphertext pairs $(C_0^i, C_1^i), i \in \{1, \dots, M\}$.
- 4. Decrypt M ciphertext pairs with a subkey guess kg.
- 5. Feed partially decrypted ciphertext pairs into the neural distinguisher ND.
- 6. Collect the neural distinguisher's outputs and calculate the statistic T (formula (3)).

3.2.1 Distribution of the statistic under valid homogeneous sets

The probability of the differential $\Delta S_1 \to \Delta S_2$ is q. Then there are about $M \times q$ positive samples and $M \times (1-q)$ negative samples.

When kg is the right subkey, the distribution of the statistic (formula (3)) is

$$T_{V_1} = T_1 + T_3 \sim \mathcal{N}(\mu_{V_1}, \sigma_{V_1}) \tag{16}$$

$$\mu_{V_1} = M(qp_1 + (1-q)p_3), \quad \sigma_{V_1} = \sqrt{Mqp_1(1-p_1) + M(1-q)p_3(1-p_3)}$$
(17)

If kg is a wrong subkey guess, the distribution of the statistic (formula (3)) is

$$T_{V_0} = T_2 + T_3 \sim \mathcal{N}(\mu_{V_0}, \sigma_{V_0}) \tag{18}$$

$$\mu_{V_0} = M(qp_2 + (1-q)p_3), \quad \sigma_{V_0} = \sqrt{Mqp_2(1-p_2) + M(1-q)p_3(1-p_3)}$$
(19)

3.2.2 Distribution of the statistic under invalid homogeneous sets

When S is an invalid homogeneous set, the distribution of the statistic (formula (3)) is

$$T_I = T_3 \sim \mathcal{N}(\mu_I, \sigma_I) \tag{20}$$

$$\mu_I = M p_3, \quad \sigma_I = \sqrt{M p_3 (1 - p_3)}$$
(21)

3.2.3 Identify valid homogeneous sets by counting surviving subkey guesses

No matter whether the key guess kg is right or wrong, distributions of the statistic under valid and invalid homogeneous sets are different. This finding can be used to identify valid homogeneous sets.

For convenience, we can denote p_1, p_2 as the same parameter p_V . Then T_{V_1}/T_{V_0} can be represented in the same form

$$T_V \sim \mathcal{N}(\mu_V, \sigma_V)$$

$$\mu_V = M[qp_V + (1-q)p_3], \quad \sigma_V = \sqrt{Mqp_V(1-p_V) + M(1-q)p_3(1-p_3)}$$

According to **Proposition 1** in Section 2.3, the condition for distinguishing T_V and T_I is

$$\frac{z_{1-\beta_V} \times \sigma_V + z_{1-\beta_I} \times \sigma_I}{\mu_V - \mu_I} = 1$$
(22)

where

$$\beta_{V} = Pr \left\{ s \in \mathcal{N} \left(\mu_{I}, \sigma_{I} \right) | s \in \mathcal{N} \left(\mu_{V}, \sigma_{V} \right) \right\} \beta_{I} = Pr \left\{ s \in \mathcal{N} \left(\mu_{V}, \sigma_{V} \right) | s \in \mathcal{N} \left(\mu_{I}, \sigma_{I} \right) \right\}$$
(23)

For invalid homogeneous sets, the maximum probability that subkey guesses survive the **NASA** is β_I . Divide the whole subkey space into several subspaces according to the Hamming distance d_1 between the right subkey sk and key guess kg. For valid homogeneous sets, the minimum probability that subkey guesses in the target subspace (related to p_V) survive the **NASA** is $1 - \beta_V$.

Let \mathcal{K} denote the set of all possible subkey guesses

$$\mathcal{K} = \mathcal{K}_{\mathcal{R}} + \mathcal{K}_{\mathcal{W}}$$

where $\mathcal{K}_{\mathcal{R}}$ is the set of subkey guesses in the target subspace, and $\mathcal{K}_{\mathcal{W}}$ is the set of subkey guesses in other subspaces. Then the lower bound of the number of surviving subkeys is $|\mathcal{K}_{\mathcal{R}}| \times (1 - \beta_V)$ when \mathcal{S} is a valid homogeneous set. The upper bound of the number of surviving subkeys is $|\mathcal{K}| \times \beta_I$ when \mathcal{S} is an invalid homogeneous set.

By setting two proper error probabilities β_V, β_I , we can ensure the following condition always holds

$$|\mathcal{K}_{\mathcal{R}}| \times (1 - \beta_V) >> |\mathcal{K}| \times \beta_I \tag{24}$$

Then we can set another decision threshold t_S that satisfies the condition

$$|\mathcal{K}_{\mathcal{R}}| \times (1 - \beta_V) \ge t_S >> |\mathcal{K}| \times \beta_I \tag{25}$$

It's expected that we can always identify valid homogeneous sets by comparing the number of surviving subkey guesses with t_S . Algorithm 1 summarizes the concrete process of identifying valid homogeneous sets.

Algorithm 1 Identify valid homogeneous sets

Input: a homogeneous set S with a size of M (formula 23);
a statistical distinguisher that covers a differential and a neural distinguisher ND ;
the posterior probability threshold c ;
a decision threshold t_M for filtering subkey guesses;
a decision threshold t_S for identifying valid homogeneous sets.
Output: the classification of the homogeneous set S .
1: Encrypt M plaintext pairs of the homogeneous set \mathcal{S} and collect the ciphertexts;
2: Initialize a counter $cp \leftarrow 0$;
3: for each possible subkey guess kg do
4: Decrypt M ciphertext pairs with kg ;
5: Feed partially decrypted ciphertext pairs into the neural distinguisher ND ;
6: Save the outputs of the neural distinguisher, $Z_i, i \in \{1, \sim, M\}$;
7: Count the number of $Z_i > c$, and denote it as T_M ;
8: if $T_M > t_M$ then
9: $cp \leftarrow cp + 1;$
10: end if
11: end for
12: if $cp \ge t_S$ then
13: Return 1 (\mathcal{S} is a valid homogeneous set).
14: else
15: Return 0 (\mathcal{S} is an invalid homogeneous set).
16: end if

3.2.4 Further analysis about p_V

According to formula (22), the lower bound of the size of the homogeneous set M and the decision threshold t_M are

$$a_V = p_V(1 - p_V), \quad a_3 = p_3(1 - p_3)$$
 (26)

$$\sqrt{M} = \frac{z_{1-\beta_V} \times \sqrt{qa_V + (1-q)a_3} + z_{1-\beta_I} \times \sqrt{a_3}}{(p_V - p_3) \times q}$$
(27)

$$t_M = \mu_V - z_{1-\beta_V} \sigma_V = \mu_I + z_{1-\beta_I} \sigma_I \tag{28}$$

When p_V increases, M will decrease (see the following proof).

Proof.

$$\sqrt{M} = \frac{z_{1-\beta_V} \times \sqrt{qp_V(1-p_V) + (1-q)a_3 + z_{1-\beta_I} \times \sqrt{a_3}}}{(p_V - p_3) \times q}$$
$$= \frac{z_{1-\beta_V} \times \sqrt{q(1-p_V) + \frac{(1-q)a_3}{p_V} + \frac{z_{1-\beta_I} \times \sqrt{a_3}}{p_V}}}{(\sqrt{p_V} - \frac{p_3}{\sqrt{p_V}}) \times q}$$

If p_V increases, the numerator will decrease and the denominator will increase. Then M will decrease.

When the Hamming distance d_1 between the right subkey sk and subkey guess kg increases, Chen et al.[CY20] has proved that $p_{2|d_1}$ will decrease in general. But the number of subkey guesses in the subspace may increase sharply when d increases ($d \leq \frac{L}{2}$, L is the subkey size). Thus the choice of p_V is a trade-off. As long as the condition (formula (24)) holds, we advise $p_V = p_{2|d_1}$ where d_1 should be as small as possible.

3.3 Key Recovery

Now we can summarize the general model (Algorithm 2) of our improved NASA.

Algorithm 2 Model of the improved neural aided statistical attack

- **Input:** the first differential $\Delta P \rightarrow \Delta S_1$, the second differential $\Delta S_1 \rightarrow \Delta S_2$; a neural distinguisher ND built on ΔS_2 , the posterior probability threshold c; the size of homogeneous sets M, the number of samples for key recovery N_1 ; the decision threshold t for filtering wrong subkey guesses.
- **Output:** all the possible subkey guesses.
- 1: Collect $\left\lceil \frac{N_1}{M} \right\rceil$ valid homogeneous sets using Algorithm 1(Section 3.2).
- 2: Pick N_1 samples from valid homogeneous sets randomly
- 3: for each subkey guess kg do
- 4: Decrypt N_1 samples with kg.
- 5: Feed partially decrypted ciphertext pairs into *ND*.
- 6: Collect corresponding posterior probabilities $Z_i, i \in \{1, \dots, N_1\}$.
- 7: Count the number of $Z_i > c$ and denote it as tp.
- 8: if $tp \ge t$ then
- 9: save kg as a subkey candidate.
- 10: end if
- 11: end for
- 12: Test all the subkey candidates against a necessary number of plaintext-ciphertext pairs according to the unicity distance for the attacked cipher.

Algorithm 2 is the general model. If the key recovery only involves 1-round decryption, the second step can be further simplified. Since the process of finding valid homogeneous sets has already filtered wrong subkey guesses.

Before we analyze the total data complexity, there is one remaining problem. In the next, we will introduce one method for generating homogeneous sets.

3.4 Generate Homogeneous Sets Using Probabilistic Neutral Bits

Probabilistic neutral bit (**PNB**) is a typical technique for generating homogeneous sets. **PNB** is a generalized concept of the neutral bit [ER04], which is proposed for dividing the key space of stream ciphers [AFK⁺08].

The initial definition of the **PNB** is proposed for a specific scenario, which can't be directly applied to generate homogeneous sets. Thus we modify its definition so that it can be used to generate homogeneous sets. For convenience, we also make a little change about the initial form of the neutrality measure.

Definition 2. Consider a differential $P_0 \oplus P_1 = \Delta P \to S_{1,0} \oplus S_{1,1} = \Delta S_1$. Encrypt $P_0 \oplus (1 \ll j), P_1 \oplus (1 \ll j)$ and denote the difference between the resulting ciphertext pair as ΔS_{new} . The probability that ΔS_{new} conforms to ΔS_1 is the neutrality measure of the *j*-th bit of P_0, P_1 .

Algorithm 3	Computing	probabilistic	neutral bits

Input: Number of samples X, the differential $\Delta P \rightarrow \Delta S_1$, the index j **Output:** the neutrality γ_j of the *j*-th bit. 1: Initialize two counters $cp1 \leftarrow 0, cp2 \leftarrow 0$ 2: for i = 1 to X do Generate a random pair, $(P_0, P_1)|P_0 \oplus P_1 = \Delta P$ 3: if $Enc(P_0) \oplus Enc(P_1) = \Delta S_1$ then 4: $cp1 \leftarrow cp1 + 1$ 5: if $Enc(P_0 \oplus (1 \ll j)) \oplus Enc(P_1 \oplus (1 \ll j)) = \Delta S_1$ then 6: 7: $cp2 \leftarrow cp2 + 1$ 8: end if end if 9: 10: end for 11: $\gamma_j = cp2/cp1$

Let γ_j denote the neutrality of the *j*-th bit, which can be experimentally estimated using Algorithm 3. A homogeneous set S consisting of 2^m plaintext pairs can be created from a set \mathcal{B} that contains m **PNB**s. Then the probability that S is a valid homogeneous set is

$$p\prod_{j\in\mathcal{B}}\gamma_j\tag{29}$$

where p is the probability of the differential transition $\Delta P \rightarrow \Delta S_1$.

3.5 Data Complexity and the Impact of the Differential

According to the model of the improved **NASA** (Algorithm 2), the data complexity is related to three factors: the number of samples for recovering key N_1 , the size of homogeneous sets M (formula (27)), and the probability (formula (29)) that a homogeneous set is a valid homogeneous set. The value of N_1 can be calculated according to formula (13). The simplest method for generating N_1 samples is gathering $\left\lceil \frac{N_1}{M} \right\rceil$ valid homogeneous sets by running Algorithm 1 many times. Thus the total data complexity N of the improved **NASA** is

$$N = \left\lceil \frac{N_1}{M} \right\rceil \times M \times (p \times \prod_{j \in \mathcal{B}} \gamma_j)^{-1}$$
(30)

where M is present in formula (27). The impact of q on N_1 is $\mathcal{O}(q^{-2})$. As for M, we have

$$\sqrt{M} = \frac{z_{1-\beta_V} \times \sqrt{qa_V + (1-q)a_3} + z_{1-\beta_I} \times \sqrt{a_3}}{(p_V - p_3) \times q}$$

$$\propto \frac{z_{1-\beta_V} \times \sqrt{qa_V + (1-q)a_3} + z_{1-\beta_I} \times \sqrt{a_3}}{q}$$

$$\Rightarrow M \propto q^{-2} [\mathbf{a_3} + \mathbf{a_4^2 a_3} + q(a_V - a_3) + 2a_6\sqrt{a_3}\sqrt{qa_V + (1-q)a_3}]$$

where $a_4 = \frac{z_{1-\beta_I}}{z_{1-\beta_V}}$. Thus the impact of q on M is also $\mathcal{O}(q^{-2})$. Then the impact of q on $\lceil \frac{N_1}{M} \rceil$ is $\mathcal{O}(1)$. Finally, we have

$$N \propto M \times p^{-1}$$

Compared with the initial **NASA** [CY20], the differential's impact on the total data complexity N is reduced from $\mathcal{O}(p^{-2}q^{-2})$ to $\mathcal{O}(p^{-1}q^{-2})$.

A little trick for reducing the data complexity. If there are m high PNBs (eg. $\gamma \approx 1$) in the differential $\Delta P \rightarrow \Delta S_1$, we can reduce the required number of valid homogeneous sets when $2^m \gg M$. Once a valid homogeneous set is found, we can generate another $2^m - M$ samples directly. If $2^m \ge N_1$, we just need to find 1 valid homogeneous set instead of $\lceil \frac{N_1}{M} \rceil$ valid homogeneous sets.

4 Verification about Homogeneous Sets

There are two important factors that will affect our improved **NASA**. The first is the success rate of identifying valid homogeneous sets. The second is the success rate of filtering invalid homogeneous sets. To verify our analysis about the condition (formula (24)) for identifying valid homogeneous sets, two experiments are performed with the help of a 9-round Speck32/64.

A 1-round differential transition $\Delta S_1 = (0x2800, 0x10) \rightarrow \Delta S_2 = (0x40, 0)$ with a probability of $q = 2^{-2}$ is followed by a 7-round student distinguisher ND_7^s that is also provided in [CY20]. A student distinguisher is built on partial ciphertext bits, and the subscript set of selected ciphertext bits is denoted as Γ . Table 2 shows the estimation of $p_{2|d_1}$ of the ND_7^s , which is also provided in [CY20].

Table 2: The estimation of $p_{2|d_1}$ of ND_7^s when $\Gamma = \{30 \sim 23, 14 \sim 7\}, c = 0.55$

d_1	0	1	2	3	4	5	6	$7\sim 8$
$p_{2 d_1}$	0.3576	0.3230	0.3036	0.2940	0.2893	0.2873	0.2866	0.2863

When p_V decreases, the value of M will increase. In these two experiments, we adopt the following settings

$$c = 0.55, \ d = 1, \ p_V = p_{2|d_1=d}, \ p_3 = 0.2863, \ \beta_V = 0.1, \ \beta_I = 2^{-8}$$
 (31)

It means that the Hamming distance between subkey guesses of the target subspace $\mathcal{K}_{\mathcal{R}}$ and the right subkey is d = 1. Besides, we have

$$M = 37941 \approx 2^{15.21}, \quad t_M = 11096 \tag{32}$$

Since only 8 subkey bits $sk_9[7 \sim 0]$ are considered, the lower bound of the number of surviving subkey guesses for valid homogeneous sets is:

$$|\mathcal{K}_{\mathcal{R}}| \times (1 - \beta_V) = 8 \times (1 - 0.1) = 7.2 \approx 8$$

And the upper bound of the number of surviving subkey guesses for invalid homogeneous sets is:

$$|\mathcal{K}| \times \beta_I = 2^8 \times 2^{-8} = 1$$

Let the decision threshold for distinguishing valid homogeneous sets be $t_S = 8$. **Identification of simulated valid homogeneous sets.** We have performed this experiment 100 times with M = 37941. For each experiment, we randomly generate M plaintext pairs $(P_0^i, P_1^i)|P_0^i \oplus P_1^i = \Delta S_1, i \in \{1, \dots, M\}$ to form a simulated valid homogeneous set S, and then run Algorithm 2.

The final results are:

- 1. We have successfully identified the valid homogeneous set in 100 experiments.
- 2. In 5 experiments, the number of surviving subkey guesses is 8 that is the theoretic lower bound.

Identification of simulated invalid homogeneous sets. We have performed this experiment 100 times with M = 37941. For each experiment, we randomly generate M plaintext pairs $(P_0^i, P_1^i)|P_0^i \oplus P_1^i \neq \Delta S_1, i \in \{1, \dots, M\}$ to form a simulated invalid homogeneous set S, and then run Algorithm 2.

The final results are:

- 1. The invalid homogeneous set is successfully identified in 98 experiments.
- 2. The average number of surviving subkey guesses in 100 experiments is 0.95 that is smaller than the theoretic upper bound.
- 3. In 72 experiments, the number of surviving subkey guesses is 0. In 9 experiments, the number of surviving subkey guesses is 1.

Analysis about two experiments. The reason why we perform experiments with simulated homogeneous sets is that the basic **NASA** requires that all the plaintext pairs are randomly sampled. Besides, the condition for distinguishing between valid homogeneous sets and invalid ones is also based on this assumption. The two experiments above can prove our analysis about homogeneous sets. And the derived condition is also applicable.

When the concrete implementation of homogeneous sets decreases the sampling randomness, it will result in a negative influence on the key recovery. But based on our practical experiments (Section 5) of attacking 11-round Speck32/64, we know the negative influence doesn't break the correctness of our improved **NASA**.

5 Key Recovery Attacks on Round Reduced Speck32/64

To prove the superiority of our improved **NASA**, we perform key recovery attacks on Speck32/64 reduced to 11, 12, 13 rounds. In these three attacks, we adopt the same two 1-round differential transitions

$$\Delta P = (0x211, 0xa04) \xrightarrow{p} \Delta S_1 = (0x2800, 0x10) \xrightarrow{q} \Delta S_2 = (0x40, 0)$$
(33)

where $p = 2^{-4}$ and $q = 2^{-2}$.

Let $X = 2^{24}$ and run Algorithm 3 for each plaintext bit, we have estimated the neutrality of each plaintext bit for Speck32/64. Table 3 shows the estimation of each plaintext bit's neutrality.

Index	0	1	2	3	4	5	6	7
γ	0.998	0.996	0	0.992	0.984	0.969	0.937	0.875
Index	8	9	10	11	12	13	14	15
γ	0.75	0	0.5	1	0.5	0	1	1
Index	16	17	18	19	20	21	22	23
γ	0	0.5	0	0.5	1	1	1	0.998
Index	24	25	26	27	28	29	30	31
γ	0.996	0	0.992	0.984	0.969	0.937	0.875	0.75

Table 3: Neutrality γ of each plaintext bit for $(0x211, 0xa04) \rightarrow (0x2800, 0x10)$

Based on $\Delta S_2 = (0x40, 0)$, we have trained five teacher distinguishers ND_4^t , ND_5^t , ND_6^t , ND_7^t , ND_8^t using the same training pipeline presented in [Goh19]. A teacher distinguisher is built on the complete ciphertext pair instead of partial bits. Table 4 shows the estimation of $p_{2|d_1}$ of these five teacher distinguishers.

Table 4: The estimation of $p_{2|d_1}$ of five teacher distinguishers against round reduced Speck32/64. For $ND_4^t, ND_5^t, ND_6^t, ND_7^t, c = 0.55$. For $ND_8^t, c = 0.5$.

01.101	<u></u> 4,-	$- \nu_5, \dots$	6, 1, 1, 2, 0	- 0.00.	101 11 28	, e - 0.0.	
	d_1	0	1	2	3	4	5
	$p_{2 d_1}$	0.995	0.5065	0.2815	0.1686	0.1088	0.0735
ND_4^t	d_1	6	7	8	9	10	11
ND_4	$p_{2 d_1}$	0.0521	0.039	0.0301	0.0239	0.0198	0.0169
	d_1	12	13	14	15	16	
	$p_{2 d_1}$	0.0146	0.0129	0.0117	0.0107	0.01	
	d_1	0	1	2	3	4	5
	$p_{2 d_1}$	0.8889	0.5151	0.3213	0.2168	0.1556	0.1189
ND_5^t	d_1	6	7	8	9	10	11
ND_5	$p_{2 d_1}$	0.0956	0.08	0.0694	0.0617	0.056	0.0516
	d_1	12	13	14	15	16	
	$p_{2 d_1}$	0.0483	0.0456	0.0436	0.0419	0.0407	
	d_1	0	1	2	3	4	5
	$p_{2 d_1}$	0.6785	0.4429	0.3135	0.2384	0.1947	0.1684
ND_6^t	d_1	6	7	8	9	10	11
$11D_6$	$p_{2 d_1}$	0.1518	0.1408	0.1334	0.1283	0.1247	0.1219
	d_1	12	13	14	15	16	
	$p_{2 d_1}$	0.1201	0.1183	0.117	0.1171	0.1188	
	d_1	0	1	2	3	4	5
	$p_{2 d_1}$	0.4183	0.3369	0.2884	0.2607	0.2442	0.234
ND_7^t	d_1	6	7	8	9	10	11
ND_7	$p_{2 d_1}$	0.2276	0.2236	0.2211	0.2193	0.2183	0.2175
	d_1	12	13	14	15	16	
	$p_{2 d_1}$	0.2172	0.2167	0.2159	0.2161	0.209	
	d_1	0	1	2	3	4	5
	$p_{2 d_1}$	0.5184	0.5056	0.4993	0.4957	0.4939	0.4927
ND_8^t	d_1	6	7	8	9	10	11
$ D_8$	$p_{2 d_1}$	0.4925	0.4918	0.4917	0.4914	0.4913	0.4913
	d_1	12	13	14	15	16	
	$p_{2 d_1}$	0.4911	0.4913	0.4914	0.491	0.4914	

According to the two-stage training algorithm proposed in [CY20], we have also trained three student distinguishers ND_5^s , ND_6^s , ND_7^s . It's worth noticing that the subscript set for training student distinguishers is $\Gamma = \{30 \sim 23, 14 \sim 7\}$. Let c = 0.55, Table 5 summarizes the estimation of $p_{2|d_1}$ of these three student distinguishers.

ND_5^s	d_1	0	1	2	3	4	5	$6 \sim 8$
<i>ND</i> ₅	$p_{2 d_1}$	0.7192	0.5498	0.4342	0.3566	0.3048	0.2708	$\leqslant 0.2486$
ND_6^s	d_1	0	1	2	3	4	5	$6 \sim 8$
ND_6	$p_{2 d_1}$	0.5132	0.4057	0.3402	0.3025	0.2817	0.2706	$\leqslant 0.265$
ND_7^s	d_1	0	1	2	3	4	5	$6 \sim 8$
ND_7°	$p_{2 d_1}$	0.3576	0.3230	0.3036	0.2940	0.2893	0.2873	$\leqslant 0.2866$

Table 5: The estimation of $p_{2|d_1}$ of ND^s when $\Gamma = \{30 \sim 23, 14 \sim 7\}, c = 0.55$

According to the definition of p_1 , we know $p_1 = p_{2|d_1=0}$. We have also estimated p_3 for each neural distinguisher. Table 6 summarizes the estimation of p_3 of these eight neural distinguishers.

Table 6: The estimation of p_3 of eight neural distinguishers. For ND_8^t , c = 0.5. For other 7 neural distinguishers, c = 0.55.

ND	ND_4^t	ND_5^t	ND_6^t	ND_7^t	ND_8^t	ND_5^s	ND_6^s	ND_7^s
p_3	0.0069	0.0384	0.1161	0.2162	0.4914	0.1291	0.2603	0.2863

To attack round-reduced Speck32/64, the following 8 neural aided statistical distinguishers are built as shown in Table 7.

Table 7: Eight neural aided statistical distinguishers for attacking Speck32/64

SD	$\Delta S_1 \to \Delta S_2$	q	ND	c	p_1	d	p_2	p_3
SD_8^t	$(0x2800, 0x10) \rightarrow (0x40, 0)$	2^{-2}	ND_8^t	0.5	0.5184	1	0.4993	0.4914
SD_7^s	$(0x2800, 0x10) \rightarrow (0x40, 0)$	2^{-2}	ND_7^s	0.55	0.3576	1	0.3036	0.2863
SD_7^t	$(0x2800, 0x10) \rightarrow (0x40, 0)$	2^{-2}	ND_7^t	0.55	0.4183	1	0.2884	0.2162
SD_6^s	$(0x2800, 0x10) \rightarrow (0x40, 0)$	2^{-2}	ND_6^s	0.55	0.5132	1	0.3402	0.2603
SD_6^t	$(0x2800, 0x10) \rightarrow (0x40, 0)$	2^{-2}	ND_6^t	0.55	0.6785	1	0.3135	0.1161
SD_5^s	$(0x2800, 0x10) \rightarrow (0x40, 0)$	2^{-2}	ND_5^s	0.55	0.7192	0	0.5498	0.1291
SD_5^t	$(0x2800, 0x10) \rightarrow (0x40, 0)$	2^{-2}	ND_5^t	0.55	0.8889	0	0.5151	0.0384
SD_4^t	$(0x2800, 0x10) \rightarrow (0x40, 0)$	2^{-2}	ND_4^t	0.55	0.995	0	0.5065	0.0069

5.1 Key Recovery Attack on 11-round Speck32/64

Attack setting. To recover the last 4 subkeys, the whole attack is divided into seven stages. Table 8 summarizes the attack settings.

Theoretical complexities. Based on Table 8, we have $N_1 = 2^{14.94}$. To gather N_1 samples that pass the first differential $\Delta P \rightarrow \Delta S_1$, the neural aided statistical distinguisher SD_7^s is adopted. According to the setting presented in Section 4, we have $M = 2^{15.21}$.

Since $M > N_1$, we only need to find a valid homogeneous set by selecting 16 high **PNBs**. Let the subscript set of neutral bits be

$$\mathcal{B} = \{11, 14, 15, 20, 21, 22, 0, 1, 3, 23, 24, 26, 4, 27, 5, 28\}$$
(34)

Then the probability (formula 29) that a homogeneous set is a valid homogeneous set is

$$p\prod_{j\in\mathcal{B}}\gamma_j = 2^{-4} \times \prod_{j\in\mathcal{B}}\gamma_j \approx 2^{-4} \times 0.884 \approx 2^{-4.18}$$

stage	SD	β_r	β_w	N	key space	related keys	SKS
1	SD_7^s	0.005	2^{-8}	$2^{14.94}$	2^{8}	$sk_{11}[7 \sim 0]$	2^4 (EUB)
2	SD_7^t	0.005	2^{-16}	$2^{12.94}$	2^{4+8}	sk_{11}	2^5 (EUB)
3	SD_6^s	0.001	2^{-13}	$2^{12.2}$	2^{5+8}	$sk_{11}, sk_{10}[7 \sim 0]$	2^4 (EUB)
4	SD_6^t	0.001	2^{-16}	$2^{9.7}$	2^{4+8}	sk_{11}, sk_{10}	$2^5(EUB)$
5	SD_5^s	0.001	2^{-13}	$2^{11.73}$	2^{5+8}	$sk_{11}, sk_{10}, sk_9[7 \sim 0]$	2(EUB)
6	SD_5^t	0.001	2^{-16}	$2^{8.78}$	2^{1+8}	sk_{11}, sk_{10}, sk_9	2(EUB)
7	SD_4^t	0.001	2^{-17}	$2^{6.98}$	2^{1+16}	$sk_{11}, sk_{10}, sk_9, sk_8$	2(EUB)

Table 8: Settings of the key recovery attack on 11-round Speck32/64. SKS: surviving key space. EUB: expected upper bound.

Thus the theoretical data complexity is

$$N = 2^{4.18} \times M = 2^{4.18 + 15.21 + 1} = 2^{20.39} \tag{35}$$

As for the computation complexity, it contains two parts. The first is the complexity of finding a valid homogeneous set, which is about $2^{20.39} \times 2^8 \times \frac{1}{11} \approx 2^{24.93}$. The second is the complexity of recovering the right key. It's worth noticing that stage 1 has been finished when we try to find the valid homogeneous set. Thus the complexity of the key recovery is about $2^{24.45}$. Then the total computation complexity is $2^{24.93} + 2^{24.45} \approx 2^{25.71}$.

Remark 2. In our improved **NASA**, we also need to perform the verification of neural distinguishers one time after each ciphertext pair is decrypted. Thus we can also measure the complexity as advised in [CY20]. The computation complexity is in terms of full decryption of the attacked cipher. And the time consumption of neural distinguishers is put aside.

Practical experiments. Before performing the key recovery attacks, we first conduct the same two experiments as introduced in Section 4. Now, the homogeneous set is generated using the 16 **PNBs** as shown in formula (34). After performing the two experiments 100 times respectively, we find

- 1. To generate 100 valid homogeneous sets, we have generated 1821 homogeneous sets. Thus the probability that a homogeneous set is a valid homogeneous set is about $2^{-4.18}$, which is consistent with the estimated value above.
- 2. The valid homogeneous set is successfully identified in 100 experiments.
- 3. The invalid homogeneous set is successfully identified in 94 experiments.

To verify the theoretical analysis of the key recovery attack on 11-round Speck32/64, we have performed practical experiments according to the attack setting above. The target is to recover (sk_{10}, sk_{11}) , which contains the first 4 stages. In four stages, the number of samples and the decision threshold are (N, t) = (31341, 9322), (7853, 1995), (4707, 1426), (830, 181) respectively. For each experiment, we first find a valid homogeneous set using Algorithm 1. After performing this experiment 100 times, we find

- 1. In 48 experiments, there are no surviving subkey guess pairs (kg_{10}, kg_{11}) .
- 2. In the remaining 52 experiments, the right subkeys (sk_{10}, sk_{11}) survives.
- 3. If we consider all the 100 experiments, the average numbers of surviving subkey guesses are 6.38 (stage 1), 24.31 (stage 2), 13.93 (stage 3), 9.8 (stage 4). If we focus on the 52 experiments, the average numbers of surviving subkey guesses are 11.01 (stage 1), 46.03 (stage 2), 26.46 (stage 3), 18.84 (stage 4).

As we have presented in Section 4, the sampling randomness is a very important point. When we generate homogeneous sets with **PNB**s, the sampling randomness is likely to be decreased when the number of encryption rounds covered by the first differential transition is very small. In our attack, $\Delta P \rightarrow \Delta S_1$ only covers 1 round. Thus, for a valid homogeneous set, resulting N intermediate state pairs $(S_{1,0}^i, S_{1,1}^i), i \in \{1, \dots, N\}$ will be very close to each other in the high-dimensional space.

This will cause a chain reaction. First, corresponding ciphertext pairs may also be close to each other in the input space of neural distinguishers. When we decrypt these ciphertext pairs using several subkey guesses, partially decrypted ciphertext pairs may also possess the similarity. The resulting negative influence is that these subkey guesses will simultaneously survive the attack or be filtered in a high probability.

As we find in the 100 experiments above, there are no surviving subkey guess pairs in some experiments. In the remaining ones, the number of surviving subkey guess pair is a little higher than the expected upper bound. These two phenomenons both occur due to the same cause. Although this negative influence exists, it doesn't break the correctness of our improved **NASA**. This is based on following clues

- 1. The estimation of data complexity for recovering the right subkey is accurate.
- 2. The number of surviving keys basically meets expectations when all the 100 experiments are considered.

The above analysis can be proved by performing the key recovery attack with simulated valid homogeneous sets. This is completely equivalent to a key recovery attack on 10-round Speck32/64 based on the original **NASA**. Chen et al. has performed this attack in [CY20].

To ensure the success rate is 1, we can also make a correction to the theoretical complexities of the attack on 11-round Speck32/64 based on our practical experiments. Then the data complexity is about $2^{20.39} \times 2 = 2^{21.39}$, and the computation complexity is about $2^{25.71} \times 2 = 2^{26.71}$.

We have performed more experiments about the negative influence presented above. Generally speaking, the negative influence will be alleviated (even tackled) when the first differential transition or the statistical distinguisher covers more rounds. Thus when we estimate theoretical complexities of attacks based on our improved **NASA**, it's acceptable to neglect the negative influence. Chen et al. took about 15 days for performing the above experiment 30 times [CY20]. If we adopt the same hardware, although the time consumption of neural distinguishers is high, we can still perform the attack 100 times in one day.

5.2 Key Recovery Attack on 12-round Speck32/64

Attack setting. The whole attack is divided into six stages. Table 9 summarizes the attack settings.

stage	SD	β_r	β_w	N	key space	related keys	SKS
1	SD_8^t	0.005	2^{-16}	$2^{18.93}$	2^{16}	sk_{12}	2^5 (EUB)
2	SD_7^s	0.005	2^{-13}	$2^{15.44}$	2^{5+8}	$sk_{12}, sk_{11}[7 \sim 0]$	2^4 (EUB)
3	SD_7^t	0.005	2^{-16}	$2^{12.94}$	2^{4+8}	sk_{12}, sk_{11}	2^5 (EUB)
4	SD_6^s	0.001	2^{-13}	$2^{12.2}$	2^{5+8}	$sk_{12}, sk_{11}, sk_{10}[7 \sim 0]$	2^4 (EUB)
5	SD_6^t	0.001	2^{-16}	$2^{9.7}$	2^{4+8}	$sk_{12}, sk_{11}, sk_{10}$	2^5 (EUB)
6	SD_5^t	0.001	2^{-21}	$2^{9.03}$	2^{5+16}	$sk_{12}, sk_{11}, sk_{10}, sk_9$	2(EUB)

Table 9: Settings of the key recovery attack on 12-round Speck32/64.

Theoretical complexities. Based on Table 9, we have $N_1 = 2^{18.93}$. To gather N_1 samples that pass the first differential $\Delta P \rightarrow \Delta S_1$, the neural aided statistical distinguisher SD_8^t is adopted.

The following setting is adopted for finding valid homogeneous sets

 $c = 0.5, \ d = 1, \ p_V = p_{2|d_1=d} = 0.5056, \ p_3 = 0.4914, \ \beta_V = 0.1, \ \beta_I = 2^{-16}$

According to formula (27), we can know $M = 589314 \approx 2^{19.17}$.

Since $M > N_1$, we only need to find a valid homogeneous set by selecting 20 high **PNBs**. Let the subscript set of neutral bits be

 $\mathcal{B} = \{11, 14, 15, 20, 21, 22, 0, 1, 3, 23, 24, 26, 4, 27, 5, 28, 6, 29, 7, 30\}$

Then the probability (formula (29)) that a homogeneous set is a valid homogeneous set is

$$p\prod_{j\in\mathcal{B}}\gamma_j = 2^{-4} \times \prod_{j\in\mathcal{B}}\gamma_j \approx 2^{-4} \times 0.594 \approx 2^{-4.75}$$
(36)

Thus the theoretical data complexity is

$$N = 2^{4.75} \times M \times 2 = 2^{4.75 + 19.17 + 1} = 2^{24.92}$$
(37)

The complexity of finding a valid homogeneous set is about $2^{24.92} \times 2^{16} \times \frac{1}{12} \approx 2^{37.34}$. The complexity of the key recovery is about $2^{32.39}$. Thus the total computation complexity is $2^{37.34} + 2^{32.39} \approx 2^{37.39}$.

5.3 Key Recovery Attack on 13-round Speck32/64

Attack setting. The whole attack is divided into three stages. Table 10 summarizes the attack settings.

stage	SD	β_r	β_w	N	key space	related keys	SKS
1	SD_8^t	0.005	2^{-32}	$2^{19.7}$	2^{32}	sk_{12}, sk_{11}	2^6 (EUB)
2	SD_7^t	0.005	2^{-22}	$2^{13.28}$	2^{6+16}	$sk_{12}, sk_{11}, sk_{10}$	2^5 (EUB)
3	SD_6^t	0.001	2^{-21}	$2^{9.97}$	2^{5+16}	$sk_{12}, sk_{11}, sk_{10}, sk_9$	2^5 (EUB)

Table 10: Settings of the key recovery attack on 13-round Speck32/64.

Theoretical complexities. Based on Table 10, we have $N_1 = 2^{19.7}$. To gather N_1 samples that pass the first differential $\Delta P \rightarrow \Delta S_1$, the neural aided statistical distinguisher SD_s^t is adopted.

The following setting is adopted for finding valid homogeneous sets

 $c = 0.5, \ d = 1, \ p_V = p_{2|d_1=d} = 0.5056, \ p_3 = 0.4914, \ \beta_V = 0.1, \ \beta_I = 2^{-32}$

According to formula (27), we can know $M = 1119074 \approx 2^{20.09}$.

Since $M > N_1$, we only need to find a valid homogeneous set by selecting 21 high **PNBs**. Let the subscript set of neutral bits be

 $\mathcal{B} = \{11, 14, 15, 20, 21, 22, 0, 1, 3, 23, 24, 26, 4, 27, 5, 28, 6, 29, 7, 30, 8\}$

Then the probability (formula (29)) that a homogeneous set is a valid homogeneous set is

$$p\prod_{j\in\mathcal{B}}\gamma_j = 2^{-4} \times \prod_{j\in\mathcal{B}}\gamma_j \approx 2^{-4} \times 0.446 \approx 2^{-5.17}$$
(38)

Thus the theoretical data complexity is

$$N = 2^{5.17} \times M \times 2 = 2^{5.17 + 19.7 + 1} = 2^{25.87}$$
(39)

The complexity of finding a valid homogeneous set is about $2^{25.87} \times 2^{32} \times \frac{2}{13} \approx 2^{55.17}$. The complexity of the key recovery is about $2^{32.65}$. Thus the total computation complexity is $2^{55.17} + 2^{32.65} \approx 2^{55.17}$.

6 Key Recovery Attacks on Round Reduced Speck48/X

To prove the superiority of our improved **NASA**, we have performed key recovery attacks on 12-round Speck48/72 and Speck49/96. In these two attacks, we adopt the same 1-round differential transition and 4-round differential transition

$$\Delta P = (0x400052, 0x504200) \xrightarrow{P} \Delta S_1 = (0x820200, 0x1202)$$

$$\Delta S_1 = (0x820200, 0x1202) \xrightarrow{q} \Delta S_2 = (0x808000, 0x808004)$$
(40)

where $p = 2^{-5}$ and $q = 2^{-7}$.

Let $X = 2^{24}$ and run Algorithm 3 for each plaintext bit, we have estimated the neutrality of each plaintext bit for Speck48/X. Table 11 shows the estimation of each plaintext bit's neutrality.

Table 11: Neutrality γ of each plaintext bit for $(0x400052, 0x504200) \rightarrow (0x820200, 0x1202)$

Index	0	1	2	3	4	5	6	7	8	9
γ	0.999	0.993	0.993	0.991	0.969	0.932	0.872	0.76	0.51	1
Index	10	11	12	13	14	15	16	17	18	19
γ	0.981	0.969	0.938	0.865	0	0.75	0.504	0	1	1
Index	20	21	22	23	24	25	26	27	28	29
γ	0	1	0	1	0.483	1	1	1	0	1
Index	30	31	32	33	34	35	36	37	38	39
γ	0	1	0.998	0.995	0.994	0.985	0.971	0.936	0.865	0.758
Index	40	41	42	43	44	45	46	47		
γ	0.503	0	0.985	0.972	0.947	0.881	0	0.74		

Based on $\Delta S_2 = (0x808000, 0x808004)$, we have trained three teacher distinguishers ND_3^t, ND_4^t, ND_5^t using the same training pipeline presented in [Goh19]. Let $\Gamma = \{47 \sim 32, 23 \sim 8\}$, we have trained two student distinguishers ND_5^s, ND_4^s . Let $c_3 = 0.55$, Table 12 shows the estimation of $p_{2|d_1}$ of the five neural distinguishers.

Table 12. The estimation of $p_{2 d_1}$				of live neural distinguishers against Speck46/ Λ					
ND_3^t	d_1	0	1	2	3	4	5	$6 \sim 24$	
ND_3	$p_{2 d_1}$	0.9871	0.5885	0.3508	0.2158	0.1397	0.095	≤ 0.0678	
ND_4^t	d_1	0	1	2	3	4	5	$6 \sim 24$	
$ D_4$	$p_{2 d_1}$	0.7494	0.5531	0.4189	0.329	0.2688	0.2299	≤ 0.2035	
ND_4^s	d_1	0	1	2	3	4	5	$6 \sim 16$	
$ D_4$	$p_{2 d_1}$	0.6555	0.5057	0.4152	0.3588	0.323	0.3	≤ 0.2849	
ND_5^t	d_1	0	1	2	3	4	5	$6 \sim 24$	
$ D_5$	$p_{2 d_1}$	0.3304	0.2906	0.2629	0.2448	0.2312	0.2226	≤ 0.2162	
ND_5^s	d_1	0	1	2	3	4	5	$6 \sim 16$	
1, 1, 1, 2, 5	$p_{2 d_1}$	0.2942	0.2696	0.2545	0.2454	0.2407	0.2369	≤ 0.2354	

Table 12: The estimation of $p_{2|d_1}$ of five neural distinguishers against Speck48/X

According to the definition of p_3 , we have also estimated p_3 for each neural distinguisher. Table 13 summarizes the estimation of p_3 of these five neural distinguishers.

Based on these five neural distinguishers above, the following 5 neural aided statistical distinguishers are built as shown in Table 14.

Table 13: The estimation of p_3 of five neural distinguishers, c = 0.55.

ND	ND_3^t	ND_4^s	ND_4^t	ND_5^s	ND_5^t
p_3	0.0102	0.2352	0.1349	0.2304	0.1999

Table 14: Five neural aided statistical distinguishers for attacking Speck48/X. $\Delta S_1 \rightarrow \Delta S_2 = 0x820200/0x1202 \rightarrow 0x808000/0x808004$.

SD	q	ND	c	p_1	d	p_2	p_3
SD_5^s	2^{-12}	ND_5^s	0.55	0.2942	1	0.2545	0.2304
SD_5^t	2^{-12}	ND_5^t	0.55	0.3304	1	0.2629	0.1999
SD_4^s	2^{-12}	ND_4^s	0.55	0.6555	1	0.4152	0.2352
SD_4^t	2^{-12}	ND_4^t	0.55	0.7494	0	0.5531	0.1349
SD_3^t	2^{-12}	ND_3^t	0.55	0.9871	0	0.5885	0.0102

6.1 Key Recovery Attack on 12-round Speck48/72

Attack setting. To attack 12-round Speck48/72, we need to recover the last 3 subkeys. Table 15 summarizes the attack settings.

Table 15: Settings of the key recovery attack on 12-round Speck48/72 with $p_0 = 2^{-12}$.

 abie 10. Secondo el die nej recevery actaon en 12 reana specific/12 with p0 =								
stage	SD	β_r	β_w	N	key space	related keys	SKS	
1	SD_5^s	0.005	2^{-16}	$2^{26.32}$	2^{16}	$sk_{12}[15 \sim 0]$	2^4 (EUB)	
2	SD_5^t	0.001	2^{-24}	$2^{25.27}$	2^{4+8}	sk_{12}	2^5 (EUB)	
3	SD_4^s	0.001	2^{-21}	$2^{21.64}$	2^{5+16}	$sk_{12}, sk_{11}[15 \sim 0]$	2^5 (EUB)	
4	SD_4^t	0.001	2^{-24}	$2^{21.74}$	2^{5+8}	sk_{12}, sk_{11}	2(EUB)	
5	SD_3^t	0.001	2^{-25}	$2^{16.36}$	2^{1+24}	$sk_{12}, sk_{11}, sk_{10}$	2(EUB)	

Theoretical complexities. Based on Table 15, we have $N_1 = 2^{26.32}$. To gather N_1 samples that pass the first differential $\Delta P \rightarrow \Delta S_1$, the neural aided statistical distinguisher SD_5^s is adopted.

The following setting is adopted for finding valid homogeneous sets

$$c = 0.55, \ d = 1, \ p_V = p_{2|d_1=d} = 0.2696, \ p_3 = 0.2304, \ \beta_V = 0.1, \ \beta_I = 2^{-16}$$

According to formula (27), we can know $M = 56194311 \approx 2^{25.74}$.

Since $M > 2^{25}$, we need to select 26 high **PNB**s for finding a valid homogeneous set. Since $M < N_1 < 2 \times M$, we need to gather 2 valid homogeneous sets. However, by exploiting a plaintext bit which has $\gamma = 1$, we can generate N_1 samples with 1 valid homogeneous set. Let the subscript set of neutral bits be

$$\mathcal{B} = \{0 \sim 4, 10 \sim 12, 18, 19, 21, 23, 25 \sim 27, 29, 31 \sim 37, 42 \sim 44\}$$

Then the probability (formula (29)) that a homogeneous set is a valid homogeneous set is

$$p\prod_{j\in\mathcal{B}}\gamma_j = 2^{-5} \times \prod_{j\in\mathcal{B}}\gamma_j \approx 2^{-5} \times 0.65 \approx 2^{-5.62}$$

$$\tag{41}$$

It's worth noticing that $\gamma_9 = 1$. After a valid homogeneous set is found, we can generate the left $N_1 - M$ samples by flipping the ninth plaintext bit of M plaintext pairs. Thus the total data complexity is

$$N = 2^{5.62} \times M \times 2 + (N_1 - M) \times 2 \approx 2^{32.37} \tag{42}$$

The complexity of finding a valid homogeneous set is about $2^{5.62} \times M \times 2 \times 2^{16} \times \frac{1}{12} \approx 2^{44.78}$. The complexity of the key recovery is about $2^{40.58}$. Thus the total computation complexity is $2^{44.78} + 2^{40.58} \approx 2^{44.86}$.

6.2 Key Recovery Attack on 12-round Speck48/96

Attack setting. To attack 12-round Speck48/96, we need to recover the last 4 subkeys. The attack setting for 12-round Speck48/72 can be adopted for recovering the last 3 subkeys of Speck48/96. We can recover sk_9 by adopting a teacher distinguisher ND_2^t . And the extra computation complexity is negligible.

Theoretical complexity. Based on the attack setting, we know the data complexity is $N \approx 2^{32.37}$. The computation complexity is about $2^{44.86}$.

7 Analysis of the Neural Distinguisher's Training

During the training of neural distinguishers, the optimization goal is distinguishing accuracy. We wonder whether this goal is useful for performing a better **NASA**.

To answer this question, we can set the posterior probability threshold to c = 0.5. Denote the distinguishing accuracy of the neural distinguisher as *acc*, then the relation between *acc* and p_1, p_3 is

$$acc = 0.5 \times p_1 + 0.5 \times (1 - p_3)$$

The target of a neural distinguisher's training is increasing *acc*. This is equivalent to increasing p_1 or decreasing p_3 . The impacts of p_1, p_3 on the data complexity are $\mathcal{O}((p_1 - p_2)^{-2})$ and $\mathcal{O}(p_3)$ respectively, thus the goal of optimizing the distinguishing accuracy is useful for **NASA**. When we change the value of *c*, the difference only has a slight influence on the data complexity. Conclusion above still holds.

8 Conclusions

In this paper, we have proposed an improved neural aided statistical attack for cryptanalysis. By dividing the prepended differential transition into two parts, the impact of the probability p of the first part on the data complexity can be reduced to $\mathcal{O}(p^{-1})$ with the help of the newly proposed homogeneous set. Applications to round reduced Speck32/64, Speck48/72, Speck48/96 have proved the superiority of the improved neural aided statistical attack. Actually, our work in this paper is equivalent to filtering wrong pairs in differential cryptanalysis.

Next, our research will focus on the following issues. The first is exploring the properties of the neural distinguisher. If we know how to build neural distinguishers against more rounds, the statistical attack model can be greatly improved. The second is understanding the knowledge learned by the neural distinguisher. It can help us get rid of the dependence on neural distinguishers and improve the theoretical framework. The third is developing a more efficient and generic key search strategy. Applying techniques of the artificial intelligence community to cryptanalysis is an exciting research topic. We believe more aspects of cryptography will benefit from the development of this promising direction.

Acknowledgement

This work is supported by the National Key Research and Development Program of China (2018YFB0803405, 2017YFA0303903).

References

[AFK⁺08] Jean-Philippe Aumasson, Simon Fischer, Shahram Khazaei, Willi Meier, and Christian Rechberger. New features of latin dances: analysis of salsa, chacha, and rumba. In *International Workshop on Fast Software Encryption*, pages 470–488. Springer, 2008.

- [ALLW14] Farzaneh Abed, Eik List, Stefan Lucks, and Jakob Wenzel. Differential cryptanalysis of round-reduced simon and speck. In *International Workshop on Fast* Software Encryption, pages 525–545. Springer, 2014.
- [BLT20] Christof Beierle, Gregor Leander, and Yosuke Todo. Improved differential-linear attacks with applications to arx ciphers. In Annual International Cryptology Conference, pages 329–358. Springer, 2020.
- [BRV14] Alex Biryukov, Arnab Roy, and Vesselin Velichkov. Differential analysis of block ciphers simon and speck. In *International Workshop on Fast Software Encryption*, pages 546–570. Springer, 2014.
- [BS91] Eli Biham and Adi Shamir. Differential cryptanalysis of des-like cryptosystems. Journal of CRYPTOLOGY, 4(1):3–72, 1991.
- [BSS⁺15] Ray Beaulieu, Douglas Shors, Jason Smith, Stefan Treatmanclark, Bryan Weeks, and Louis Wingers. The simon and speck lightweight block ciphers. *design automation conference*, page 175, 2015.
- [CY20] Yi Chen and Hongbo Yu. Neural aided statistical attack for cryptanalysis. Cryptology ePrint Archive, Report 2020/1620, 2020. https://eprint.iacr. org/2020/1620.
- [Din14] Itai Dinur. Improved differential cryptanalysis of round-reduced speck. *international conference on selected areas in cryptography*, pages 147–164, 2014.
- [ER04] Biham Eli and Chen Rafi. Near-collisions of sha-0. Annual International Cryptology Conference, pages 290–305, 2004.
- [Fel68] William Feller. An introduction to probability theory and its applications. vol.ii. *Population*, 23(2):375, 1968.
- [GHPS74] Richard Gisselquist, Paul G Hoel, Sidney C Port, and Charles J Stone. Introduction to probability theory. American Mathematical Monthly, 81(9):1041, 1974.
- [Goh19] Aron Gohr. Improving attacks on round-reduced speck32/64 using deep learning. international cryptology conference, pages 150–179, 2019.
- [Gre17] Sam Greydanus. Learning the enigma with recurrent neural networks. *arXiv:* Neural and Evolutionary Computing, 2017.
- [Ron91] L Rivest Ronald. Cryptography and machine learning. International Conference on the Theory and Application of Cryptology, pages 427–439, 1991.

A Description of Speck and Key Schedule Inversion

A short description of Speck is provided in this appendix. More details can be found in [BSS⁺15].

A.1 The Key Schedule and Round Function

Speck is a family of block ciphers containing 10 variants. The variants are identified with a 2n/mn label, and defined with rotation constants α and β and a number of rounds T. The block size is 2n bits and the internal word size is n bits. The key size is mn bits.

The key schedule of Speck family expands the initial m-word master key $(\ell_{m-2}, \dots, \ell_0, k_0)$ into h round key words k_0, k_1, \dots, k_{h-1} according to the algorithm 4. Figure 3 shows the round function of Speck32/64.

Algorithm 4 Key Schedule of Speck

1: for i = 0 to h - 2 do 2: $\ell_{i+m-1} \leftarrow (sk_i \boxplus (\ell_i \gg \alpha)) \oplus i;$ 3: $sk_{i+1} \leftarrow (sk_i \ll \beta) \oplus \ell_{i+m-1};$ 4: end for

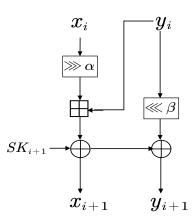


Figure 3: The round function of Speck. For Speck32/64, $\alpha = 7, \beta = 2$. For Speck48/X, $\alpha = 8, \beta = 3$.

A.2 Key Schedule Inversion

The master key of *h*-round Speckmn/2n can be directly recovered once the last *m* subkeys are recovered. This is based on the key schedule inversion algorithm [Din14].

Given a sequence of m round key words sk_{j-m} , sk_{j-m+1} , sk_{j-m+2} , sk_{j-m+3} for any $j \in \{m, \dots, h\}$, we can efficiently invert the key schedule and calculate the master key.

First, we can determine sk_{j-m-1} using the following key schedule equalities

$$\ell_{j+m-3} = sk_{j-1} \oplus (sk_{j-2} \lll \beta) \tag{43}$$

$$\ell_{j-2} = ((\ell_{j+m-3} \oplus (j-2)) \boxminus sk_{j-2}) \lll \alpha$$
(44)

$$sk_{j-m-1} = (sk_{j-m} \oplus \ell_{j-2}) \gg \beta$$

$$\tag{45}$$

Next, given $sk_{j-m-1}, \dots, sk_{j-2}$, we iteratively continue the inversion of the key schedule and derive the master key.